OFFICE OF THE COUNTY ADMINISTRATOR 600 West Fourth Street Davenport, Iowa 52801-1003

Office: (563) 326-8702 Fax: (563) 328-3285 www.scottcountyiowa.com



November 13, 2018

- TO: Mahesh Sharma, County Administrator
- FROM: Chris Berge, ERP/ECM Budget Analyst
- SUBJECT: FY19 Budgeting for Outcomes Quarterly Report

Attached for the Board's review is a summary of the highlighted items from the 1st Quarter FY19 Budgeting for Outcomes report for all County departments and authorized agencies.

cc: David Farmer

FY19 Budgeting for Outcomes Report for the quarter ended September 30, 2018.

In addition to the attached report submitted for the Board's review the following additional comments about specific outcomes from various programs are highlighted.

1. DEPARTMENT NAME/ ACTIVITY SERVICE: Administration / Financial Management PROGRAM Recommend balanced budget and capital plan annually. Forecast revenues and expenditures and analyze trends. Prepare reports and monitor and recommend changes to budget plan. Monitor and audit purchasing card program. Administer grants and prepare reports. Coordinate the annual audit and institute recommendations. Prepare DESCRIPTION: special reports. **BUDGETED**/ PERFORMANCE To maintain minimum fund balance requirements for the County's general fund - according to the Financial Management Policy, and **MEASUREMENT OUTCOME:** within legal budget. 20%/100% / 20%/100% DEPARTMENT Administration will maintain a 15% general fund balance, and each state service area to be 100% expended or below. PERFORMANCE MEASUREMENT ANALYSIS: 37%/100%

2.	2. DEPARTMENT NAME/ ACTIVITY SERVICE:		Administration / Strategic Plan
	PROGRAM Facilitate through collaboration the		e achievement of the Board of Supervisors goals and report the outcomes bi-monthly. Supervise appointed Department Heads.
	DESCRIPTION:		
	BUDGETED/	PERFORMANCE	Strategic Plan goals are on-schedule and reported quarterly.
	PROJECTED	MEASUREMENT OUTCOME:	
	76% / 76%		
	DEPARTMENT	PERFORMANCE	Administration will report on the percentage of Strategic Plan goals on-schedule. Through the first quarter, there are 101 Strategic Plan
	QUARTERLY	MEASUREMENT ANALYSIS:	goals. Of the 101 goals, 81 are on schedule, and 44 out of the projected 101 (44%) are completed.
	44%		

3.	3. DEPARTMENT NAME/ ACTIVITY SERVICE:		Attorney / Criminal Prosecution	
			sponsible for the enforcement of all state laws and county ordinances charged in Scott County. The duties of a prosecutor include advising on of crimes, evaluating evidence, preparing all legal documents filed with the court, and participating in all court proceedings including jury	
	BUDGETED/ PROJECTED 98% / 98%	PERFORMANCE MEASUREMENT OUTCOME:	The Attorney's Office will represent the State in all criminal proceedings.	
	DEPARTMENT QUARTERLY 32%		98% of all criminal cases will be prosecuted by the SCAO. Through the first quarter, new felony cases were already at 32% of estimated projections for the year.	

4.	4. DEPARTMENT NAME/ ACTIVITY SERVICE:		Attorney / Juvenile Division
	PROGRAM The Juvenile Division of the Count		y Attorney's Office represents the State in all Juvenile Court proceedings, works with police departments and Juvenile Court Services in
	DESCRIPTION: resolving cases, and works with the		e Department of Human Services and other agencies in Children in Need of Assistance actions.
	BUDGETED/ PERFORMANCE		The Attorney's Office represents the State in juvenile delinquency proceedings.
	PROJECTED	MEASUREMENT OUTCOME:	
	98% / 98%		
	DEPARTMENT PERFORMANCE		98% of all juvenile delinquency cases will be prosecuted by the SCAO. Through the first quarter, new juvenile cases were already at 41%
	QUARTERLY	MEASUREMENT ANALYSIS:	of estimated projections for the year.
	41%		

5.	. DEPARTMENT NAME/ ACTIVITY SERVICE:		Attorney / Driver's License - Fine Collection	
	PROGRAM DESCRIPTION:	Collection program's purpose is to	Program gives drivers the opportunity to get their driver's licenses back after suspension for non-payment of fines. The Delinquent Fine assist in collecting delinquent amounts due and to facilitate the DL program. The County Attorney's Office is proactive in seeking out source for both the County and the State.	
ļ	BUDGETED/ PROJECTED 10% /10%	PERFORMANCE MEASUREMENT OUTCOME:	The Attorney's Office will work to assist Scott County residents in paying delinquent fines.	
-	DEPARTMENT QUARTERLY 25%	PERFORMANCE MEASUREMENT ANALYSIS:	The Attorney's Office will grow the program approximately 10% each quarter as compared to the previous fiscal years grand total. Through the first quarter, the program is at \$93K collected for the county which is 25% of budget.	

6.	DEPARTMENT NAME/ ACTIVITY SERVICE:		Auditor Administration	
	PROGRAM DESCRIPTION:		e statutory responsibilities of the Auditor's Office, including prior listed programs and not listed duties, such as clerk of the Board of bilities include establishing policy and setting goals for each individual program.	
	BUDGETED/ PROJECTED 12/12	PERFORMANCE MEASUREMENT OUTCOME:	Ensure all statutory and other responsibilities are met.	
	DEPARTMENT QUARTERLY 3	PERFORMANCE MEASUREMENT ANALYSIS:	Through the first quarter, 3 meetings have been conducted with managers to review progress and assess need for new internal policies and procedures. The office is on pace to meet the yearly budgeted number.	

7.	DEPARTMENT NAME/ ACTIVITY SERVICE:		Community Services/ Veteran Services
	PROGRAM To provide outreach and financial		assistance to Scott County veterans and their families, in addition to providing technical assistance in applying for federal veteran benefits.
	DESCRIPTION:		
	BUDGETED/	PERFORMANCE	To provide public awareness/outreach activities in the community. Will reach out to at least 175 veterans/families each quarter. (700
	PROJECTED	MEASUREMENT OUTCOME:	families annually).
	700/700		
	DEPARTMENT	PERFORMANCE	After the first quarter, the veterans services department is almost half way to their annual budget. During this quarter, the long time
	QUARTERLY	MEASUREMENT ANALYSIS:	director retired and a new veterans affairs director started in September.
	300		

8.	DEPARTMENT NAME/ ACTIVITY SERVICE:		Community Services/ Substance Related Disorder Services
	PROGRAM To provide funding for emergency		hospitalizations, commitment evaluations for substance related disorders according to Iowa Code Chapter 125 for Scott County residents
	DESCRIPTION:	and for certain children's institution	IS.
	BUDGETED/		To maintain the Community Services budget in order to serve as many Scott County citizens with substance related disorders as
	PROJECTED	MEASUREMENT OUTCOME:	possible. Review quarterly substance related commitment expenditures verses budgeted amounts.
	\$61,200 / \$61,200		
	DEPARTMENT		The department has only spent 3% of the annual budget in the first quarter. This is due to the substance use filings being much lower
	QUARTERLY	MEASUREMENT ANALYSIS:	than expected. The director commented that numbers in all programs were much lower than expected.
	\$2,075		

9.	9. DEPARTMENT NAME/ ACTIVITY SERVICE:		Conservation / Recreational Services	
	PROGRAM DESCRIPTION:	This program is responsible for pro	oviding facilities and services to the public for a wide variety of recreational opportunities and to generate revenue for the dept.	
	BUDGETED/ PROJECTED 95% / 95%	PERFORMANCE MEASUREMENT OUTCOME:	To continue to provide and evaluate high quality programs	
	DEPARTMENT QUARTERLY 99.9%	PERFORMANCE MEASUREMENT ANALYSIS:	The department strives to achieve a minimum of a 95% satisfaction rating on evaluations from participants attending various department programs and services (i.e Education programs, swim lessons, day camps). During this 1st quarter, they achieved a rating of 99.9%.	

10.			Conservation / Public Safety-Customer Service
			prcement responsibilities and public relations activities of the department's park ranger staff.
	BUDGETED/ PROJECTED 693 / 693	PERFORMANCE MEASUREMENT OUTCOME:	Total Calls for service for all rangers.
	DEPARTMENT QUARTERLY 278		To monitor total calls for enforcement, assistance, or public service as tracked through the County's public safety software. The department has reached 40% of this goal.

11.	1. DEPARTMENT NAME/ ACTIVITY SERVICE:		Conservation / Golf Operations
	PROGRAM DESCRIPTION:	This program includes both mainte	enance and clubhouse operations for Glynns Creek Golf Course.
	BUDGETED/ PROJECTED 56% / 56%	PERFORMANCE MEASUREMENT OUTCOME:	Maintain industry standard profit margins on concessions
	DEPARTMENT QUARTERLY 64%	PERFORMANCE MEASUREMENT ANALYSIS:	This quarter the department has maintained a profit level of 64% which is above their goal of \$56%.

12.	2. DEPARTMENT NAME/ ACTIVITY SERVICE:		Facility & Support Services - Maintenance of Buildings	
	PROGRAM DESCRIPTION:	5	property and assets in a proactive manner. This program supports the organizations green initiatives by effectively maintaining equipment use of energy resources. This program provides prompt service to meet a myriad of needs for our customer departments/offices and	
	BUDGETED/ PROJECTED 95%95%	PERFORMANCE MEASUREMENT OUTCOME:	Maintenance staff will make first contact on 90% of routine non-jail work orders within 5 working days of staff assignment.	
	DEPARTMENT QUARTERLY 95%	PERFORMANCE MEASUREMENT ANALYSIS:	This quarter the budgeted and projected percentage met expectations and the outcome goal was exceeded by 5%.	

13. DEPARTMENT NAME/ ACTIVITY SERVICE: Facility & Support Services - Maintenance of Buildings

			5	
	PROGRAM DESCRIPTION:	To maintain the organizations real property and assets in a proactive manner. This program supports the organizations green initiatives by effectively maintaining equipment to ensure efficiency and effective use of energy resources. This program provides prompt service to meet a myriad of needs for our customer departments/offices and visitors to our facilities.		
F	BUDGETED/ PROJECTED 25%/25%	PERFORMANCE MEASUREMENT OUTCOME:	Maintenance staff will strive to do 30% of work on a preventive basis.	
	DEPARTMENT QUARTERLY 31%	PERFORMANCE MEASUREMENT ANALYSIS:	This quarter the budgeted and projected percentage was exceeded by 6% and the performance outcome was exceeded by 1%.	

14. DEPARTMEN	NT NAME/ A	CTIVITY SERVICE:	Facility & Support Services - Custodial Services
PROGI DESCRIF			uilding environment for our customer departments/offices and the public. This program has a large role in supporting the organization-wide cycling and green cleaning efforts. This program administers physical building security and access control.
BUDGE PROJEC 85,000 lbs./8	CTED		Divert 85,000 pounds of waste from the landfill by shredding confidential information, recycling cardboard, plastic, metals and kitchen grease.
DEPART QUART 30,820	TERLY	DEDEODMANCE	In the first quarter of FY19 FSS staff has diverted 30,820 pounds of waste by recycling. The first quarter percentage is at 26% of their outcome goal as well as the budgeted and projected numbers.

15. DEPARTMENT NAME/ ACTIVITY SERVICE: Health / Health PROGRAM lowa Code Ch. 137 requires each county maintain a Local Board of Health. One responsibility of the Board of Health is to assure compliance with grant requirements-DESCRIPTION: programmatically and financially. Another is educate the community through a variety of methods including media, marketing venues, formal educational presentations, PERFORMANCE SCHD will support and retain a capable and qualified workforce. BUDGETED/ PROJECTED **MEASUREMENT OUTCOME:** 100% / 100% DEPARTMENT PERFORMANCE All 54 health department employees are expected to complete 12 hours of continuing education this fiscal year. As of First Quarter 9% (5 of 54) have met this goal. This a new measure and there will be group and individual education efforts. Every staff member will have QUARTERLY **MEASUREMENT ANALYSIS:** group education efforts as part of their appraisal. The department is proud to have almost 10% of staff meeting this objective by the first quarter! 9%

16.	DEPARTMENT NAME/	ACTIVITY SERVICE:	Health / Public Health Nuisance
	PROGRAM DESCRIPTION:	Respond to public health nuisance	e requests from the general public. Scott County Code, Chapter 25 entitled Public Health Nuisance.
	BUDGETED/ PROJECTED 95% / 95%	PERFORMANCE MEASUREMENT OUTCOME:	Ensure compliance with state, county and city codes and ordinances.
	DEPARTMENT QUARTERLY 36%		The Health Department projects that 95% of justified complaints will be resolved. As of first quarter, they had received 13 complaints and 4 of them were reported as resolved (36%). The remaining complaints were identified in September and should be resolved in the second quarter.

17. DEPARTMENT NAME/ ACTIVITY SERVICE: Health / Public Health Preparedness

PROGRAM DESCRIPTION:	Keep up to date information in cas	e of response to a public health emergency. Develop plans, policies and procedures to handle public health emergencies.
BUDGETED/ PROJECTED PERFORMANCE Assure efficient respon 100% / 100% MEASUREMENT OUTCOME: Assure efficient respon		Assure efficient response to public health emergencies.
DEPARTMENT QUARTERLY 92%		The Health Department projects that 100% of employees will complete position appropriate NIMS training in FY19. The department originally projected this to be 41 employees, but has since changed this requirement for all employees, regardless of status. Therefore, the department now projects 52 of 52 (100%) and their 1st Quarter actual was 48 employees (92%).

18. DEPARTMENT NAME/ ACTIVITY SERVICE:

. [DEPARTMENT NAME/ ACTIVITY SERVICE:		Health / Food Establishment
Г	PROGRAM 28E Agreement with the lowa Depart		artment of Inspections and Appeals to regulate establishments that prepare and sell food for human consumption on or off their premise.
	DESCRIPTION:	SCHD licenses and inspects food	service establishments, retail food establishments, home food establishments, warehouses, mobile food carts, farmers' markets,
ſ	BUDGETED/	PERFORMANCE	Temporary vendors will be conditionally approved and licensed based on their application.
	PROJECTED	MEASUREMENT OUTCOME:	
	99% / 99%		
ſ	DEPARTMENT		The health department projects that 99% of temporary vendors will have their license to operate in place prior to their event. As of 1st Qtr
	QUARTERLY		105 of 109 (96%) had their licensees prior to their events. The department tries to get vendors in ahead of time and hopes that some new
	96%		changes from the state going to effect in January, will help identify events as well which will help with the temporary vendors knowing about the process.

19.	DEPARTMENT NAME/	ACTIVITY SERVICE:	HR Recruitment/EEO Compliance
			on of qualified applicants for all County positions and implements valid and effective selection criteria. Serve as EEO and Affirmative
	DESCRIPTION:	Action Officer and administers prog	grams in compliance with federal and state laws and guidelines.
	BUDGETED/	PERFORMANCE	Measure the rate of countywide employee separations not related to retirements.
	PROJECTED	MEASUREMENT OUTCOME:	
	5.00%/5.00%		
	DEPARTMENT	PERFORMANCE	HR desires to decrease countywide turnover rate not related to retirements. Through the first quarter, the turnover rate is 3%, lower than
	QUARTERLY	MEASUREMENT ANALYSIS:	projected/budged at 5%.
	3.00%		

20.	DEPARTMENT NAME/ ACTIVITY SERVICE:		HR Benefit Administration	
		Administers employee benefit prog	rams including enrollment, day to day administration, as well as cost analysis and recommendation for benefit changes.	
	DESCRIPTION:		Track the number of new or ingressed contributions to deforred compensation	
	BUDGETED/ PROJECTED 10/10	PERFORMANCE MEASUREMENT OUTCOME:	Track the number of new or increased contributions to deferred compensation.	
	DEPARTMENT QUARTERLY 14		HR desires to measure the impact of deferred compensation marketing and design changes. 14 new or increased contributions have been recorded through the first quarter, exceeding a yearly projection of 10, showing that the marketing efforts are succeeding.	

21. DEPARTMENT NAME/ ACTIVITY SERVICE: Department of Human Services (DHS)

IT Security

PROGRAM DHS provides a broad range of services to lowa's most vulnerable. The services range from economic support (food stamps, FIP), health car DESCRIPTION: (Medicaid, Waivers), child and adult protection and resource management. All of the programs assist with people achieving health, safety and programs are federally mandated and supported with state and federal funds. The county provides day to day operational funding and are re quarterly basis.		ult protection and resource management. All of the programs assist with people achieving health, safety and self-sufficiency. The
BUDGETED/ PROJECTED	PERFORMANCE MEASUREMENT OUTCOME:	DHS is responsible for providing services to Scott County citizens in the most cost effective way.
100% / 100%		
DEPARTMENT	PERFORMANCE	DHS remained within the allotted budget, spending \$5,092 dollars of the budget (6%) during the first quarter. They did not implement any
QUARTERLY	MEASUREMENT ANALYSIS:	cost savings measures during the first quarter but they are always looking for ways to save money.
100%		

22. DEPARTMENT NAME/ ACTIVITY SERVICE:

PROGRAM DESCRIPTION:	Maintain reliable technology servic backups as required.	ce to County Offices and Departments for network security. Also maintain backups of network stored data and restore data from these
BUDGETED/ PROJECTED	PERFORMANCE	Backup Databases to provide for Disaster Recovery
100%/100%	MEASUREMENT OUTCOME:	
DEPARTMENT QUARTERLY 100%	PERFORMANCE MEASUREMENT ANALYSIS:	100% of the databases are on a backup schedule to provide for data recovery.

23. DEPARTMENT NAME/ ACTIVITY SERVICE: Juvenile Detention / Detainment of Youth

· .			
	DESCRIPTION:		youthful offenders who reside in Scott County. The Juvenile Detention Center provides children with necessary health care, clothing, and ith state regulations, in a fiscally responsible manner. JDC facilitates and assists agencies with providing educational, recreational, ning to the residents in our care.
Ĩ	BUDGETED/	PERFORMANCE	To safely detain youthful offenders according to state licensing regulations/best practices, and in a fiscally responsible manner.
	PROJECTED	MEASUREMENT OUTCOME:	
	\$200 / \$200		
	DEPARTMENT QUARTERLY		JDC will serve all clients for less than \$240 per day after revenues are collected. JDC is now averaging over 21 residents in the care of the facility per day and this number continues to rise. JDC population capacity is 16, so this forces the Center to house many residents in
	\$167		other detention centers. This places significant strain on Scott County Sherriff's transportation costs as well as JDC staffing.

24. I			Juvenile Detention / Safety and Security
			youthful offenders by maintaining supervision and security protocol.
F	BUDGETED/ PROJECTED 80% / 80%	PERFORMANCE MEASUREMENT OUTCOME:	To de-escalate children in crisis through verbal techniques.
-	DEPARTMENT QUARTERLY 54%		JDC will diffuse crisis situations without the use of physical force 80% of the time. With the increases in number of residents average per day in house as well as the added stress of having to transport residents hundreds of miles from home, the residents have been more violent this quarter. Staff continue to work to de-escalate children through verbal techniques, but with more stress and less time and space available, verbal de-escalation is becoming more difficult. There have been 12 incidents this quarter requiring staff physical intervention.

25.	DEPARTMENT NAME/	ACTIVITY SERVICE:	Juvenile Detention / In Home Detention Program
			supervised in the community through an "In-Home detention" program as an alternative to secure detention. JDC staff can supervise hrough random phone calls and home visits. Studies show that juveniles are less likely to commit crimes if diverted into a community- am.
-	BUDGETED/ PROJECTED 87%	PERFORMANCE	To ensure that all juveniles who are referred for In Home Detention supervision are given every opportunity to successfully complete the program.
-	DEPARTMENT QUARTERLY 87% / 87%		JDC works toward 80% or more of juveniles who are referred for In Home Detention complete the program successfully. Through the first quarter, the program had 33 residents complete the program successfully.

26.	DEPARTMENT NAME/	ACTIVITY SERVICE:	Planning and Development/Building Inspection/Code Enforcement
	PROGRAM	Review building permit application	s, issue building permits, enforce building codes, and complete building inspections. Review building code edition updates.
	DESCRIPTION:		
	BUDGETED/	PERFORMANCE	Review and issue building permit applications for new houses within five working days.
	PROJECTED	MEASUREMENT OUTCOME:	
	75 / 75		
	DEPARTMENT	PERFORMANCE	The department has met their goal to issue building permits within five days. The number of permits issued in in line with projections
	QUARTERLY	MEASUREMENT ANALYSIS:	which is reflective of the strength of the local economy. Scott County averages about 100 new house starts a year when measured over
	16		the last 25 years.

27.	DEPARTMENT NAME/	ACTIVITY SERVICE:	Planning and Development / Zoning and Subdivision Code
	PROGRAM DESCRIPTION:	Review zoning and subdivision ap	plications, interpret and enforce zoning and subdivision codes.
	BUDGETED/ PROJECTED 27 / 27	PERFORMANCE MEASUREMENT OUTCOME:	Review and present Planning and Zoning Commission applications
	DEPARTMENT QUARTERLY 7	PERFORMANCE MEASUREMENT ANALYSIS:	All applications are reviewed in compliance with Scott County Zoning & Subdivision Ordinances. The number of applications are up this year. The average number of applications for the last 5 years is 20.8 per year and 3.8 for the first quarter.

28.	. DEPARTMENT NAME/ ACTIVITY SERVICE:		Recorder / Recorder	
			nts effecting title to real estate, maintain a military and tax lien index. Issue recreational vehicle license, titles and liens. Issue hunting and es of birth, death and marriage. Report and submit correct fees collected to the appropriate state agencies by the 10th of the month.	
	BUDGETED/	PERFORMANCE	Ensure the staff is updated on changes and procedures set by Iowa Code or Administrative Rules from state and federal agencies.	
	PROJECTED 4 / 4	MEASUREMENT OUTCOME:		
	DEPARTMENT QUARTERLY 1	PERFORMANCE MEASUREMENT ANALYSIS:	The staff meets quarterly to openly discuss changes and recommended solutions. Recently when the department met they discussed a coming change to their credit card vendor at a greatly reduced cost, and will save their customers quite a bit of money on convenience fees.	

29. C	9. DEPARTMENT NAME/ ACTIVITY SERVICE:		Secondary Roads - Engineering
	PROGRAM To provide professional engineerin DESCRIPTION:		ng services for County projects and to make the most effective use of available funding.
F	BUDGETED/ PROJECTED 100%/100%	PERFORMANCE MEASUREMENT OUTCOME:	Prepare project plans to be let on schedule.
-	DEPARTMENT QUARTERLY 100%	PERFORMANCE MEASUREMENT ANALYSIS:	The Department met this goal as all project plans were prepared to be let on schedule.

30.	D. DEPARTMENT NAME/ ACTIVITY SERVICE:		Secondary Roads - Construction
	PROGRAM DESCRIPTION:	To provide for the best possible us	se of tax dollars for road and bridge construction.
	BUDGETED/ PROJECTED 100%/100%	PERFORMANCE MEASUREMENT OUTCOME:	Complete construction of projects within 110% of contract costs
	DEPARTMENT QUARTERLY 100%	PERFORMANCE MEASUREMENT ANALYSIS:	The program has met this goal for first quarter.

31.	DEPARTMENT NAME/ ACTIVITY SERVICE:		Secondary Roads - Asset Management
	PROGRAM DESCRIPTION:		
	BUDGETED/	PERFORMANCE	To maintain cost effective service
	PROJECTED	MEASUREMENT OUTCOME:	
	100%/100%		
	DEPARTMENT	PERFORMANCE	The program has met this goal with an average cost per unit serviced of \$173. The budget is \$300.
	QUARTERLY	MEASUREMENT ANALYSIS:	
	100%		

32.	DEPARTMENT NAME/	ACTIVITY SERVICE:	Sheriff - Traffic Control
	PROGRAM	Uniformed law enforcement patroll	ing Scott County to ensure compliance of traffic laws and safety of citizens and visitors to Scott County
	DESCRIPTION:		
	BUDGETED/	PERFORMANCE	Respond to calls for service in timely manner.
	PROJECTED	MEASUREMENT OUTCOME:	
	7.25/7.25		
	DEPARTMENT	PERFORMANCE	For first quarter response time was longer that than budgeted by 1.17 minutes.
	QUARTERLY	MEASUREMENT ANALYSIS:	
	8.42		

33.	3. DEPARTMENT NAME/ ACTIVITY SERVICE:		Sheriff - Civil
	PROGRAM Serve civil paperwork in a timely m DESCRIPTION:		nanner
	BUDGETED/ PROJECTED 3 days / 3 days	PERFORMANCE MEASUREMENT OUTCOME:	Timely service of civil paperwork
	DEPARTMENT QUARTERLY 2 days	PERFORMANCE MEASUREMENT ANALYSIS:	The program is currently running at a 2 day service time and this quarter they are 1 day under projected.

34.	4. DEPARTMENT NAME/ ACTIVITY SERVICE:		BOS / Intergovernmental Relations	
	PROGRAM Provide leadership in the Quad Ci		ies and especially in Scott County to create partnerships that enhance the quality of life of the residents. Collaborate with other	
	DESCRIPTION:	organizations seen as vital to Scot	t County's success. Be a model for other jurisdictions.	
	BUDGETED/	PERFORMANCE	Board members serve as ambassadors for the County and strengthen intergovernmental relations. Percent of attendance of board	
	PROJECTED	MEASUREMENT OUTCOME:	members at intergovernmental meetings.	
	95%/95%			
	DEPARTMENT	PERFORMANCE	At the end of Q1 the board is at 90% attendance for these meetings, however not many meetings occur between July-September. Next	
	QUARTERLY	MEASUREMENT ANALYSIS:	year the board will be meeting with all the City Councils.	
	90%			

5. DEPARTMENT NAME	E/ ACTIVITY SERVICE:	Treasurer/ Accounting/Finance	
PROGRAM DESCRIPTION:	Provide professional accounting, c	ash handling, and investment services to Scott County following generally accepted accounting principles	
BUDGETED/ PROJECTED 90% / 90%	PERFORMANCE	Investment earnings at least 10 basis points above Federal Funds Rate. Invest all idle funds safely, with proper liquidity, and at a competitive rate.	
DEPARTMENT QUARTERLY 98%	PERFORMANCE MEASUREMENT ANALYSIS:	The Treasurer's office is exceeding budget in this area. Currently, 98% of the idle funds are invested earning at least 10 basis points above the Federal Funds rate. The increase is due to a new daily sweep account that was set up and is earning much more interest.	

36.	5. DEPARTMENT NAME/ ACTIVITY SERVICE:		Treasurer/ Motor Vehicle Reg - Courthouse
	PROGRAM Provide professional motor vehicl DESCRIPTION: transfer certificates of title for veh		
	BUDGETED/ PROJECTEDPERFORMANCE85% / 85%MEASUREMENT OUTCOME:		Serve 85% of customers within 15 mins of entering the queue. Provide prompt customer service by ensuring proper staffing levels.
	DEPARTMENT QUARTERLY 88.77%		At the end of the first quarter, the Treasurer's office continues to show their dedication to customer service and their ability to adequately staff the department by exceeding budget and providing prompt service for their customers.

37. DEPARTMENT NAME/ ACTIVITY SERVICE: Center for Active Seniors, Inc. (CASI)- Outreach

PROGRAM DESCRIPTION:	CASI assists seniors in maintaining federal levels.	g an independent lifestyle by completing comprehensive assessments to determine needs and programs available at the local, state, and
BUDGETED/ PROJECTED 80% / 80%		CASI's Outreach Program assists seniors to enroll in various programs that help them remain in their own home longer, avoiding premature nursing home placement.
DEPARTMENT QUARTERLY 95%	PERFORMANCE MEASUREMENT ANALYSIS:	The Outreach program assisted 456 seniors enroll in various programs and of that number, 410, or 95% of them remained in their own home at the end of the fiscal year.

38.	DEPARTMENT NAME/	ACTIVITY SERVICE:	Center for Active Seniors, Inc. (CASI)- Adult Day Services
	PROGRAM	To provide supportive services to e	elderly Scott County residents who are at risk of premature nursing home placement and caregiver respite. Jane's Place is a low cost
	DESCRIPTION:	alternative to nursing homes that p	provides a range of supervised therapeutic activities in a group setting.
	BUDGETED/		CASI provides supportive services at Jane's Place so caregivers can have a break. CASI understands taking care of an elderly loved
	PROJECTED		one can be challenging and exhausting. Jane's Place can also improve the quality of life for both the caregiver and the senior as they as
	98% / 98%		getting the much needed rest, nutritional meals, and medications.
	DEPARTMENT	PERFORMANCE	Caregivers are surveyed twice a year and 99% report being satisfied with the program and also report the quality of life improving for their
	QUARTERLY		elderly loved one. CASI faces difficulty reaching full capacity for this program despite the great outcomes. CASI is working on ways to
	99%		collaborate with other agencies to promote Jane's Place more.

39.	9. DEPARTMENT NAME/ ACTIVITY SERVICE:		Community Health Care (CHC)		
	PROGRAM DESCRIPTION:	CHC provides comprehensive prin	nary health care for the Quad City population in need on a sliding fee scale basis.		
	BUDGETED/ PROJECTED 93% / 93%		CHC assists residents apply for health insurance. CHC's goal is that at least 93% of the residents seen will have insurance. CHC assisted 77 people with ACA applications, MarketPlace insurance and Medicaid.		
	DEDEODMANCE		CHC provided health care services to residents, 89% of them had health insurance of some kind. CHC used the sliding fee scale for several individuals, adjusting a total of \$129,328.75 so those individuals would have medical care and medications.		

40.). DEPARTMENT NAME/ ACTIVITY SERVICE:		enter for Alcohol and Drug Services / Detoxification, Evaluation, and Treatment		
			for criminal justice clients referred from the Scott County Jail, the Courts, or other alternative programs in the Jail Based Treatment		
	DESCRIPTION:	Program and/or in any of the CEN	TER'S continuum of care (residential, half way house, outpatient, or continuing care).		
	BUDGETED/		Offenders who complete the in-jail portion of the program and return to the community will continue with services at CADS. Clients will		
	PROJECTED MEASUREMENT OUTCOME:		remain involved with treatment services for at least 30 days after release from jail.		
	90%	MEASOREMENT COTCOME:			
			Center for Alcohol and Drug Services reports that all clients (124) served by the center remained in treatment for thirty days for the first		
			quarter. This exceeds the 1st quarter figure for FY18.		

41. DEPARTMENT NAME/ ACTIVITY SERVICE: Durant Ambulance / Durant Ambulance

PROGRAM DESCRIPTION	Emergency medical treatment and transport		
BUDGETED/	PERFORMANCE	Respond within 15 minutes to 90% of the 911 requests in our area.	
PROJECTED	MEASUREMENT OUTCOME:		
90%			
DEPARTMENT	PERFORMANCE	Durant Ambulance has set its projected performance at a response time that is more rapid than the (voluntary) lowa System Standards	
QUARTERLY	MEASUREMENT ANALYSIS:	suggest. Due to the volunteer model of the organization this objective is very challenging to meet. Discussions will be conducted	
82%		regarding an amended projected value for the remainder of FY19, and FY20.	

42.	DEPARTMENT NAME/	ACTIVITY SERVICE:	Humane Society / Animal bite and quarantine			
	PROGRAM	Complete the bite reports, assure	quarantine of the bite animal and follow up after the quarantine period is over. Issue citations when necessary. Iowa Code Chapter 351			
	DESCRIPTION:					
	BUDGETED/	PERFORMANCE	Bites have follow-up. 97% of quarantined animals involved in a bite are followed up within 24 hours of the end of quarantine.			
	PRO.IFCTED MEASUREMENT OUTCOME: 97%					
	DEPARTMENT QUARTERLYPERFORMANCE MEASUREMENT ANALYSIS:74%		There are three scenarios for quarantine: at the Humane Society premises, at a veterinarian's facility, and in-home quarantine. For those quarantined outside the SCHS facility, it is sometimes difficult to make contact within 24 hours of the end of the 10 day quarantine			
			when that day falls on a weekend or holiday, and when owners of animals are not at home.			

43.	DEPARTMENT NAME/ ACTIVITY SERVICE:		MEDIC EMS / 911 ambulance response			
	PROGRAM DESCRIPTION:	Provide advanced level pre-hospit	al emergency medical care and transport.			
	BUDGETED/ PROJECTED 90%	PERFORMANCE MEASUREMENT OUTCOME:	Urban response times will be < 7 minutes, 59 seconds			
	DEPARTMENT QUARTERLY Code 1 - 85.4% Code 2 - 92.6% Code 3 - 97.2%	MEASUREMENT ANALYSIS:	Since the implementation of Priority Dispatch, MEDIC EMS has stratified its response targets according to the priority assigned to the call. It has been approved that the BFO data be reported in the same manner, as runs not employing lights and sirens cannot reasonably be expected to consistently meet the less than 7 minutes and 59 seconds objective. In the Department Quarterly column, Code 1 is < 7 minutes, 59 seconds; Code 2 is < 9 minutes, 59 seconds; Code 3 is < 14 minutes, 59 seconds. This will more accurately portray the performance for the priority assigned to each call. The BFO objective will be updated in the form for the 2nd quarter submission.			

DEPARTMENT NAME/ A	ACTIVITY SERVICE:	MEDIC EMS / 911 ambulance response			
PROGRAM DESCRIPTION	Provide advanced level pre-hospit	al emergency medical care and transport.			
BUDGETED/ PRO.JECTED 90%	PERFORMANCE MEASUREMENT OUTCOME:	Rural response times will be < 14 minutes, 59 seconds.			
DEPARTMENT QUARTERLY	MEASUREMENT ANALYSIS:	Since the implementation of Priority Dispatch, MEDIC EMS has stratified its response targets according to the priority assigned to the call. It has been approved that the BFO data be reported in the same manner, as runs not employing lights and sirens cannot reasonably be			
Code 1 - 89.4% Code 2 - 96.2% Code 3 - 96.8%		expected to consistently meet the less than 14 minutes and 59 seconds objective. In the Department Quarterly column, Code 1 is < 14 minutes, 59 seconds; Code 2 is < 17 minutes, 59 seconds; Code 3 is < 19 minutes, 59 seconds. This will more accurately portray the performance for the priority assigned to each call. The BFO objective will be updated in the form for the 2nd quarter submission.			

45.	. DEPARTMENT NAME/ ACTIVITY SERVICE:		SECC - Infrastructure/Physical Resources			
	PROGRAM DESCRIPTION:	Maintaining and continually updati	ng the infrastructure and physical resources is vital to help keep the organization as current and in the best physical condition possible.			
	BUDGETED/ PERFORMANCE PROJECTED MEASUREMENT OUTCOME: 100%/100% 100%/100%		Review and make recommendations to update the current radio system thereby creating better radio coverage for all public safety responders and increasing officer safety.			
	QUARTERLY MEASUREMENT ANALYSIS:		The project is 70% completed, which is where the project finished at year end FY18. The RFP process has been completed and the contract was awarded to RACOM. The SECC Board is currently in contract negotiations with RACOM and are hoping to have that process completed by the end of January, 2019. The remainder of the project is the design, procurement and implementation, which is the last 30%.			

Administration



Mahesh Sharma, County Administrator

MISSION STATEMENT: The County Administrator will work to create a sustainable, enjoyable and prosperous community for all Scott County residents

ACTIVITY/SERVICE:	Policy and Facilitation		DEPT/PROG:	Administration	
BUSINESS TYPE:	BUSINESS TYPE: Foundation		ESIDENTS SERVE	D:	All Residents
BOARD GOAL:	BOARD GOAL: Performing Organization		01 General	BUDGET:	\$360,484
OUTPUTS		2017-2018	2018-2019	2018-2019	3 MONTH
		ACTUAL	BUDGETED	PROJECTED	ACTUAL
Number of agenda items		262	290	290	56
Number of agenda items postponed		0	0	0	0
Number of agenda items placed on agenda after distribution		0	0	0	0

PROGRAM DESCRIPTION:

Organize and coordinate the legislative and policy functions of the Board of Supervisors. Recommend ordinances, resolutions, motions and provide administrative guidance.

DEDEODMANCE		2017-2018	2018-2019	2018-2019	3 MONTH
PERFORMANCE MEASUREMENT		ACTUAL	BUDGETED	PROJECTED	ACTUAL
OUTCOME:	EFFECTIVENESS:				
Prepare reports, studies, legislative actions for Board consideration in a prompt, efficient manner.	Percentage number of agenda items placed on the agenda 5 days in advance of the meeting.	100%	100%	100%	100%
Board members are informed and prepared to take action on all items on the agenda.	Percentage number of agenda items that are postponed at Board meeting.	0.00%	0.00%	0.00%	0.00%

ACTIVITY/SERVICE:	Financial Management		DEPT/PROG:	Administration		
BUSINESS TYPE:	BUSINESS TYPE: Foundation		RESIDENTS SERVED:			
BOARD GOAL:	OARD GOAL: Financially Responsible		01 General	BUDGET:	\$283,000	
OUTPUTS		2017-2018	2018-2019	2018-2019	3 MONTH	
	001-013	ACTUAL	BUDGETED	PROJECTED	ACTUAL	
Number of Grants Manage	Number of Grants Managed		60	60	33	
Number of Budget Amendments		2	2	2	0	
Number of Purchase Orders Issued		334	700	700	105	

Recommend balanced budget and capital plan annually. Forecast revenues and expenditures and analyze trends. Prepare reports and monitor and recommend changes to budget plan. Monitor and audit purchasing card program. Administer grants and prepare reports. Coordinate the annual audit and institute recommendations. Prepare special reports.

PERFORMANCE	2017-2018 ACTUAL	2018-2019 BUDGETED	2018-2019 PROJECTED	3 MONTH ACTUAL	
OUTCOME:	EFFECTIVENESS:				
Maintain minimum fund balance requirements for the County's general fund - according to the Financial Management Policy, and within legal budget	Maintain a 15% general fund balance, and each state service area to be 100% expended or below	20% / 100%	20% / 100%	20% / 100%	37% / 100%
Ensure that all Federal Grants receive a perfect score with no audit findings for County's annual Single Audit	Zero audit findings for federal grants related to the Single Audit	0	0	0	0
Submit Budget CAFR/PAFR to GFOA obtains Award Certificate	Recognition of Achievements in Reporting	3	3	3	0
Develop Training program for ERP users to increase comfort and report utilization	2 Training events outside of annual budget training	Program Developed FY19 Training	2	2	2 ERP Trainings

ACTIVITY/SERVICE:	Legislative Coordinator		DEPT/PROG:	Administration	
BUSINESS TYPE:	Core	R	ESIDENTS SERVE	D:	All Residents
BOARD GOAL:	Performing Organization	FUND:	01 General	BUDGET:	\$53,000
OUTPUTS		2017-2018	2018-2019	2018-2019	3 MONTH
0	019015	ACTUAL	BUDGETED	PROJECTED	ACTUAL
Number of committee of the	whole meetings	45	50	50	8
Number of meetings posted to web 5 days in advance		100%	100%	100%	100%
Percent of Board Mtg handouts posted to web within 24 hours		100%	100%	100%	100%

Coordination of intergovernmental relations: scheduling meetings with city councils, authorized agencies and boards and commissions; appointments to boards and commissions, 28E Agreements, etc. Coordination of agenda preparation and meeting notices and custodian of official files for Board of Supervisors and Public Safety Authority.

PEPEOPMANCE	MEASUREMENT	2017-2018	2018-2019	2018-2019	3 MONTH
		ACTUAL	BUDGETED	PROJECTED	ACTUAL
OUTCOME:	EFFECTIVENESS:				
Agenda materials are available to the public.	Agenda posted to the website 5 days in advance of the meeting.	100%	100%	100%	100%
Handouts are available to the public timely.	Handouts are posted to the website within 24 hours after the meeting.	100%	100%	100%	100%

ACTIVITY/SERVICE:	Strategic Plan		DEPT/PROG:	Administration	
BUSINESS TYPE:	Core	R	ESIDENTS SERVE	D:	All Residents
BOARD GOAL:	Performing Organization	FUND:	01 General	BUDGET:	\$72,000
OUTPUTS		2017-2018	2018-2019	2018-2019	3 MONTH
,	501-015	ACTUAL	BUDGETED	PROJECTED	ACTUAL
Number of Strategic Plan go	pals	20	105	105	101
Number of Strategic Plan goals on-schedule		16	80	80	81
Number of Strategic Plan go	bals completed	10	97	97	44

Facilitate through collaboration the achievement of the Board of Supervisors goals and report the outcomes bimonthly. Supervise appointed Department Heads.

DEDEODMANCE	MEASUREMENT	2017-2018	2018-2019	2018-2019	3 MONTH
		ACTUAL	BUDGETED	PROJECTED	ACTUAL
OUTCOME:	EFFECTIVENESS:				
Strategic Plan goals are on- schedule and reported quarterly	Percentage of Strategic Plan goals on-schedule	N/A	76%	76%	46%
Strategic Plan goals are completed*	Percentage of Strategic Plan goals completed	N/A	92%	92%	51%

Attorney's Office



Mike Walton, County Attorney

MISSION STATEMENT: The County Attorney's Office is dedicated to providing the citizens of Scott County with a safe community by providing well-trained, career prosecutors and support staff to pursue justice through the resolution of legal issues, prosecute criminal offenses occurring within Scott County, cooperate with law enforcement agencies for the protection of citizens, and provide legal representation for the County, its elected officials and departments.

ACTIVITY/SERVICE:	Criminal Prosecution		DEPARTMENT:	Attorney	
BUSINESS TYPE:	Core	R	ESIDENTS SERVE	D:	All Residents
BOARD GOAL:	Performing Organization	FUND:	01 General	BUDGET:	\$2,470,044
OUTPUTS		2017-2018	2018-2019	2018-2019	3 MONTH
	5017013	ACTUAL	BUDGETED	PROJECTED	ACTUAL
New Indictable Misdemeand	or Cases	3139	3,000	3,000	851
New Felony Cases		1119	1,000	1,000	321
New Non-Indictable Cases		1964	1,900	1,900	553
Conducting Law Enforceme	nt Training (hrs)	22.25	40	40	6

PROGRAM DESCRIPTION:

The County Attorney Office is responsible for the enforcement of all state laws and county ordinances charged in Scott County. The duties of a prosecutor include advising law enforcement in the investigation of crimes, evaluating evidence, preparing all legal documents filed with the court, and participating in all court proceedings including jury and non-jury trials.

PERFORMANCE	MEASUREMENT	2017-2018 ACTUAL	2018-2019 BUDGETED	2018-2019 PROJECTED	3 MONTH ACTUAL
OUTCOME:	EFFECTIVENESS:				
Attorney's Office will represent the State in all criminal proceedings.	98% of all criminal cases will be prosecuted by the SCAO.	98%	98%	98%	98%
Attorney's Office will have qualified, well-trained attorneys to represent County.	100% of Attorneys will receive a minimum of 15 hrs of CLE (continuing education) annually.	100%	100%	100%	100%
Attorney's Office will diligently work toward achieving justice in all criminal cases.	Justice is accomplished in 100% of criminal cases.	100%	100%	100%	100%

ACTIVITY/SERVICE:	Juvenile		DEPARTMENT:	Attorney	
BUSINESS TYPE:	Core	R	ESIDENTS SERVE	D:	All Residents
BOARD GOAL:	Performing Organization	FUND:	01 General	BUDGET:	\$413,830
OUTPUTS		2017-2018	2018-2019	2018-2019	3 MONTH
	011013	ACTUAL	BUDGETED	PROJECTED	ACTUAL
New Juvenile Cases - Deline	quencies, CINA, Terms, Rejected	889	600	600	248
Uncontested Juvenile Hearing	ngs	1870	1,350	1,350	488
Evidentiary Juvenile Hearings		505	350	350	147

The Juvenile Division of the County Attorney's Office represents the State in all Juvenile Court proceedings, works with police departments and Juvenile Court Services in resolving juvenile delinquency cases, and works with the Department of Human Services and other agencies in Children in Need of Assistance actions.

PERFORMANCE	MEASUREMENT	2017-2018 ACTUAL	2018-2019 BUDGETED	2018-2019 PROJECTED	3 MONTH ACTUAL
OUTCOME:	EFFECTIVENESS:				
Attorney's Office represents the State in juvenile delinquency proceedings.	98% of all juvenile delinquency cases will be prosecuted by the SCAO.	98%	98%	98%	98%
Attorney's Office represents the Department of Human Services in CINA cases.	98% of all juvenile CINA cases will be pursued by the SCAO.	98%	98%	98%	98%

ACTIVITY/SERVICE:	Civil / Mental Health		DEPARTMENT:	Attorney	
BUSINESS TYPE:	Core	RI	ESIDENTS SERVE	D:	All Residents
BOARD GOAL:	Performing Organization	FUND:	01 General	BUDGET:	\$196,670
0			2018-2019	2018-2019	3 MONTH
OUTPUTS		ACTUAL	BUDGETED	PROJECTED	ACTUAL
Non Litigation Services Intake)	76	150	150	2
Litigation Services Intake		333	350	350	82
Non Litigation Services Cases	s Closed	12	150	150	0
Litigation Services Cases Closed		314	300	300	78
# of Mental Health Hearings		296	282	250	71

Provide legal advice and representation to Scott County Board of Supervisors, elected officials, departments, agencies, school and township officers. Represent the State in Mental Health Commitments.

PERFORMANCE	MEASUREMENT	2017-2018 ACTUAL	2018-2019 BUDGETED	2018-2019 PROJECTED	3 MONTH ACTUAL
		ACTUAL	BUDGETED	PROJECTED	ACTUAL
OUTCOME: Attorney's Office will provide representation and service as required.	EFFECTIVENESS: Attorney's Office will defend 90% of County cases in-house. (rather than contracting other attorneys)	90%	90%	90%	90%
Attorney's Office will provide representation at Mental Health Commitment Hearings.	100% representation	100%	100%	100%	100%
Attorney's Office will have qualified, well-trained attorneys to represent County.	100% of Attorneys will receive a minimum of 15 hrs of CLE (continuing education) annually.	100%	100%	100%	100%

ACTIVITY/SERVICE:	Driver License / Fine Collection		DEPARTMENT:	Attorney	
BUSINESS TYPE:	Community Add On	RE	ESIDENTS SERVE	D:	All Residents
BOARD GOAL:	Economic Growth	FUND:	01 General	BUDGET:	\$134,625
0	OUTPUTS		2018-2019	2018-2019	3 MONTH
0			BUDGETED	PROJECTED	ACTUAL
# of clients in database		482	1,500	1,500	127
# of driver license defaulted		119	100	100	27
\$ amount collected for county	1	394,063.00	400,000	400,000	93,049
\$ amount collected for state		951,510.00	750,000	750,000	239,539
\$ amount collected for DOT		5,753.00	6,000	6,000	1,025

The Driver License Reinstatement Program gives drivers the opportunity to get their driver's licenses back after suspension for non-payment of fines. The Delinquent Fine Collection program's purpose is to assist in collecting delinquent amounts due and to facilitate the DL program. The County Attorney's Office is proactive in seeking out candidates, which is a new revenue source for both the County and the State.

PERFORMANCE	MEASUREMENT	2017-2018	2018-2019	2018-2019	3 MONTH
		ACTUAL	BUDGETED	PROJECTED	ACTUAL
OUTCOME:	EFFECTIVENESS:				
Attorney's Office will work to assist Scott County residents in obtaining driver licenses after suspension.	Attorney's Office will assist applicants with suspensions 100% of the time.	100%	100%	100%	100%
Attorney's Office will work to assist Scott County residents in paying delinquent fines.	Attorney's Office will grow the program approximately 10% each quarter as compared to the previous fiscal years grand total.	25%	10%	10%	25%

ACTIVITY/SERVICE:	Victim/Witness Support Service		DEPARTMENT:	Attorney	
BUSINESS TYPE:	Core	R	ESIDENTS SERVE	D:	All Residents
BOARD GOAL:	Performing Organization	FUND:	01 General	BUDGET:	\$65,557
OUTPUTS		2017-2018	2018-2019	2018-2019	3 MONTH
	017013	ACTUAL	BUDGETED	PROJECTED	ACTUAL
# victim packets sent		1864	1,800	1,800	455
# victim packets returned		659	600	600	170

The Victim/Witness Program of Scott County provides services to victims of crime and focuses attention on the rights of crime victims. The Victim/Witness Coordinator notifies victims of all proceedings, and provides service referrals and information to victims and witnesses.

PERFORMANCE	MEASUREMENT	2017-2018 ACTUAL	2018-2019	2018-2019	3 MONTH
			BUDGETED	PROJECTED	ACTUAL
OUTCOME:	EFFECTIVENESS:				
Attorney's Office will actively communicate with crime victims.	100% of registered crime victims will be sent victim registration information.	100%	100%	100%	100%

ACTIVITY/SERVICE:	Advisory Services		DEPARTMENT:	Attorney	
BUSINESS TYPE:	Core	R	ESIDENTS SERVE	D:	All Residents
BOARD GOAL:	Performing Organization	FUND:	01 General	BUDGET:	\$103,602
OUTPUTS		2017-2018	2018-2019	2018-2019	3 MONTH
		ACTUAL	BUDGETED	PROJECTED	ACTUAL
# of walk-in complaints recei	ived	162	50	50	57

The County Attorney's Office is available daily from 8:30 am to 11:30 am to assist citizens who wish to consult an assistant county attorney to determine whether criminal charges or other action is appropriate in a given situation. In addition, an attorney is available 24/7 to assist law enforcement officers.

PERFORMANCE	PERFORMANCE MEASUREMENT		2018-2019	2018-2019	3 MONTH
		ACTUAL	BUDGETED	PROJECTED	ACTUAL
OUTCOME:	EFFECTIVENESS:				
Attorney's Office will respond to citizen's requests for information during complaint desk hours.	100% of requests will be addressed.	100%	100%	100%	100%
Attorney's Office will assist law enforcement officers in answering legal questions.	An attorney is on call 24/7, 365 days a year.	100%	100%	100%	100%

ACTIVITY/SERVICE:	Case Expedition		DEPARTMENT:	Attorney	
BUSINESS TYPE:	Community Add On	RESIDENTS SERVED: A			All Residents
BOARD GOAL:	Performing Organization	FUND:	01 General	BUDGET:	\$34,534
OUTPUTS		2017-2018	2018-2019	2018-2019	3 MONTH
	001-013	ACTUAL	BUDGETED	PROJECTED	ACTUAL
# of entries into jail		7523	7,000	7,000	2,115

The purpose of Case Expeditor is to facilitate inmates' progress through the judicial system.

PERFORMANCE	MEASUREMENT	2017-2018 ACTUAL	2018-2019 BUDGETED	2018-2019 PROJECTED	3 MONTH ACTUAL
OUTCOME:	EFFECTIVENESS:	ACTORE	BODGLIED	TRODECTED	ACTORE
The Case Expeditor will review		100%	100%	100%	100%

ACTIVITY/SERVICE:	Check Offender Program		DEPARTMENT:	Attorney	
BUSINESS TYPE:	Community Add On	RESIDENTS SERVED: All R			All Residents
BOARD GOAL:	Performing Organization	FUND:	01 General	BUDGET:	\$34,534
OUTPUTS		2017-2018	2018-2019	2018-2019	3 MONTH
	017013	ACTUAL	BUDGETED	PROJECTED	ACTUAL
# of warrants issued		11	40	40	20
# of defendants taking class		5 10 10		0	

The Check Offender Program's goal is to recover full restitution for the merchant without adding to the financial burden of the criminal justice system. Merchants benefit because they receive restitution. First time bad check writers benefit because they receive the opportunity to avoid criminal prosecution. Scott County citizens benefit because the program was established without any additional cost to the taxpayer.

PERFORMANCE	PERFORMANCE MEASUREMENT		2018-2019 BUDGETED	2018-2019 PROJECTED	3 MONTH ACTUAL
OUTCOME:	EFFECTIVENESS:	ACTUAL	BODGETED	FROJECIED	ACTUAL
Attorney's Office will assist merchants in recovering restitution without the need for prosecution.	County Attorney's Office will attempt to recover restitution 100% of the bad check cases.	100%	100%	100%	100%

Attorney - Risk Management



Rhonda Oostenryk, Risk Manager

MISSION STATEMENT: Investigation and review of all claims and losses, implementing policies or procedures to adjust, settle, resist or avoid future losses; relating liability and worker's compensation issues.

ACTIVITY/SERVICE:	Liability	DEPARTMENT: Risk Mgmt			12.1202
BUSINESS TYPE:	Core	R	ESIDENTS SERVE	D:	All Residents
BOARD GOAL:	Performing Organization	FUND:	02 Supplemental	BUDGET:	\$542,457
OUTPUTS		2017-2018	2018-2019	2018-2019	3 MONTH
	OUTPUTS		BUDGETED	PROJECTED	ACTUAL
\$40,000 of Claims GL		\$21,771	\$40,000	\$40,000	\$4,375
\$50,000 of Claims PL		\$11,749	\$30,000	\$30,000	\$505
\$85,000 of Claims AL		\$84,757	\$60,000	\$60,000	\$14,905
\$20,000 of Claims PR		\$25,022	\$40,000	\$40,000	\$1,061

PROGRAM DESCRIPTION:

Tort Liability: A "tort" is an injury to another person or to property, which is compensable under the law. Categories of torts include negligence, gross negligence, and intentional wrongdoing.

PERFORMANCE MEASUREMENT		2017-2018 ACTUAL	2018-2019 BUDGETED	2018-2019 PROJECTED	3 MONTH ACTUAL
OUTCOME:	EFFECTIVENESS:				
Prompt investigation of liability accidents/incidents	To investigate incidents/accidents within 5 days	90%	90%	90%	90%

ACTIVITY/SERVICE:	Schedule of Insurance		12.1202		
BUSINESS TYPE:	Core	R	ESIDENTS SERVE	D:	All Residents
BOARD GOAL:	Performing Organization	FUND:	02 Supplemental	BUDGET:	\$398,540
OUTPUTS		2017-2018	2018-2019	2018-2019	3 MONTH
0	01-013	ACTUAL	BUDGETED	PROJECTED	ACTUAL
# of County maintained polici	ies - 15	11	11	11	11

Schedule of Insurance

Maintaining a list of items individually covered by a policy, e.g., a list of workers compensation, general liability, auto liability, professional liability, property and excess umbrella liability.

PERFORMAN	CE MEASUREMENT	2017-2018	2018-2019	2018-2019	3 MONTH
		ACTUAL	BUDGETED	PROJECTED	ACTUAL
OUTCOME:	EFFECTIVENESS:				
Market and Educate underwriters to ensure accurate premiums	Audit Insurance Job Classification codes	100%	100%	100%	100%

ACTIVITY/SERVICE:	Workers Compensation	DEPARTMENT: Risk Mgmt			
BUSINESS TYPE:	Core	RESIDENTS SERVED: All Res			All Residents
BOARD GOAL:	Performing Organization	FUND:	01 General	BUDGET:	\$166,058
OUTPUTS		2017-2018	2018-2019	2018-2019	3 MONTH
	011015	ACTUAL	BUDGETED	PROJECTED	ACTUAL
Claims Opened (new)		29	40	40	8
Claims Reported		37	50	50	15
\$175,000 of Workers Compensation Claims		\$133,838	\$225,000	\$225,000	\$1,088

To ensure that employees who are injured on the job are provided proper medical attention for work related injuries and to determine preventive practices for injuries.

PERFORMANCE	MEASUREMENT	2017-2018 ACTUAL	2018-2019 BUDGETED	2018-2019 PROJECTED	3 MONTH ACTUAL
OUTCOME:	EFFECTIVENESS:				
To investigate workers comp claims within 5 days	To investigate 100% of accidents within 5 days	100%	100%	100%	100%

Auditor's Office



Roxanna Moritz, County Auditor

MISSION STATEMENT: To provide timely, accurate, efficient and cost effective services to the taxpayers, voters and real estate customers of Scott County, and to all County Departments, County Agencies and County Employees.

ACTIVITY/SERVICE:	Administration		DEPARTMENT:	Auditor	
BUSINESS TYPE:	Core	R	ESIDENTS SERVE	:D:	All Residents
BOARD GOAL:	Performing Organization	FUND:	01 General	BUDGET:	238,271
OUTPUTS		2017-2018	2018-2019	2018-2019	3 MONTH
	0011013	ACTUAL	BUDGETED	PROJECTED	ACTUAL
Maintain administration cos	sts at or below 15% of budget	14.4%	15.0%	15.0%	13.2%

PROGRAM DESCRIPTION:

This program provides overall management of the statutory responsibilities of the Auditor's Office, including prior listed programs and not listed duties, such as clerk to the Board of Supervisors, etc. These responsibilities include establishing policy and setting goals for each individual program. Ensure new voters have an opportunity to vote.

PERFORMANCE MEASUREMENT		2017-2018 ACTUAL	2018-2019 BUDGETED	2018-2019 PROJECTED	3 MONTH ACTUAL
OUTCOME:	EFFECTIVENESS:				
Ensure all statutory and other responsibilities are met.	Conduct at least 12 meetings with managers to review progress and assess need for new internal policies or procedures.	12	12	12	3
Assign staff to effectively and efficiently deliver services to Scott County.	Conduct at least 4 meetings with staff to review progress on goals and assess staff needs to meet our legal responsibilities.	4	4	4	1

ACTIVITY/SERVICE:	Taxation		DEPARTMENT:	Auditor	
BUSINESS TYPE:	Core	RESIDENTS SERVED:			All Residents
BOARD GOAL:	Performing Organization	FUND:	01 General	BUDGET:	301,795
OUTPUTS		2017-2018	2018-2019	2018-2019	3 MONTH
L L L L L L L L L L L L L L L L L L L	017013	ACTUAL	BUDGETED	PROJECTED	ACTUAL
Property Transfers Processe	ed	7,234	7,500	7,500	1,800
Local Government Budgets	Certified	49	49	49	0

This program provides: certifies taxes and budgets for all Scott County taxing districts; maintains property tax system regarding transfers, credits, splits, property history, and assists public with property tax changes; maintains correct property valuations for all taxing districts including rollbacks, valuation credits, and TIF district valuation and reconciliation; maintains property plat books and county GIS system.

PERFORMANCE	MEASUREMENT	2017-2018	2018-2019	2018-2019	3 MONTH
		ACTUAL	BUDGETED	PROJECTED	ACTUAL
OUTCOME:	EFFECTIVENESS:				
Certify taxes and budgets.	Meet statutory & regulatory deadlines for certification with 100% accuracy	100%	100%	100%	0%
Process all property transfers.	Process all real estate transfers without errors within 48 hours of receipt of correct transfer documents	100%	100%	100%	100%

ACTIVITY/SERVICE:	Payroll	DEPARTMENT: Auditor- Business & Finance			
BUSINESS TYPE:	Core	RESIDENTS SERVED: All Empl			All Employees
BOARD GOAL:	Financially Responsible	FUND:	01 General	BUDGET:	260,283
OUTPUTS		2017-2018	2018-2019	2018-2019	3 MONTH
	001-013	ACTUAL	BUDGETED	PROJECTED	ACTUAL
Number of Employees		759	700	700	768
Time Cards Processed		23,344	17,500	17,500	5,678

This program provides payroll services for all County Departments, County Assessor, County Library and SECC. Services include processing payroll; calculation and payment of payroll liabilities including payroll taxes, retirement funds, and other withholdings; ensure all Federal and State payroll laws are followed; present payroll to the Board for approval pursuant to the Code of Iowa.

PERFORMANCE MEASUREMENT		2017-2018 ACTUAL	2018-2019 BUDGETED	2018-2019 PROJECTED	3 MONTH ACTUAL
OUTCOME:	EFFECTIVENESS:				
Pay all employees correctly and timely.	All employees are paid correctly and on time.	100%	100%	100%	100%
Pay all payroll liabilities on time and correctly. This includes taxes, and other withholdings.	Occur no penalties for late payments.	100%	100%	100%	100%

ACTIVITY/SERVICE:	Accounts Payable	DEPARTMENT: Auditor- Business & Finance			
BUSINESS TYPE:	Core	RESIDENTS SERVED: All De			All Departments
BOARD GOAL:	Financially Responsible	FUND:	01 General	BUDGET:	196,264
OUTPUTS		2017-2018	2018-2019	2018-2019	3 MONTH
	001-013	ACTUAL	BUDGETED	PROJECTED	ACTUAL
Invoices Processed		24,644	25,000	25,000	5,726

This program provides accounts payable services for all County Departments, County Assessor, County Library and SECC; audits all claims submitted for payment; verifies claims for conformance to County policy and applicable laws; processes warrants and accounts for all expenditures in the general ledger; claims are presented for Board approval according to the Code of Iowa.

PERFORMANCE MEASUREMENT		2017-2018	2018-2019	2018-2019	3 MONTH
		ACTUAL	BUDGETED	PROJECTED	ACTUAL
OUTCOME:	EFFECTIVENESS:				
To process all claims correctly and according to policies and procedures.	Have all claims correctly processed and paid.	100%	100%	100%	100%

ACTIVITY/SERVICE:	Expenditure Ledger	DEPARTMENT: Auditor - Business & Finance			
BUSINESS TYPE:	Core	RESIDENTS SERVED: All D		All Departments	
BOARD GOAL:	Financially Responsible	FUND:	01 General	BUDGET:	10,748
OUTPUTS		2017-2018	2018-2019	2018-2019	3 MONTH
	UIFUIS	ACTUAL	BUDGETED	PROJECTED	ACTUAL
Number of Account Centers		9,883	9,700	9,700	9,945
Number of Accounting Adjus	tments	0	0	0	0

This program is responsible for the general accounting of expenditures in the general ledger of the County and is responsible for all changes therein.

PERFORMANC	PERFORMANCE MEASUREMENT		2018-2019 BUDGETED	2018-2019 PROJECTED	3 MONTH ACTUAL
OUTCOME:	EFFECTIVENESS:				
To make sure the General Ledger properly reflects all expenditures and receipts.	Make sure all adjustments are proper according to accounting policies and procedures.	100%	100%	100%	100%

ACTIVITY/SERVICE:	Commissioner of Elections	DEPARTMENT: Auditor-Elections			
BUSINESS TYPE:	Core	RESIDENTS SERVED:			130,000
BOARD GOAL:	Performing Organization	FUND:	01 General	BUDGET:	607,708
OUTPUTS		2017-2018	2018-2019	2018-2019	3 MONTH
	01-015	ACTUAL	BUDGETED	PROJECTED	ACTUAL
Conduct 4 county-wide elect	ions	3	1	1	0

This program prepares and supervises ballot printing and voting machine programming; orders all election supplies; employs and conducts schools of instructions for precinct election officials; prepares and monitors the processing of absentee ballots; receives nomination papers and public measure petitions to be placed on the ballot; acts as Clerk to Board of Election Canvassers and Special Voter Precinct Board.

PERFORMANCE MEASUREMENT		2017-2018 ACTUAL	2018-2019 BUDGETED	2018-2019 PROJECTED	3 MONTH ACTUAL
OUTCOME:	EFFECTIVENESS:				
Contract for and arrange facilities for election day and early voting polling places.	Insure 100% of polling places meet legal accessibility requirements or receive waivers from the Secretary of State.	100%	100%	100%	100%
Receive and process all absentee ballot requests for all elections.	Process and mail ballots to 100% of voters who summit correct absentee ballot requests in accordance with State law.	100%	100%	100%	100%
Insure precinct election officials are prepared to administer election laws for any given election.	Conduct election official training before major elections.	3	1	1	0

ACTIVITY/SERVICE:	Registrar of Voters		DEPARTMENT:	Auditor -Elections	
BUSINESS TYPE:	Core	RESIDENTS SERVED:			All Residents
BOARD GOAL:	Performing Organization	FUND:	01 General	BUDGET:	166,442
OUTPUTS		2017-2018	2018-2019	2018-2019	3 MONTH
		ACTUAL	BUDGETED	PROJECTED	ACTUAL
Maintain approximately 125,000 voter registration files		125,578	125,000	125,000	126,392

This program works with the statewide I-VOTERS system; maintains current records of residents desiring to vote; verifies new applicants are legally eligible to vote; purges records of residents no longer legally eligible to vote; prepares lists of qualified voters for each election to insure only those qualified to vote actually do vote; reviews election day registrants to insure their qualifications to vote.

PERFORMANCE MEASUREMENT		2017-2018 ACTUAL	2018-2019 BUDGETED	2018-2019 PROJECTED	3 MONTH ACTUAL
OUTCOME:	EFFECTIVENESS:				
Ensure new voters have opportunity to vote.	All new registrations are verified, processed and voters sent confirmation by legal deadlines.	100%	100%	100%	100%
Update voter registration file to ensure accurate and up-to-date information regarding voters.	Process all information on voter status received from all agencies to maintain current registration file.	100%	100%	100%	100%
Ensure all statutory responsibilities are met.	Conduct quarterly review of state and federal voter registration laws and procedures to ensure compliance.	100%	100%	100%	100%

Community Services



Lori Elam, Community Services Director

MISSION STATEMENT: The Community Services Department provides funding for a variety of social services, including MH/DS services, Veteran services, General Assistance and Substance Related services, for individuals and their families.

ACTIVITY/SERVICE: Community Services Administration			DEPARTMENT:	CSD 17.1000	
BUSINESS TYPE:	Foundation		RESIDENTS SERVE	171,387	
BOARD GOAL:	Foundation	FUND:	10 MHDD	BUDGET:	\$181,396
OUTPUTS		2017-2018	2018-2019	2018-2019	3 MONTH
		ACTUAL	ACTUAL	PROJECTED	PROJECTED
Number of outside programs/educational activities/workgroups or board meetings attended/participated in or requested by outside entity		368	200	200	69
Number of appeals requested from Scott County Consumers		0	1	1	0
Number of Exceptions Granted		0	1	1	0

PROGRAM DESCRIPTION:

To provide administration and representation of the department, including administration of the MH/DD budget within the Eastern Iowa MH/DS region, the Veteran Services Program, the General Assistance Program, the Substance Related Disorders Program and other social services and institutions.

PERFORMANCE MEASUREMENT		2017-2018	2018-2019	2018-2019	3 MONTH
		ACTUAL	ACTUAL	PROJECTED	PROJECTED
OUTCOME:	EFFECTIVENESS:				
To monitor MH/DS funding within Scott County to ensure cost-effective services are assisting individuals to live as independently as possible.	Review all of the "Exception to Policy" cases with the Management Team of the MH Region to ensure the Management Policy and Procedures manual is being followed as written, policies meet the community needs and that services are cost-effective.	0 Cases Reviewed	1 Case Reviewed	1 Case Reviewed	0 Cases Reviewed

ACTIVITY/SERVICE:	Veteran Services		DEPARTMENT:	CSD 17.1702	
BUSINESS TYPE:	Quality of Life	F	RESIDENTS SERVE	172,126	
BOARD GOAL:	Great Place to Live	FUND:	01 General	BUDGET:	\$160,635
	OUTPUTS	2017-2018	2018-2019	2018-2019	3 MONTH
	001-013	ACTUAL	ACTUAL	PROJECTED	PROJECTED
# of requests for veteran s	services (federal/state)	1143	1300	1300	300
# of applications for county	y assistance	71	100	100	17
# of applications for count	y assistance approved	55	70	70	17
# of outreach activities		54	50	50	10
# of burials/cremations ap	proved	16	18	18	2
Ages of Veterans seeking	assistance:				
Age 18-25		20	30	30	2
Age 26-35		99	155	155	18
Age 36-45		142	150	150	14
Age 46-55		194	200	200	30
Age 56-65		193	300	300	125
Age 66 +		495	465	465	111
Gender of Veterans: Male	e : Female	1018:125	1140:160	1140:160	243:57

To provide outreach and financial assistance to Scott County veterans and their families, in addition to providing technical assistance in applying for federal veteran benefits.

PERFORMANCE MEASUREMENT		2017-2018 ACTUAL	2018-2019 ACTUAL	2018-2019 PROJECTED	3 MONTH PROJECTED
OUTCOME:	EFFECTIVENESS:				
To provide public awareness/outreach activities in the community.	Will reach out to at least 175 Veterans/families each quarter (700 annually).	1051	700	700	300
To provide public awareness/outreach activities in the community.	Will increase the number of veteran requests for services (federal/state) by 50 annually. (<u>New, first time veterans</u> <u>applying for benefits</u>)	574	660	660	138
To provide financial assistance (rent, burial, utilities, direct assist) to veterans as defined in Iowa Code Chapter 35B.	To grant assistance averaging no more than \$700 per applicant.	\$726.34	\$700.00	\$700.00	\$353.53

ACTIVITY/SERVICE:	Substance Related Disorder	Services	DEPARTMENT:	CSD 17.1703	
BUSINESS TYPE:	Foundation	F	RESIDENTS SERVE	172,126	
BOARD GOAL:	Great Place to Live	FUND:	02 Supplemental	BUDGET:	\$61,200
		2017-2018	2018-2019	2018-2019	3 MONTH
	OUTPUTS		ACTUAL	PROJECTED	PROJECTED
# of involuntary substance abu	use commitments filed	176	160	160	34
# of SA adult commitments		142	122	122	32
# of SA children commitments	3	26	15	15	2
# of substance abuse commitment filings denied		8	12	12	1
# of hearings on people with n	io insurance	23	25	25	5

To provide funding for emergency hospitalizations, commitment evaluations for substance related disorders according to Iowa Code Chapter 125 for Scott County residents and for certain children's institutions.

PERFORMANCE MEASUREMENT		2017-2018	2018-2019	2018-2019	3 MONTH
			ACTUAL	PROJECTED	PROJECTED
OUTCOME:	EFFECTIVENESS:				
To provide mandated court ordered SA evaluations in the most cost effective manner possible.	The cost per evaluation will be no greater than \$500.00	\$272.13	\$500.00	\$500.00	\$61.03
To maintain the Community Services budget in order to serve as many Scott County citizens with substance related disorders as possible.	Review quarterly substance related commitment expenditures verses budgeted amounts.	\$45,718 or 75% of the budget	\$61,200	\$61,200	\$2075 or 3% the budget

ACTIVITY/SERVICE:	MH/DD Services		DEPARTMENT:	CSD 17.1704	
BUSINESS TYPE:	Core	R	ESIDENTS SERVE	172,126	
BOARD GOAL:	Great Place to Live	FUND:	10 MHDD	BUDGET:	\$4,397,119
OUTPUTS		2017-2018	2018-2019	2018-2019	3 MONTH
		ACTUAL	ACTUAL	PROJECTED	PROJECTED
# of involuntary mental health commitments filed		336	330	330	76
# of adult MH commitments		269	240	240	72
# of juvenile MH commitment	ts	41	65	65	1
# of mental health commitme	ent filings denied	26	25	25	3
# of hearings on people with	no insurance	19	25	25	8
# of protective payee cases		420	435	435	427
# of Crisis situations requiring funding/care coordination		136	100	100	41
# of funding requests/apps pr	rocessed- ID/DD and MI	1401	1100	1100	456

To provide services as identified in the Eastern Iowa MH/DS Regional Management Plan to persons with a diagnosis of mental illness, intellectual disability, brain injury and other developmental disabilities.

PERFORMANCE MEASUREMENT		2017-2018	2018-2019	2018-2019	3 MONTH
		ACTUAL	ACTUAL	PROJECTED	PROJECTED
OUTCOME:	EFFECTIVENESS:				
To provide mandated court ordered MH evaluations in most cost effective manner possible.	The cost per evaluation will be no greater than \$1400.00.	\$1,628.86	\$1,400.00	\$1,400.00	\$653.27
To keep the costs of mental health commitment orders at a minimum level to ensure other services such as residential, vocational and community supports are fully funded.	Review quarterly mental health commitment expenditures verses budgeted amounts.	\$504,949	\$400,000	\$400,000	\$47,689
To expand the Protective Payee program, ensuring clients have stable housing and budgets.	There will be at least 435 payee cases and fee amounts of \$45,200 each quarter to cover the costs of staff and supplies.	420 cases/ \$169,155 in total fees for the year (\$42,289 in fees per quarter)	435 cases/ \$45,200 in fees per quarter	435 cases/ \$45,200 in fees per quarter	427 cases/ \$38,699 in fees for the first quarter

ACTIVITY/SERVICE:	General Assistance Program		DEPARTMENT:	CSD 17.1701	
BUSINESS TYPE:	Quality of Life	R	ESIDENTS SERVE	172,126	
BOARD GOAL:	Financially Responsible	FUND:	01 General	BUDGET:	\$517,837
01	JTPUTS	2017-2018	2018-2019	2018-2019	3 MONTH
	511 013	ACTUAL	ACTUAL	PROJECTED	PROJECTED
# of applications requesting financial assistance		792	900	900	185
# of applications approved		409	400	400	81
# of approved clients pending	Social Security approval	12	12	12	2
# of individuals approved for re	ental assistance (unduplicated)	178	200	200	41
# of burials/cremations approv	ved	124	85	85	24
# of families and single individuals served		Families 222 Singles 440	Families 300 Singles 500	Families 300 Singles 500	Families 59 Singles 116
# of cases denied to being over income guidelines		70	80	80	9
# of cases denied/incomplete	app and/or process	329	300	300	46

To provide financial assistance to meet the needs of persons who are poor as defined in Iowa Code Chapter 252.25 and 252.27 (have no property, unable to earn a living due to a physical or mental disability) and who are not currently eligible for federal or state public assistance.

PERFORMANCE MEASUREMENT		2017-2018 ACTUAL	2018-2019 ACTUAL	2018-2019 PROJECTED	3 MONTH PROJECTED
OUTCOME:	EFFECTIVENESS:				
To provide financial assistance (rent, utilities, burial, direct assist) to 400 individuals (applicants) as defined by Iowa Code Chapter 252.25 during the year.	To grant assistance averaging no more than \$800 per applicant approved.	\$705.13	\$800.00	\$800.00	\$1,332.34
To provide financial assistance to individuals as defined by Iowa Code Chapter 252.25.	To provide at least 700 referrals on a yearly basis to individuals who don't qualify for county assistance.	813	700	700	213
To maintain the Community Services budget in order to serve as many Scott County citizens as possible.	Review quarterly General Assistance expenditures verses budgeted amounts (1701).	\$439,164 or 101% of budget	\$517,837	\$517,837	\$107,920 or 24% of budget

Conservation Department



Roger Kean, Conservation Director

MISSION STATEMENT: To improve the quality of life and promote and preserve the health, welfare and enjoyment for the citizens of Scott County and the general public by acquiring, developing, operating, and preserving the historical, educational, environmental, recreational and natural resources of the County.

ACTIVITY/SERVICE: Administration/Policy Development		ent	DEPT/PROG:	Conservation 1800)
BUSINESS TYPE:	Foundation		RESIDENTS SER	VED: 166,650	
BOARD GOAL:	Performing Organization	FUND:	01 General	BUDGET:	\$600,096
OUTPUTS		2017-2018	2018-2019	2018-2019	3 MONTH
	001-013		BUDGETED	PROJECTED	ACTUAL
Total appropriations manag	ed -Fund 101, 102 (net of golf course	\$3,576,745	\$3,854,808	\$3,854,808	\$1,013,851
Total FTEs managed		27	27	27	27
Administration costs as percent of department total.		14%	12%	12%	3%
REAP Funds Received		\$47,928	\$46,928	\$46,928	Rcvd 2nd Qtr
Total Acres Managed		2,509	2,509	2,509	2,509

PROGRAM DESCRIPTION:

In 1956 the citizens of Scott County authorized the creation of the Conservation Board, which was charged with the responsibility of administering and developing a park system that meets the recreational, environmental, historical, and educational needs of the County.

PERFORMANCE MEASUREMENT		2017-2018 ACTUAL	2018-2019 BUDGETED	2018-2019 PROJECTED	3 MONTH ACTUAL
OUTCOME:	EFFECTIVENESS:				
Provide the most efficient planning, analysis, and construction coordination for all Conservation CIP projects	Insure that a minimum of 90% of all capital projects are completed within budgeted amount and the scheduled time frame.	67%	90%	90%	18%
Increase the number of people reached through social media, email newsletters, and press releases. Reminding residents that Scott County is a great place to live.	Increase number of customers receiving electronic notifications to for events, specials, and Conservation information	6,917	7,000	7,000	6,747
Financially responsible budget preparation and oversight of the park and golf services	To maintain a balanced budget for all depts by ensuring that we do not exceed 100% of appropriations	94%	100%	100%	26%

ACTIVITY/SERVICE:	Recreational Services	DEPT/PROG: 1801,1805,1806,1807,1808,1809			
BUSINESS TYPE:	Core	RI	ESIDENTS SERVE	D:	All Residents
BOARD GOAL:	Performing Organization	FUND:	01 General	BUDGET:	\$762,426
OUTPUTS		2017-2018	2018-2019	2018-2019	3 MONTH
0	OUTPUTS		BUDGETED	PROJECTED	ACTUAL
Total Camping Revenue		\$819,586	\$850,000	\$850,000	\$410,226
Total Facility Rental Revenue		\$106,528	\$106,528 \$124,000 \$124,000 \$3		\$33,083
Total Concession Revenue		\$152,576 \$163,300 \$163,300 \$76		\$76,662	
Total Entrance Fees (beach/p	oool, Cody, Pioneer Village)	\$189,554	\$212,000	\$212,000	\$85,774

This program is responsible for providing facilities and services to the public for a wide variety of recreational opportunities and to generate revenue for the dept.

PERFORMANCE MEASUREMENT		2017-2018 ACTUAL	2018-2019 BUDGETED	2018-2019 PROJECTED	3 MONTH ACTUAL
OUTCOME:	EFFECTIVENESS:				
To provide a high quality camping experience throughout the recreational season at SCP, WLP & BSP		44%	40%	40%	50%
To provide a high quality rental facilities (i.e. shelters, cabins, etc) for public use.	To maintain a 36% occupancy per year for all rental facilities	35%	36%	36%	42%
To provide unique outdoor aquatic recreational opportunities that contribute to economic growth	To increase attendance at the Scott County Park Pool and West Lake Park Beach and Boat Rental	37,622	46,000	46,000	19,459
To continue to provide and evaluate high quality programs	Achieve a minimum of a 95% satisfaction rating on evaluations from participants attending various department programs and services (ie. Education programs, swim lessons, day camps)	100%	95%	95%	99.9%

ACTIVITY/SERVICE:	Maintenance of Assets - Parks	DEPT/PROG: 1801,1805,1806,1807,1808,180			807,1808,1809
BUSINESS TYPE:	Foundation	RI	ESIDENTS SERVE	D:	All Residents
BOARD GOAL:	Financially Responsible	FUND:	\$1,526,933		
OUTPUTS		2017-2018	2018-2019	2018-2019	3 MONTH
00	51F015	ACTUAL	BUDGETED	PROJECTED	ACTUAL
Total vehicle and equipment r	epair costs (not including salaries)	\$74,735	\$65,236	\$65,236	\$14,400
Total building repair costs (no	t including salaries)	\$27,334	\$16,250	\$16,250	\$5,624
Total maintenance FTEs		7	7	7	7
Total vehicle & other equipme	ent costs	N/A	\$336,000	\$336,000	\$0

This program involves the daily maintenance of all equipment, facilities, and grounds owned and operated by the Conservation Board.

PERFORMANCE MEASUREMENT		2017-2018 ACTUAL	2018-2019 BUDGETED	2018-2019 PROJECTED	3 MONTH ACTUAL
OUTCOME:	EFFECTIVENESS:				
To encourage the use of environmentally safe (green) maintenance products utilized throughout the dept.	To increase the utilization of green products to represent a minimum 80% of all maintenance products.	88%	88%	88%	88%
Financially responsible Equipment Replacement	To replace equipment according to department equipment schedule and within budget	N/A	100%	100%	0%
Financially responsible Equipment Maintenance	To maintain all vehicles and equipment ensuring that we do not exceed 100% of appropriations	N/A	100%	100%	22%

ACTIVITY/SERVICE:	Public Safety-Customer Service		DEPT/PROG: Conservation 1801,1809		
BUSINESS TYPE:	Core	RE	ESIDENTS SERVE	ED:	All Residents
BOARD GOAL:	Performing Organization	FUND:	01 General	BUDGET:	\$282,954
	OUTPUTS	2017-2018	2018-2019	2018-2019	3 MONTH
	0012015		BUDGETED	PROJECTED	ACTUAL
Number of special events or fe	estivals requiring ranger assistance	34	20	20	6
Number of reports written.		25	60	60	15
Number of law enforcement and customer service personnel (seasonal & full-time)		102	102	102	102

This program involves the law enforcement responsibilities and public relations activities of the department's park ranger staff.

PERFORMANCE ME	PERFORMANCE MEASUREMENT		2018-2019 BUDGETED	2018-2019 PROJECTED	3 MONTH ACTUAL
OUTCOME:	EFFECTIVENESS:				
Increase the number of natural resource oriented public programs facilitated, attended, or conducted by ranger staff.	Involvement in public programs per year (for example: hunter & boater safety programs, fishing clinics, etc.)	16	12	12	3
Total Calls for service for all rangers	To monitor total calls for enforcement, assistance, or public service as tracked through the County's public safety software.	N/A	693	693	278

ACTIVITY/SERVICE:	Environment Education/Public	Environment Education/Public Programs		Conservation 180	5
BUSINESS TYPE:	Core	Core RESIDENTS SERVED:		All Residents	
BOARD GOAL:	Performing Organization	FUND:	01 General	BUDGET:	\$398,264
		2017-2018	2018-2019	2018-2019	3 MONTH
0	OUTPUTS		BUDGETED	PROJECTED	ACTUAL
Number of programs offered.		229	220	220	91
Number of school contact hou	urs	10,116	17,100	17,100	285
Number of people served.		18,429	22,820	22,820	4,134
Operating revenues generated (net total intergovt revenue)		12,338	16,500	16,500	5,940
Classes/Programs/Trips Cane	celled due to weather	9	3	3	5

This program involves the educational programming and facilities of the Wapsi River Environmental Education Center.

PERFORMANCE	PERFORMANCE MEASUREMENT		2018-2019 BUDGETED	2018-2019 PROJECTED	3 MONTH ACTUAL
OUTCOME:	EFFECTIVENESS:				
To educate the general public about the environment, the need to preserve our natural resources, and the value of outdoor recreation.	To maintain 100% satisfaction through comment cards and evaluations received from all public programs.	100%	100%	100%	100%
To provide schools with environmental education and outdoor recreation programs that meet their Iowa Core needs.	100% of all Iowa school programs will meet at least 1 Iowa Core requirement.	100%	100%	100%	100%
To provide the necessary programs to advance and support environmental and education professionals in their career development.	To provide at least two career opportunities that qualify for their professional certification and development needs.	6	4	4	1

ACTIVITY/SERVICE:	Historic Preservation & Interpre	Historic Preservation & Interpretation		Conservation 1806,1808	
BUSINESS TYPE:	Core	R	ESIDENTS SERVE	D:	All Residents
BOARD GOAL:	Performing Organization	FUND: 01 General BUDGET: \$284,			
OUTPUTS		2017-2018	2018-2019	2018-2019	3 MONTH
0	UIFUIS	ACTUAL	BUDGETED	PROJECTED	ACTUAL
Total revenue generated		\$87,926	\$89,947	\$89,947	\$22,582
Total number of weddings pe	r year at Olde St Ann's Church	52	60	60	16
Pioneer Village Day Camp Attendance		386	400	400	258

This program involves the programming and facilities of the Walnut Grove Pioneer Village and the Buffalo Bill Cody Homestead that are dedicated to the historical preservation and education of pioneer life in Scott County.

PERFORMANCE	PERFORMANCE MEASUREMENT		2018-2019 BUDGETED	2018-2019 PROJECTED	3 MONTH ACTUAL	
OUTCOME:	EFFECTIVENESS:					
To have as many people as possible enjoy the displays and historical educational festivals provided at each site	To increase annual attendance	20,490	20,000	20,000	7,190	
To collect sufficient revenues to help offset program costs to ensure financial responsibility	To increase annual revenues from last year's actual	\$87,926	1%	1%	26% (\$22,582)	
To increase presentations to outside groups and local festivals to acquaint the public about Pioneer Village and Cody Homestead's purpose and goals	To increase the number of new tours/presentations	35	35	35	11	

ACTIVITY/SERVICE:	Golf Operations	DEPT/PROG: Conservation 1803,1804			03,1804
BUSINESS TYPE:	Quality of Life	RE	ESIDENTS SERVE	D:	All Residents
BOARD GOAL:	Performing Organization	FUND:	71 Golf	BUDGET:	\$1,200,099
OUTPUTS		2017-2018	2018-2019	2018-2019	3 MONTH
		ACTUAL	BUDGETED	PROJECTED	ACTUAL
Total number of golfers/roun	ds of play	26,350	30,000	30,000	13,421
Total course revenues		\$1,035,642	\$1,107,200	\$1,107,200	\$571,449
Total appropriations adminis	tered	\$1,021,117	\$1,230,099	\$1,230,099	\$328,546
Number of Outings/Participants		34/2216	42/3012	42/3012	24/1538
Number of days negatively in	Number of days negatively impacted by weather		40	40	3

This program includes both maintenance and clubhouse operations for Glynns Creek Golf Course.

PERFORMANCE	PERFORMANCE MEASUREMENT		2018-2019 BUDGETED	2018-2019 PROJECTED	3 MONTH ACTUAL
OUTCOME:	EFFECTIVENESS:				
To provide a quality golfing experience for our customers and the citizens of Scott County, a great place to live.	To maintain 100% customer satisfaction from all user surveys and comment cards.	100%	100%	100%	100%
To increase revenues to support program costs to ensure financial responsibility	Golf course revenues to support 100% of the yearly operation costs	\$54,286	\$0	\$0	\$145,183
To provide an efficient and cost effective maintenance program for the course ensuring financial responsibility	To maintain course maintenance costs at \$22.70 per round	\$20.62	\$22.70	\$22.70	\$12.69
Maintain industry standard profit margins on concessions	Maintain profit levels on concessions at 56%	63%	56%	56%	64%

Facility and Support Services



Tammy Speidel, Director

MISSION STATEMENT: It is the mission of the Facility and Support Services Department to provide high quality, cost effective services in support of the core services and mission of Scott County Government. Our services include capital asset management (capital planning, purchasing and life-cycle services), facility operations services (maintenance and custodial) and office operations support (mail, document imaging and printing).

ACTIVITY/SERVICE:	Administration	DEPARTMENT:		FSS		
BUSINESS TYPE:	Core	RESI	DENTS SERVED:	All County Bldg	Occupan	its
BOARD GOAL:	Performing Organization	FUND:	01 General	BUDGET:	\$	146,399
OUTPUTS		2017-2018	2018-2019	2018-2019	3 M	ONTH
, in the second s	OUTPUTS		BUDGETED	PROJECTED	AC	TUAL
Total percentage of CIP proj	ects on time and with in budget.	90	85	85		
Maintain total departmental cost/square foot at FY10 levels (combined maint/custodial)		\$4.57	5.85	5.85	1	.48

PROGRAM DESCRIPTION:

To provide administrative support for all other department programs. This program manages capital improvement efforts.

PERFORMANCE ME	PERFORMANCE MEASUREMENT		2018-2019 BUDGETED	2018-2019 PROJECTED	3 MONTH ACTUAL
OUTCOME:	EFFECTIVENESS:				
Attend Department Head Meetings/ Administrative Planning/ Agenda Meetings	By achieving at least 80 % attendance at scheduled meetings it allows for better overall knowledge of the County day to day departmental business and needs, as well as being better prepared for COW meetings.	100%	80%	80%	80%

ACTIVITY/SERVICE:	Maintenance of Buildings		DEPARTMENT:	FSS	
BUSINESS TYPE:	Core	RESIDENTS SERVED: Occup. Co. bldgs & agencies			
BOARD GOAL:	Performing Organization	FUND:	01 General	BUDGET:	\$ 2,062,721
OUTPUTS		2017-2018	2018-2019	2018-2019	3 MONTH
	JIF013	ACTUAL	BUDGETED	PROJECTED	ACTUAL
# of total man hours spent in s	safety training	122	145	145	70
# of PM inspections performe	d quarterly- per location	156	125	125	37
Total maintenance cost per square foot		\$2.47	\$2.50	\$2.50	\$0.73

To maintain the organizations real property and assets in a proactive manner. This program supports the organizations green initiatives by effectively maintaining equipment to ensure efficiency and effective use of energy resources. This program provides prompt service to meet a myriad of needs for our customer departments/offices and visitors to our facilities.

PERFORMANCE MEASUREMENT		2017-2018 ACTUAL	2018-2019 BUDGETED	2018-2019 PROJECTED	3 MONTH ACTUAL
OUTCOME:	EFFECTIVENESS:				
Maintenance Staff will make first contact on 90% of routine non-jail work orders within 5 working days of staff assignment.	To be responsive to the workload from our non-jail customers.	93%	95%	95%	95%
Maintenance Staff will strive to do 30% of work on a preventive basis.	To do an increasing amount of work in a scheduled manner rather than reactive.	32%	25%	25%	31%
Maintenance Staff will strive to complete 90% of routine jail work orders within 5 working days of staff assignment.	To be responsive to the workload from the jail facility.	97%	90%	90%	95%

ACTIVITY/SERVICE:	Custodial Services		DEPARTMENT:	FSS		
BUSINESS TYPE:	Core	RESIDENTS SERVED: Occupants all county bldgs				dgs
BOARD GOAL:	Performing Organization	FUND:	01 General	BUDGET:	\$	770,236
OUTPUTS		2017-2018	2018-2019	2018-2019	3 N	IONTH
	JIF013	ACTUAL	BUDGETED	PROJECTED	AC	TUAL
Number of square feet of hard	surface floors maintained	447,010	568,367	550,000	10	4,390
Number of square feet of soft	surface floors maintained	191,771	273,906	225,000	20	0,546
Number of Client Service Worker hours supervised		3656	4,364	3,100		320
Total Custodial Cost per Squa	are Foot	\$2.10	\$3.00	\$3.25	\$	0.75

To provide a clean and sanitary building environment for our customer departments/offices and the public. This program has a large role in supporting the organization-wide green initiative by administering recycling and green cleaning efforts. This program administers physical building security and access control.

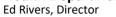
PERFORMANCE	PERFORMANCE MEASUREMENT		2018-2019 BUDGETED	2018-2019 PROJECTED	3 MONTH ACTUAL
OUTCOME:	EFFECTIVENESS:				
To receive 6 or fewer complaints per month on average.	To provide internal and external customers a clean environment and to limit the amount of calls for service from non custodial staff.	7	6	6	2
Divert 85000 pounds of waste from the landfill by: shredding confidential info, recycling cardboard, plastic & metals, kitchen grease	To continually reduce our output of material that goes to the landfill.	119,500	85,000	85,000	30,820
Perform annual green audit on 40% of FSS cleaning products.	To ensure that our cleaning products are "green" by current industry standards.	40%	40%	40%	40%

ACTIVITY/SERVICE:	Support Services		DEPARTMENT:	FSS	
BUSINESS TYPE:	Core	RESIDENTS SERVED: Dept/offices/external customers			
BOARD GOAL:	Performing Organization	FUND:	01 General	BUDGET:	\$ 755,589
OUTPUTS		2017-2018	2018-2019	2018-2019	3 MONTH
	011013	ACTUAL	BUDGETED	PROJECTED	ACTUAL
Actual number of hours spen control and doc prep	nt on imaging including quality	2912	2,200	2,200	764

To provide support services to all customer departments/offices including: purchasing, imaging, print shop, mail, reception, pool car scheduling, conference scheduling and office clerical support. This program supports the organizations "green" initiatives by managing the purchase and use of eco-friendly products, encouraging reduced usage of commodities and promoting "green-friendly" business practices.

PERFORMANCE	PERFORMANCE MEASUREMENT		2018-2019	2018-2019	3 MONTH
		ACTUAL	BUDGETED	PROJECTED	ACTUAL
OUTCOME:	EFFECTIVENESS:				
Print Shop will recommend, to requesting department or agency, cost savings alternatives on at least 8% of print shop requests received.	This will result in the suggestion of cost savings methods on copy jobs that are received in the print shop which would result in savings on copy costs.	0.10%	7.00%	1.00%	0.00%

Health Department





MISSION STATEMENT: The Scott County Health Department is committed to promoting, protecting and preserving the health of the community by providing leadership and direction as advocates for the individual, the family, the community and the environment we serve.

ACTIVITY/SERVICE:	Administration		DEPARTMENT:	Health/1000	
BUSINESS TYPE:	Foundation	RE	SIDENTS SERV	ED:	All Residents
BOARD GOAL:	Financially Responsible	FUND:	01 General	BUDGET:	\$1,579,376
	OUTPUTS	2017-2018 ACTUAL	2018-2019 BUDGETED	2018-2019 PROJECTED	3 MONTH ACTUAL
Annual Report		1	1	1	0
Minutes of the BOH Meetin	g	10	10	10	3
BOH Contact and Officer Ir	nformational Report	1	1	1	0
Number of grant contracts	awarded.	13	12	12	8
Number of subcontracts iss	sued.	8	7	7	5
Number of subcontracts iss	sued by funder guidelines.	8	7	7	5
Number of subcontractors.		4	3	3	4
Number of subcontractors	due for an annual review.	3	3	3	3
Number of subcontractors	that received an annual review.	3	3	3	0
Number of benefit eligible s	staff	N/A	42	42	44
Number of benefit eligible s (unduplicated)	staff participating in QI projects	N/A	17	17	0
Number of staff		N/A	54	54	54
Number of staff that comple continuing education.	ete department required 12 hours of	NA	54	54	5
Total number of consumers	s reached with education.	14560	12,017	12,017	5,597
Number of consumers receiving face-to-face educational information about physical, behavioral, environmental, social, economic or other issues affecting health.		1936	5,578	5,578	696
	eiving face-to-face education reporting ed will help them or someone else to	1865	5,299	5,299	658

PROGRAM DESCRIPTION:

lowa Code Ch. 137 requires each county maintain a Local Board of Health. One responsibility of the Board of Health is to assure compliance with grant requirements-programmatically and financially. Another is educate the community through a variety of methods including media, marketing venues, formal educational presentations, health fairs, training, etc.

PERFORMANCE MEASUREMENT		2017-2018 ACTUAL	2018-2019 BUDGETED	2018-2019 PROJECTED	3 MONTH ACTUAL
OUTCOME:	EFFECTIVENESS:				
Provide guidance, information and updates to Board of Health as required by Iowa Code Chapter 137.	Board of Health will meet at least six times per year as required by law.	10	10	10	3
Delivery of public health services through subcontract relationships with community partners.	Subcontracts will be issued according to funder guidelines.	100%	100%	100%	100%
Subcontractors will be educated and informed about the expectations of their subcontract.	Subcontractors will receive an annual programmatic review.	100%	100%	100%	0%
Establish a culture of quality within the Scott County Health Department.	Percent of benefit eligible staff participating in QI Projects (unduplicated).	N/A	40%	40%	0%
SCHD will support and retain a capable and qualified workforce.	Percent of staff that complete the department's expectation of 12 hours of continuing education.	N/A	100%	100%	9%
Scott County residents will be educated on issues affecting health.	Consumers receiving face-to- face education report that the information they received will help them or someone else to make healthy choices.	96%	95%	95%	95%

ACTIVITY/SERVICE:		nal Bite Rabies Risk Assessment and ommendations for Post Exposure ohylaxis				
BUSINESS TYPE:	Core	RE	SIDENTS SERVI	ED:	All Residents	
BOARD GOAL:	Great Place to Live	FUND:	01 General	BUDGET:	\$71,360	
	OUTPUTS	2017-2018	2018-2019	2018-2019	3 MONTH	
0019015		ACTUAL	BUDGETED	PROJECTED	ACTUAL	
Number of exposures that re	Number of exposures that required a rabies risk assessment.		206	206	73	
Number of exposures that re	eceived a rabies risk assessment.	207	202	202	73	
Number of exposures determined to be at risk for rabies that received a recommendation for rabies post-exposure prophylaxis.		207	202	202	73	
Number of health care providers notified of their patient's exposure and rabies recommendation.		52	48	48	11	
Number of health care providers sent a rabies treatment instruction sheet at the time of notification regarding their patient's exposure.		52	48	48	11	

Making recommendations for post-exposure prophylaxis treatment for individuals involved in animal bites or exposures.

PERFORMANCE	PERFORMANCE MEASUREMENT		2018-2019 BUDGETED	2018-2019 PROJECTED	3 MONTH ACTUAL
OUTCOME:	EFFECTIVENESS:				
Provide a determination of rabies risk exposure and recommendations.	Reported exposures will receive a rabies risk assessment.	100%	98%	98%	100%
Provide a determination of rabies risk exposure and recommendations.	Exposures determined to be at risk for rabies will have a recommendation for rabies post- exposure prophylaxis.	100%	100%	100%	100%
Health care providers will be informed about how to access rabies treatment.	Health care providers will be sent an instruction sheet on how to access rabies treatment at the time they are notified of their patient's bite/exposure.	100%	100%	100%	100%

ACTIVITY/SERVICE:	Childhood Lead Poisoning Preve	ntion	DEPARTMENT:	Health/2016	
BUSINESS TYPE: Core		RI	RESIDENTS SERVED:		
BOARD GOAL:	Great Place to Live	FUND:	01 General	BUDGET:	\$143,350
0	JTPUTS	2017-2018	2018-2019	2018-2019	3 MONTH
		ACTUAL	BUDGETED	PROJECTED	ACTUAL
Number of children with a cap than or equal to 15 ug/dl.	illary blood lead level of greater	14	18	18	2
	illary blood lead level of greater receive a venous confirmatory test.	14	18	18	2
Number of children who have greater than or equal to 15 ug	a confirmed blood lead level of /dl.	14	10	10	4
	a confirmed blood lead level of /dl who have a home nursing or	14	10	10	4
Number of children who have greater than or equal to 20 ug	a confirmed blood lead level of /dl.	7	4	4	2
Number of children who have a confirmed blood lead level of greater than or equal to 20 ug/dl who have a complete medical evaluation from a physician.		7	4	4	2
	estigations completed for children ead level of greater than or equal	6	9	9	3
	estigations completed, within IDPH ve a confirmed blood lead level of /dl.	6	9	9	3
Number of environmental inve who have two confirmed blood	estigations completed for children d lead levels of 15-19 ug/dl.	11	6	6	1
Number of environmental investigations completed, within IDPH timelines, for children who have two confirmed blood lead levels of 15-19 ug/dl.		11	6	6	1
Number of open lead properties.		24	16	16	24
Number of open lead propertie	es that receive a reinspection.	53	35	35	11
Number of open lead propertion every six months.	es that receive a reinspection	53	35	35	11
Number of lead presentations	given.	6	5	8	5

Provide childhood blood lead testing and case management of all lead poisoned children in Scott County. Conduct environmental health inspections and reinspections of properties where children with elevated blood lead levels live. SCC CH27, IAC 641, Chapter 67,69,70.

PERFORMANCE MEASUREMENT		2017-2018	2018-2019	2018-2019	3 MONTH
T ENT ONMANOE	MEAGOREMENT	ACTUAL	BUDGETED	PROJECTED	ACTUAL
OUTCOME:	EFFECTIVENESS:				
Children identified with blood lead levels greater than or equal to 10 micrograms per deciliter receive services as appropriate for the blood lead level.	Children with capillary blood lead levels greater than or equal to 15 ug/dl receive confirmatory venous blood lead measurements.	100%	100%	100%	100%
Children identified with blood lead levels greater than or equal to 10 micrograms per deciliter receive services as appropriate for the blood lead level.	Ensure children with confirmed blood lead levels greater than or equal to 15 ug/dl receive a home nursing or outreach visit.	100%	100%	100%	100%
Children identified with blood lead levels greater than or equal to 10 micrograms per deciliter receive services as appropriate for the blood lead level.	Ensure children with venous blood lead levels greater than or equal to 20 ug/dl receive a complete medical evaluation from a physician.	100%	100%	100%	100%
Assure that elevated blood lead inspections are conducted by certified elevated blood lead inspectors/risk assessors employed by or under contract with a certified elevated blood lead inspection agency.	Complete environmental investigations for children having a single venous blood lead level greater than or equal to 20 ug/dl according to required timelines.	100%	100%	100%	100%
Assure that elevated blood lead inspections are conducted by certified elevated blood lead inspectors/risk assessors employed by or under contract with a certified elevated blood lead inspection agency.	Complete environmental investigations of homes associated with children who have two venous blood lead levels of 15-19 ug/dl according to required timelines.	100%	100%	100%	100%
Ensure that lead-based paint hazards identified in dwelling units associated with an elevated blood lead child are corrected.	Ensure open lead inspections are re-inspected every six months.	100%	100%	100%	100%
Assure the provision of a public health education program about lead poisoning and the dangers of lead poisoning to children.	on lead poisoning will be given	120%	100%	100%	100%

ACTIVITY/SERVICE:	Communicable Disease		DEPARTMENT:	Health/2017	
BUSINESS TYPE:	Core	R	ESIDENTS SERVE	D:	All Residents
BOARD GOAL:	Great Place to Live	FUND:	01 General	BUDGET:	\$64,269
	OUTPUTS	2017-2018	2018-2019	2018-2019	3 MONTH
	0011013	ACTUAL	BUDGETED	PROJECTED	ACTUAL
Number of communicable	Number of communicable diseases reported.		1723	1723	364
Number of reported communicable diseases requiring investigation.		293	297	297	76
Number of reported comm according to IDPH timeline	unicable diseases investigated	293	297	297	76
Number of reported comm entered into IDSS.	unicable diseases required to be	able diseases required to be 293 297 297		297	76
•	unicable diseases required to be e entered within 3 business days.	293	294	294	76

Program to investigate and prevent the spread of communicable diseases and ensure proper treatment of disease. Also includes the investigation of food borne outbreaks. Ch 139 IAC

PERFORMANCE MEASUREMENT		2017-2018 ACTUAL	2018-2019 BUDGETED	2018-2019 PROJECTED	3 MONTH ACTUAL
OUTCOME:	EFFECTIVENESS:				
Stop or limit the spread of communicable diseases.	Initiate communicable disease investigations of reported diseases according to Iowa Department of Public Health guidelines.	100%	100%	100%	100%
Assure accurate and timely documentation of communicable diseases.	Cases requiring follow-up will be entered into IDSS (Iowa Disease Surveillance System) within 3 business days.	100%	100%	99%	100%

ACTIVITY/SERVICE:	Community Transformation		DEPARTMENT:	Health/2038	
BUSINESS TYPE:	Quality of Life	RI	ESIDENTS SERVE	D:	All Residents
BOARD GOAL:	Great Place to Live	FUND:	01 General	BUDGET:	\$13,992
	UTPUTS	2017-2018	2018-2019	2018-2019	3 MONTH
Ŭ		ACTUAL	BUDGETED	PROJECTED	ACTUAL
Number of worksites where a wellness assessment is completed.		7	5	5	1
Number of worksites that ma improvement identified in a v	de a policy or environmental vorkplace wellness assessment.	6	5	5	0
Number of communities whe assessment is completed.	re a community wellness	4	5	5	0
Number of communities whe improvement identified in a c implemented.	re a policy or environmental community wellness assessment is	4	5	5	0

Create environmental and systems changes at the community level that integrate public health, primary care, worksite and community initiatives to help prevent chronic disease through good nutrition and physical activity.

PERFORMANCE MEASUREMENT		2017-2018 ACTUAL	2018-2019 BUDGETED	2018-2019 PROJECTED	3 MONTH ACTUAL
OUTCOME:	EFFECTIVENESS:				
policy or environmental	Workplaces will implement policy or environmental changes to support employee health and wellness.	86%	100%	100%	0%
	CTG targeted communities will implement evidence based recommendations for policy or environmental change based upon assessment recommendations.	100%	100%	100%	NA

ACTIVITY/SERVICE:	Correctional Health		DEPARTMENT:	Health/2006	
BUSINESS TYPE:	Core	R	ESIDENTS SERVE	:D:	All Residents
BOARD GOAL:	Financially Responsible	FUND:	01 General	BUDGET:	\$1,467,033
OUTPUTS		2017-2018	2018-2019	2018-2019	3 MONTH
		ACTUAL	BUDGETED	PROJECTED	ACTUAL
Number of inmates in the jail greater than 14 days.		1259	1,338	1,338	368
Number of inmates in the jail greater than 14 days with a current health appraisal.		1244	1,325	1,325	368
Number of inmate health conta	acts.	29966	33,575	33,575	9,129
Number of inmate health contacts provided in the jail.		29686	31,896	31,896	9,038
Number of medical requests received.		8126	7,723	7,723	2,316
Number of medical requests re	esponded to within 48 hours.	8113	7,723	7,723	2,312

Provide needed medical care for all Scott County inmates 24 hours a day. Includes passing of medication, sick call, nursing assessments, health screenings and limited emergency care.

PERFORMANCE	PERFORMANCE MEASUREMENT		2018-2019 BUDGETED	2018-2019 PROJECTED	3 MONTH ACTUAL
OUTCOME:	EFFECTIVENESS:				
Inmates are screened for medical conditions that could impact jail operations.	Inmates who stay in the facility greater than 14 days will have a current health appraisal (within 1st 14 days or within 90 days of current incarceration date).	99%	99%	99%	100%
Medical care is provided in a cost-effective, secure environment.	Maintain inmate health contacts within the jail facility.	99%	99%	99%	99%
Assure timely response to inmate medical requests.	Medical requests are reviewed and responded to within 48 hours.	100%	100%	100%	100%

ACTIVITY/SERVICE:	Child Health Program		DEPARTMENT:	Health/2032	
BUSINESS TYPE:	Core	R	ESIDENTS SERVE	D:	All Residents
BOARD GOAL:	Great Place to Live	FUND:	01 General	BUDGET:	\$198,074
		2017-2018	2018-2019	2018-2019	3 MONTH
0	OUTPUTS		BUDGETED	PROJECTED	ACTUAL
Number of families who were	informed.	5155	5,416	5,416	955
Number of families who recei	ved an inform completion.	1935	2,245	2,245	402
Number of children in agency home.		837	900	900	887
Number of children with a me Department of Public Health.	dical home as defined by the Iowa	696	720	720	760

Promote health care for children from birth through age 21 through services that are family-centered, community based, collaborative, comprehensive, coordinated, culturally competent and developmentally appropriate.

PERFORMANCE MEASUREMENT		2017-2018 ACTUAL	2018-2019 BUDGETED	2018-2019 PROJECTED	3 MONTH ACTUAL
OUTCOME:	EFFECTIVENESS:				
Ensure Scott County families (children) are informed of the services available through the Early Periodic Screening Diagnosis and Treatment (EPSDT) Program.	Families will be contacted to ensure they are aware of the benefits available to them through the EPSDT program through the inform completion process.	38%	41%	41%	42%
Ensure EPSDT Program participants have a routine source of medical care.	Children in the EPSDT Program will have a medical home.	80%	80%	80%	86%

ACTIVITY/SERVICE:	Emergency Medical Services		DEPARTMENT:	Health/2007	
BUSINESS TYPE:	Core	RI	ESIDENTS SERVE	D:	All Residents
BOARD GOAL:	Great Place to Live	FUND:	01 General	BUDGET:	\$90,698
OUTPUTS		2017-2018	2018-2019	2018-2019	3 MONTH
		ACTUAL	BUDGETED	PROJECTED	ACTUAL
Number of ambulance services required to be licensed in Scott County.		7	7	7	7
Number of ambulance service applications delivered according to timelines.		7	7	7	3rd Qtr Activity
Number of ambulance service applications submitted according to timelines.		7	7	7	4th Qtr Activity
Number of ambulance service licenses issued prior to the expiration date of the current license.		7	7	7	4th Qtr Activity

Issuing licenses and defining boundaries according to County Code of Ordinances Chapter 28.

PERFORMANCE MEASUREMENT		2017-2018 ACTUAL	2018-2019 BUDGETED	2018-2019 PROJECTED	3 MONTH ACTUAL
OUTCOME:	EFFECTIVENESS:				
Provide licensure assistance to all ambulance services required to be licensed in Scott County.		100%	100%	100%	3rd Qtr Activity
Ensure prompt submission of applications.	Completed applications will be received at least 60 days prior to the requested effective date of the license.	100%	100%	100%	4th Qtr Activity
Ambulance licenses will be issued according to Scott County Code.	Licenses are issued to all ambulance services required to be licensed in Scott County prior to the expiration date of the current license.	100%	100%	100%	4th Qtr Activity

ACTIVITY/SERVICE:	Employee Health		DEPARTMENT:	Health/2019	
BUSINESS TYPE:	Foundation	R	ESIDENTS SERVE	D:	All Residents
BOARD GOAL:	Performing Organization	FUND:	01 General	BUDGET:	\$43,072
	OUTPUTS	2017-2018	2018-2019	2018-2019	3 MONTH
		ACTUAL	BUDGETED	PROJECTED	ACTUAL
Number of employees eligibl	le to receive annual hearing tests.	162	159	159	10
Number of employees who r sign a waiver.	eceive their annual hearing test or	162	159	159	10
Number of employees eligibl	le for Hepatitis B vaccine.	29	20	20	10
	le for Hepatitis B vaccine who d a titer drawn, produced record of a n 3 weeks of their start date.	29	19	19	10
Number of eligible new empl pathogen training.	loyees who received blood borne	25	20	20	10
Number of eligible new employees who received blood borne pathogen training within 3 weeks of their start date.		25	19	19	10
Number of employees eligibl pathogen training.	le to receive annual blood borne	257	250	250	257
Number of eligible employee pathogen training.	es who receive annual blood borne	257	250	250	0
Number of employees eligibl receive a pre-employment pl	le for tuberculosis screening who hysical.	25	18	18	8
	le for tuberculosis screening who hysical that includes a tuberculosis	25	18	18	8
Number of employees eligible for tuberculosis screening who receive a booster screening within four weeks of their pre- employment screening.		25	17	17	8
Number of employees eligibl training.	le to receive annual tuberculosis	257	250	250	257
Number of eligible employee training.	es who receive annual tuberculosis	257	250	250	0

Tuberculosis testing, Hepatitis B vaccinations, Hearing and Blood borne Pathogen education, CPR trainings, Hearing screenings, etc for all Scott County employees that meet risk criteria as outlined by OSHA. Assistance for jail medical staff is used to complete services provided to Correctional staff. (OSHA 1910.1020)

PERFORMANCE MEASUREMENT		2017-2018	2018-2019	2018-2019	3 MONTH
		ACTUAL	BUDGETED	PROJECTED	ACTUAL
OUTCOME:	EFFECTIVENESS:				
Minimize employee risk for work related hearing loss.	Eligible employees will receive their hearing test or sign a waiver annually.	100%	100%	100%	100%
Minimize the risk of workplace exposure to blood borne pathogens.	Eligible employees will receive Hepatitis B vaccination, have titer drawn, produce record of a titer or sign a waiver of vaccination or titer within 3 weeks of their start date.	100%	95%	95%	100%
Minimize the risk of workplace exposure to blood borne pathogens.	Eligible new employees will receive blood borne pathogen education within 3 weeks of their start date.	100%	95%	95%	100%
Minimize the risk of workplace exposure to blood borne pathogens.	Eligible employees will receive blood borne pathogen education annually.	100%	100%	100%	0%
Early identification of employees for possible exposure to tuberculosis.	Eligible new hires will be screened for tuberculosis during pre-employment physical.	100%	100%	100%	100%
Early identification of employees for possible exposure to tuberculosis.	Eligible new employees will receive a booster screening for tuberculosis within four weeks of their initial screen.	100%	94%	94%	100%
Early identification of employees for possible exposure to tuberculosis.	Eligible employees will receive tuberculosis education annually.	100%	100%	100%	0%

ACTIVITY/SERVICE:	Food Establishment Licensing a	nd Inspection	DEPARTMENT:	Health/2040	
BUSINESS TYPE:	Core	R	ESIDENTS SERVE	D:	All Residents
BOARD GOAL:	Performing Organization	FUND:	01 General	BUDGET:	\$374,843
	PUTS	2017-2018	2018-2019	2018-2019	3 MONTH
001	FUIS	ACTUAL	BUDGETED	PROJECTED	ACTUAL
Number of inspections required		1100	1535	1253	1253
Number of inspections complete	ed.	1176	1535	1253	154
Number of inspections with criti	cal violations noted.	709	575	575	74
Number of critical violation reins	spections completed.	665	575	575	74
Number of critical violation reins days of the initial inspection.	spections completed within 10	641	518	518	70
Number of inspections with non	-critical violations noted.	464	375	375	59
Number of non-critical violation	reinspections completed.	432	375	375	59
Number of non-critical violation 90 days of the initial inspection.	reinspections completed within	429	338	338	59
Number of complaints received		103	80	80	21
Number of complaints investiga Procedure timelines.	ted according to Nuisance	103	80	80	21
Number of complaints investigation	ted that are justified.	45	30	30	7
Number of temporary vendors v operate.	vho submit an application to	601	330	330	109
Number of temporary vendors li event.	censed to operate prior to the	601	327	327	105

28E Agreement with the Iowa Department of Inspections and Appeals to regulate establishments that prepare and sell food for human consumption on or off their premise. SCHD licenses and inspects food service establishments, retail food establishments, home food establishments, warehouses, mobile food carts, farmers' markets, temporary events. Department of Inspection and Appeals, IAC 481 Chapter 30 Food and Consumer Safety.

		2017-2018	2018-2019	2018-2019	3 MONTH
PERFORMANCE	MEASUREMENT	ACTUAL	BUDGETED	PROJECTED	ACTUAL
OUTCOME:	EFFECTIVENESS:				
Meet SCHD's contract obligations with the Iowa Department of Inspections and Appeals.	Food Establishment inspections will be completed annually.	107%	100%	100%	12%
Ensure compliance with the food code.	Critical violation reinspections will be completed within 10 days of the date of inspection.	90%	90%	90%	95%
Ensure compliance with the food code.	Non-critical violation reinspections will be completed within 90 days of the date of inspection.	93%	90%	90%	100%
Ensure compliance with the food code.	Complaints will be investigated to determine whether justified within timelines established in the Nuisance Procedure.	100%	100%	100%	100%
Temporary vendors will be conditionally approved and licensed based on their application.	Temporary vendors will have their license to operate in place prior to the event.	100%	99%	99%	96%

ACTIVITY/SERVICE:	hawk-i		DEPARTMENT:	Health/2035	
BUSINESS TYPE:	Quality of Life	RI	ESIDENTS SERVE	D:	All Residents
BOARD GOAL:	Great Place to Live	FUND:	01 General	BUDGET:	\$19,910
OUT	PUTS	2017-2018	2018-2019	2018-2019	3 MONTH
		ACTUAL	BUDGETED	PROJECTED	ACTUAL
Number of schools targeted to p to access and refer to the hawk	0 0	62	62	62	62
Number of schools where outreare refer to the hawk-i Program is	ach regarding how to access and provided.	184	62	62	30
Number of medical provider offi regarding how to access and re	ces targeted to provide outreach fer to the hawk-i Program.	60	60	60	60
Number of medical providers of how to access and refer to the <i>I</i>		99	60	60	4
Number of dental provider office regarding how to access and re	0	54	80	80	54
Number of dental providers offic how to access and refer to the <i>I</i>	• •	114	80	80	29
Number of faith-based organiza outreach regarding how to acce Program.		10	60	60	10
Number of faith-based organiza how to access and refer to the <i>I</i>	0 0	69	60	60	0

hawk-i Outreach is a program for enrolling uninsured children in health care coverage. The Department of Human Services contracts with the Iowa Department of Public Health and its Child Health agencies to provide this statewide community-based grassroots outreach program.

PERFORMANCE	MEASUREMENT	2017-2018 ACTUAL	2018-2019 BUDGETED	2018-2019 PROJECTED	3 MONTH ACTUAL
OUTCOME:	EFFECTIVENESS:				
School personnel will understand the hawk-i Program and how to link families to enrollment assistance.	Schools will be contacted according to grant action plans.	297%	100%	100%	47%
Medical provider office personnel will understand the hawk-i Program and how to link families to enrollment assistance.	Medical provider offices will be contacted according to grant action plans.	165%	100%	100%	7%
Dental provider office personnel will understand the hawk-i Program and how to link families to enrollment assistance.	Dental provider offices will be contacted according to grant action plans.	211%	100%	100%	54%
Faith-based organization personnel will understand the hawk-i Program and how to link families to enrollment assistance.	Faith-based organizations will be contacted according to grant action plans.	690%	100%	100%	0%

ACTIVITY/SERVICE:	Healthy Child Care Iowa		DEPARTMENT:	Health/2022	
BUSINESS TYPE:	Quality of Life	RI	ESIDENTS SERVE	D:	All Residents
BOARD GOAL:	Great Place to Live	FUND:	01 General	BUDGET:	\$117,342
	OUTPUTS	2017-2018	2018-2019	2018-2019	3 MONTH
		ACTUAL	BUDGETED	PROJECTED	ACTUAL
Number of technical assistar	nce requests received from centers.	265	280	280	78
Number of technical assistar care homes.	nce requests received from child	68	59	59	18
Number of technical assistan responded to.	nce requests from centers	265	280	280	78
Number of technical assistar responded to.	nce requests from day care homes	68	59	59	18
Number of technical assistar resolved.	nce requests from centers that are	265	277	277	78
Number of technical assistance requests from child care homes that are resolved.		68	57	57	18
Number of child care provide	ers who attend training.	100	110	110	19
	ers who attend training and report the information that will help them to ar and healthier.	96	105	105	19

Provide education to child care providers regarding health and safety issues to ensure safe and healthy issues

DEDEODMANCE	PERFORMANCE MEASUREMENT		2018-2019	2018-2019	3 MONTH
FERFORMANCE		ACTUAL	BUDGETED	PROJECTED	ACTUAL
OUTCOME:	EFFECTIVENESS:				
Safe, healthy child care environments for all children, including those with special health needs.	Technical assistance requests from centers are responded to.	100%	100%	100%	100%
Safe, healthy child care environments for all children, including those with special health needs.	Technical assistance requests from day care homes are responded to.	100%	100%	100%	100%
Safe, healthy child care environments for all children, including those with special health needs.	Technical assistance requests from centers are resolved.	100%	99%	99%	100%
Safe, healthy child care environments for all children, including those with special health needs.	Technical assistance requests from day care homes are resolved.	100%	96%	96%	100%
Safe, healthy child care environments for all children, including those with special health needs.	Child care providers attending trainings report that the training will enable them to make their home/center/ preschool safer and healthier.	96%	95%	95%	100%

ACTIVITY/SERVICE:	Hotel/Motel Program		DEPARTMENT: Health/2042			
BUSINESS TYPE:	Core	R	ESIDENTS SERVE	D:	All Residents	
BOARD GOAL:	Performing Organization	FUND:	01 General	BUDGET:	\$4,747	
	OUTPUTS	2017-2018	2018-2019	2018-2019	3 MONTH	
	001-013	ACTUAL	BUDGETED	PROJECTED	ACTUAL	
Number of licensed hotels/	motels.	38	40	40	41	
Number of licensed hotels/	motels requiring inspection.	17	18	18	21	
Number of licensed hotels/motels inspected by June 30.		17	18	18	2nd Qtr Activity	
Number of inspected hotels	motels with violations.	12	3	3	NA	
Number of inspected hotels	motels with violations reinspected.	12	3	3	NA	
Number of inspected hotels within 30 days of the inspec	motels with violations reinspected ction.	12	3	3	NA	
Number of complaints received.		14	25	25	4	
Number of complaints invest Procedure timelines.	stigated according to Nuisance	14	25	25	4	
Number of complaints invest	stigated that are justified.	6	12	12	3	

License and inspect hotels/motels to assure code compliance. Department of Inspections and Appeals, IAC 481, Chapter 37 Hotel and Motel Inspections.

PERFORMANCE MEASUREMENT		2017-2018 ACTUAL	2018-2019 BUDGETED	2018-2019 PROJECTED	3 MONTH ACTUAL
OUTCOME:	EFFECTIVENESS:				
Assure compliance with Iowa Administrative Code.	Licensed hotels/motels will have an inspection completed by June 30 according to the bi- yearly schedule.	100%	100%	100%	2nd Qtr Activity
Assure compliance with Iowa Administrative Code.	Licensed hotels/motels with identified violations will be reinspected within 30 days.	100%	100%	100%	2nd Qtr Activity
Assure compliance with Iowa Administrative Code.	Complaints will be investigated to determine whether justified within timelines established in the Nuisance Procedure.	100%	100%	100%	100%

ACTIVITY/SERVICE:	Immunization		DEPARTMENT:	Health/2024	
BUSINESS TYPE:	Core	RI	ESIDENTS SERVE	D:	All Residents
BOARD GOAL:	Great Place to Live	FUND:	01 General	BUDGET:	\$213,363
	OUTPUTS	2017-2018	2018-2019	2018-2019	3 MONTH
	5019015	ACTUAL	BUDGETED	PROJECTED	ACTUAL
Number of two year olds see	en at the SCHD clinic.	76	56	56	3rd Qtr Activity
Number of two year olds seen at the SCHD clinic who are up-to- date with their vaccinations.		73	42	42	3rd Qtr Activity
Number of doses of vaccine	shipped to SCHD.	5603	4,397	4,397	1,347
Number of doses of vaccine	wasted.	4	7	7	2
Number of school immuniza	tion records audited.	29555	29,947	29,947	2nd Qtr Activity
Number of school immuniza	tion records up-to-date.	29751	29,641	29,641	2nd Qtr Activity
Number of preschool and ch audited.	nild care center immunization records	6180	5,644	5,644	2nd Qtr Activity
Number of preschool and ch up-to-date.	nild care center immunization records	6086	5,531	5,531	2nd Qtr Activity

Immunizations are provided to children birth through 18 years of age, in Scott County, who qualify for the federal Vaccine for Children (VFC) program as provider of last resort. IAC 641 Chapter 7. Program also includes an immunization record audit of all children enrolled in an elementary, intermediate, or secondary school in Scott County. An immunization record audit of all licensed preschool/child care facilities in Scott County is also completed. IAC 641 Chapter 7

PERFORMANCE	PERFORMANCE MEASUREMENT		2018-2019 BUDGETED	2018-2019 PROJECTED	3 MONTH ACTUAL
OUTCOME:	EFFECTIVENESS:				
Assure that clients seen at the Scott County Health Department receive the appropriate vaccinations.	Two year olds seen at the Scott County Health Department are up-to-date with their vaccinations.	96%	75%	75%	3rd Qtr Activity
Assure that vaccine is used efficiently.	Vaccine wastage as reported by the Iowa Department of Public Health will not exceed contract guidelines of 5%.	0.07%	0.16%	0.16%	0.15%
Assure that all schools, preschools and child care centers have up-to-date immunization records.	School records will show up-to- date immunizations.	99.3%	99.0%	99.0%	2nd Qtr Activity
Assure that all schools, preschools and child care centers have up-to-date immunization records.	Preschool and child care center records will show up-to-date immunizations.	98.5%	98.0%	98.0%	2nd Qtr Activity

ACTIVITY/SERVICE:	Injury Prevention		DEPARTMENT:	Health/2008	
BUSINESS TYPE:	Quality of Life	R	ESIDENTS SERVE	D:	All Residents
BOARD GOAL:	Great Place to Live	FUND:	01 General	BUDGET:	\$8,940
OUTPUTS		2017-2018	2018-2019	2018-2019	3 MONTH
	0012013	ACTUAL	BUDGETED	PROJECTED	ACTUAL
Number of community-base events.	d injury prevention meetings and	13	12	12	3
Number of community-base events with a SCHD staff m	d injury prevention meetings and ember in attendance.	13	12	12	3

Partner with community agencies to identify, assess, and reduce the leading causes of unintentional injuries in Scott County.

PERFORMANCE MEASUREMENT		2017-2018 ACTUAL	2018-2019 BUDGETED	2018-2019 PROJECTED	3 MONTH ACTUAL
OUTCOME:	EFFECTIVENESS:				
Assure a visible presence for the Scott County Health Department at community- based injury prevention initiatives.	A SCHD staff member will be present at community-based injury prevention meetings and events. (Safe Kids/Safe Communities, Senior Fall Prevention, CARS)	100%	100%	100%	100%

ACTIVITY/SERVICE:	I-Smile Dental Home Project		DEPARTMENT:	Health/2036	
BUSINESS TYPE: Core		RESIDENTS SERVED:			All Residents
BOARD GOAL:	Great Place to Live	FUND:	01 General	BUDGET:	\$194,111
OUTPUTS		2017-2018	2018-2019	2018-2019	3 MONTH
		ACTUAL	BUDGETED	PROJECTED	ACTUAL
Number of practicing dentists in Scott County.		110	115	115	109
Number of practicing dentists in Scott County accepting Medicaid enrolled children as clients.		22	35	35	25
Number of practicing dentists in Scott County accepting Medicaid enrolled children as clients only with an I-Smile referral and/or accepting dental vouchers.		22	29	29	37
Number of children in agency home.		837	900	900	887
Number of children with a dental home as defined by the Iowa Department of Public Health.		371	495	495	439
Number of kindergarten students.		2208	2,223	2,223	3rd/4th Qtr Activity
Number of kindergarten students with a completed Certificate of Dental Screening.		2198	2,201	2,201	3rd/4th Qtr Activity
Number of ninth grade students.		2270	2,268	2,268	3rd/4th Qtr Activity
Number of ninth grade students with a completed Certificate of Dental Screening.		1839	2,041	2,041	3rd/4th Qtr Activity

Assure dental services are made available to uninsured/underinsured children in Scott County.

PERFORMANCE MEASUREMENT		2017-2018 ACTUAL	2018-2019 BUDGETED	2018-2019 PROJECTED	3 MONTH ACTUAL
OUTCOME:	EFFECTIVENESS:				
Assure a routine source of dental care for Medicaid enrolled children in Scott County.	Scott County practicing dentists who are accepting Medicaid enrolled children into their practice.	20%	30%	30%	23%
Assure access to dental care for Medicaid enrolled children in Scott County.	Scott County practicing dentists who are accepting Medicaid enrolled children into their practice by I-Smile referral only.	20%	25%	25%	34%
Ensure EPSDT Program participants have a routine source of dental care.	Children in the EPSDT Program will have a dental home.	41%	55%	55%	49%
Assure compliance with Iowa's Dental Screening Mandate.	Students entering kindergarten will have a valid Certificate of Dental Screening.	99.5%	99%	99%	3rd/4th Qtr Activity
Assure compliance with Iowa's Dental Screening Mandate.	Students entering ninth grade will have a valid Certificate of Dental Screening.	81%	90%	90%	3rd/4th Qtr Activity

ACTIVITY/SERVICE:	Medical Examiner		DEPARTMENT:	Health/2001	
BUSINESS TYPE:	Core	Core RESIDENTS SERVED:		D:	All Residents
BOARD GOAL:	Performing Organization	FUND:	01 General	BUDGET:	\$367,865
OUTPUTS		2017-2018	2018-2019	2018-2019	3 MONTH
		ACTUAL	BUDGETED	PROJECTED	ACTUAL
Number of deaths in Scott County.		1787	1679	1679	389
Number of deaths in Scott County deemed a Medical Examiner case.		296	270	270	30
Number of Medical Examiner cases with a cause and manner of death determined.		296	270	270	30

Activities associated with monitoring the medical examiner and the required autopsy-associated expenses and activities relevant to the determination of causes and manners of death. Iowa Code 331.801-805 as well as the Iowa Administrative Rules 641-126 and 127 govern county medical examiner activities.

PERFORMANCE MEASUREMENT		2017-2018	2018-2019	2018-2019	3 MONTH
		ACTUAL	BUDGETED	PROJECTED	ACTUAL
OUTCOME:	EFFECTIVENESS:				
Deaths which are deemed to potentially affect the public interest will be investigated according to Iowa Code.	Cause and manner of death for medical examiner cases will be determined by the medical examiner.	100%	100%	100%	100%

ACTIVITY/SERVICE:	Mosquito Surveillance	DEPARTMENT: Healt		Health/2043	
BUSINESS TYPE:	Quality of Life	RESIDENTS SERVED:		All Residents	
BOARD GOAL:	Great Place to Live	FUND: 01 General BUDGET:		\$4,487	
OUTPUTS		2017-2018	2018-2019	2018-2019	3 MONTH
		ACTUAL	BUDGETED	PROJECTED	ACTUAL
Number of weeks in arboviral disease surveillance season.		18	18	18	13
Number of weeks in arboviral disease surveillance season where mosquitoes are collected every week day and sent to ISU.		18	18	18	13

Trap mosquitoes for testing of West Nile Virus and various types of encephalitis. Tend to sentinel chickens and draw blood for testing of West Nile and encephalitis. Supports communicable disease program.

PERFORMANCE MEASUREMENT		2017-2018 ACTUAL	2018-2019 BUDGETED	2018-2019 PROJECTED	3 MONTH ACTUAL
OUTCOME:	EFFECTIVENESS:				
Conduct environmental surveillance of mosquitoes in order to detect the presence of arboviruses to help target prevention and control messages.	Mosquitoes are collected from the New Jersey light traps every week day during arboviral disease surveillance season and the mosquitoes are sent weekly to lowa State University for speciation.	100%	100%	100%	100%

ACTIVITY/SERVICE:	Non-Public Health Nursing		DEPARTMENT:	Health/2026	
BUSINESS TYPE:	Quality of Life	RI	ESIDENTS SERVE	D:	All Residents
BOARD GOAL:	Great Place to Live	FUND:	01 General	BUDGET:	\$76,595
OUTPUTS		2017-2018	2018-2019	2018-2019	3 MONTH
		ACTUAL	BUDGETED	PROJECTED	ACTUAL
Number of students identified with a deficit through a school- based screening.		27	61	61	2nd Qtr Activity
Number of students identified with a deficit through a school- based screening who receive a referral.		27	61	61	2nd Qtr Activity
Number of requests for direct services received.		235	145	145	41
Number of direct services pro	ovided based upon request.	235	145	145	41

Primary responsibility for school health services provided within the non-public schools in Scott County. There are currently 12 non-public schools in Scott County with approximately 2,900 students. Time is spent assisting the schools with activities such as performing vision and hearing screenings; coordinating school health records; preparing for State of Iowa required immunization and dental audits; assisting with the development of individualized education plans (IEPs) for children with special health needs; as well as meeting the education and training needs of staff through medication administration training.

PERFORMANCE MEASUREMENT		2017-2018 ACTUAL	2018-2019 BUDGETED	2018-2019 PROJECTED	3 MONTH ACTUAL
OUTCOME:	EFFECTIVENESS:				
Deficits that affect school learning will be identified.	Students identified with a deficit through a school-based screening will receive a referral.	100%	100%	100%	2nd Qtr Activity
Provide direct services for each school as requested.	Requests for direct services will be provided.	100%	100%	100%	100%

ACTIVITY/SERVICE:	Onsite Wastewater Program		DEPARTMENT:	Health/2044	
BUSINESS TYPE:	Core	R	ESIDENTS SERVE	D:	All Residents
BOARD GOAL:	Performing Organization	FUND:	01 General	BUDGET:	\$137,570
0		2017-2018	2018-2019	2018-2019	3 MONTH
OUTPUTS		ACTUAL	BUDGETED	PROJECTED	ACTUAL
Number of septic systems ins	stalled.	107	130	130	30
Number of septic systems installed which meet initial system recommendations.		107	129	129	30
Number of sand filter septic system requiring inspection.		1,330	1,340	1,340	1,330
Number of sand filter septic s	ystem inspected annually.	1,303	1,340	1,340	217
Number of septic samples co systems.	llected from sand filter septic	176	215	215	18
Number of complaints receive	ed.	9	11	11	4
Number of complaints investig	gated.	9	11	11	4
Number of complaints investigated within working 5 days.		9	11	11	4
Number of complaints investig	gated that are justified.	7	8	8	3

Providing code enforcement and consultation services for the design, construction, and maintenance of septic systems for private residences and commercial operations. Collect effluent samples from sewage systems which are designed to discharge effluent onto the surface of the ground or into a waterway. Scott County Code, Chapter 23 entitled Private Sewage Disposal System.

PERFORMANCE MEASUREMENT		2017-2018 ACTUAL	2018-2019 BUDGETED	2018-2019 PROJECTED	3 MONTH ACTUAL
OUTCOME:	EFFECTIVENESS:				
	Approved installations will meet initial system recommendations.	100%	99%	99%	100%
Assure the safe functioning of septic systems.	Sand filter septic systems will be inspected annually by June 30.	98%	100%	100%	16%
Assure the safe functioning of septic systems.	Complaints will be investigated within 5 working days of the complaint.	100%	100%	100%	100%

ACTIVITY/SERVICE:	Public Health Nuisance		DEPARTMENT:	Health/2047	
BUSINESS TYPE:	Core	R	ESIDENTS SERVE	D:	All Residents
BOARD GOAL:	Great Place to Live	FUND:	01 General	BUDGET:	\$66,207
OUTPUTS		2017-2018	2018-2019	2018-2019	3 MONTH
		ACTUAL	BUDGETED	PROJECTED	ACTUAL
Number of complaints recei	ved.	42	63	63	13
Number of complaints justif	ied.	19	38	38	11
Number of justified complai	nts resolved.	19	36	36	4
Number of justified complaints requiring legal enforcement.		0	2	2	0
Number of justified complain were resolved.	nts requiring legal enforcement that	0	2	2	0

Respond to public health nuisance requests from the general public. Scott County Code, Chapter 25 entitled Public Health Nuisance.

PERFORMANCE MEASUREMENT		2017-2018 ACTUAL	2018-2019 BUDGETED	2018-2019 PROJECTED	3 MONTH ACTUAL
OUTCOME:	EFFECTIVENESS:				
Ensure compliance with state, county and city codes and ordinances.	Justified complaints will be resolved.	100%	95%	95%	36%
Ensure compliance with state, county and city codes and ordinances.	Justified complaints requiring legal enforcement will be resolved.	NA	100%	100%	NA

ACTIVITY/SERVICE:	Public Health Preparedness		DEPARTMENT:	Health/2009	
BUSINESS TYPE:	Quality of Life	RI	ESIDENTS SERVE	D:	All Residents
BOARD GOAL:	Great Place to Live	FUND:	01 General	BUDGET:	\$153,896
	OUTBUTS	2017-2018	2018-2019	2018-2019	3 MONTH
OUTPUTS		ACTUAL	BUDGETED	PROJECTED	ACTUAL
Number of drills/exercises held.		5	6	6	1
Number of after action reports completed.		5	6	6	1
Number of employees.		41	41	41	52
Number of employees with position appropriate NIMS training.		41	41	41	48
Number of newly hired emp	loyees.	2	2	2	1
Number of newly hired employees who provide documentation of completion of position appropriate NIMS training.		2	2	2	1

Keep up to date information in case of response to a public health emergency. Develop plans, policies and procedures to handle public health emergencies.

PERFORMANCE MEASUREMENT		2017-2018 ACTUAL	2018-2019 BUDGETED	2018-2019 PROJECTED	3 MONTH ACTUAL
OUTCOME:	EFFECTIVENESS:				
Assure efficient response to public health emergencies.	Department will participate in two emergency response drills or exercises annually.	100%	100%	100%	100%
Assure efficient response to public health emergencies.	Existing employees have completed position appropriate NIMS training.	100%	100%	100%	92%
Assure efficient response to public health emergencies.	Newly hired employees will provide documentation of completion of position appropriate NIMS training by the end of their 6 MONTH probation period.	100%	100%	100%	100%

ACTIVITY/SERVICE:	Recycling		DEPARTMENT:	Health/2048	
BUSINESS TYPE:	Quality of Life	R	RESIDENTS SERVED:		All Residents
BOARD GOAL:	Great Place to Live	FUND:	01 General	BUDGET:	\$81,452
OUTPUTS		2017-2018	2018-2019	2018-2019	3 MONTH
	001-013	ACTUAL	BUDGETED	PROJECTED	ACTUAL
Number of tons of recyclab	le material collected.	569.44	537.39	537.39	153.3
Number of tons of recyclable material collected during the same time period in previous fiscal year.		537.39	537.39	537.39	128.05

Provide recycling services for unincorporated Scott County.

DEDEODMANCE	PERFORMANCE MEASUREMENT		2018-2019	2018-2019	3 MONTH
		ACTUAL	BUDGETED	PROJECTED	ACTUAL
OUTCOME:	EFFECTIVENESS:				
Assure the use and efficiency of recycling sites to divert recyclable material from the landfill.	Volume of recyclable material collected, as measured in tons, will meet or exceed amount of material collected during previous fiscal year.	6%	0%	0%	16%

ACTIVITY/SERVICE:	Septic Tank Pumper		DEPARTMENT:	Health/2059	
BUSINESS TYPE:	Core	RI	ESIDENTS SERVE	D:	All Residents
BOARD GOAL:	Performing Organization	FUND:	FUND: 01 General BUDGET:		
OUTPUTS		2017-2018	2018-2019	2018-2019	3 MONTH
	0012013	ACTUAL	BUDGETED	PROJECTED	ACTUAL
Number of septic tank clear	ners servicing Scott County.	9	9	9	9
Number of annual septic tank cleaner inspections of equipment, records and land application sites (if applicable) completed.		9	9	9	4th Qtr Activity

Contract with the Iowa Department of Natural Resources for inspection of commercial septic tank cleaners' equipment and land disposal sites according to Iowa Code 455B.172 and under Iowa Administrative Code 567 - Chapter 68.

PERFORMANCE MEASUREMENT		2017-2018	2018-2019	2018-2019	3 MONTH
		ACTUAL	BUDGETED	PROJECTED	ACTUAL
OUTCOME:	EFFECTIVENESS:				
Control the danger to public health, safety and welfare from the unauthorized pumping, transport, and application of septic waste.	Individuals that clean septic tanks, transport any septic waste, and land apply septic waste will operate according to lowa Code.	100%	100%	100%	4th Qtr Activity

ACTIVITY/SERVICE:	Solid Waste Hauler Program		DEPARTMENT:	Health/2049	
BUSINESS TYPE:	Core	R	ESIDENTS SERVE	D:	All Residents
BOARD GOAL:	Performing Organization	FUND:	01 General	BUDGET:	\$1,982
OUTPUTS		2017-2018	2018-2019	2018-2019	3 MONTH
00	1F015	ACTUAL	BUDGETED	PROJECTED	ACTUAL
Number of individuals that colle the Scott County Landfill.	ect and transport solid waste to	ACTOAL DEDUCTED TROSECTED 159 160 160		160	154
Number of individuals that colle the Scott County Landfill that a	ect and transport solid waste to ire permitted.	159	160	160	0

Establish permits, requirements, and violation penalties to promote the proper transportation and disposal of solid waste. Scott County Code Chapter 32 Waste haulers.

PERFORMANCE MEASUREMENT		2017-2018 ACTUAL	2018-2019 BUDGETED	2018-2019 PROJECTED	3 MONTH ACTUAL
OUTCOME:	EFFECTIVENESS:	ACTUAL	BODGETED	FROJECTED	ACTUAL
Control the danger to public health, safety and welfare from the unauthorized disposal/disposition of solid waste.	Individuals that collect and transport any solid waste to the Scott County Landfill will be permitted according to Scott County Code.	100%	100%	100%	3rd/4th Qtr Activity

ACTIVITY/SERVICE:	STD/HIV Program		DEPARTMENT:	Health/2028	
BUSINESS TYPE:	Quality of Life	R	ESIDENTS SERVE	D:	All Residents
BOARD GOAL:	Great Place to Live	FUND:	01 General	BUDGET:	\$623,734
	OUTPUTS	2017-2018	2018-2019	2018-2019	3 MONTH
	0017013	ACTUAL	BUDGETED	PROJECTED	ACTUAL
	resent to the Health Department for any I information, risk reduction, results,	1341	1,397	1,397	315
Number of people who pr	resent for STD/HIV services.	1087	1,162	1,162	257
Number of people who re	eceive STD/HIV services.	1037	1,104	1,104	254
Number of clients positive	e for STD/HIV.	1247	1,110	1,110	348
Number of clients positive for STD/HIV requiring an interview.		236	199	199	106
Number of clients positive	e for STD/HIV who are interviewed.	213	185	185	99
Number of partners (cont	acts) identified.	257	287	287	111
Reported cases of gonor	rhea, chlamydia and syphilis treated.	1242	1,106	1,106	347
Reported cases of gonori according to treatment gu	rhea, chlamydia and syphilis treated uidelines.	1228	1,084	1,084	347
Number of gonorrhea tes	ts completed at SCHD.	592	582	582	13
Number of results of gonorrhea tests from SHL that match SCHD results.		591	570	570	12
Number lab proficiency te	ests interpreted.	15	15	15	0
Number of lab proficiency	y tests interpreted correctly.	14	14	14	0

Provide counseling, testing, diagnosis, treatment, referral and partner notification for STDs. Provide Hepatitis A and/or B and the HPV vaccine to clients. Provide HIV counseling, testing, and referral. Provide HIV partner counseling, testing and referral services. Requested HIV/STD screening is provided to Scott County jail inmates by the correctional health staff and at the juvenile detention center by the clinical services staff following the IDPH screening guidelines. IAC 641 Chapters 139A and 141A

PERFORMANCE	PERFORMANCE MEASUREMENT		2018-2019 BUDGETED	2018-2019 PROJECTED	3 MONTH ACTUAL
OUTCOME:	EFFECTIVENESS:				
Contacts (partners) to persons positive will be identified, tested and treated for an STD in order to stop the spread of STDS.	Positive clients will be interviewed.	95%	93%	93%	93%
Ensure that persons diagnosed with gonorrhea, Chlamydia and syphilis are properly treated.	Reported cases of gonorrhea, Chlamydia, and syphilis will be treated according to guidelines.	99%	99%	99%	100%
Ensure accurate lab testing and analysis.	Onsite gonorrhea results will match the State Hygienic Laboratory (SHL) results.	100%	98%	98%	92%
Ensure accurate lab testing and analysis.	Proficiency tests will be interpreted correctly.	93%	93%	93%	0%

ACTIVITY/SERVICE:	Swimming Pool/Spa Inspection I	Program	DEPARTMENT:	Health/2050	
BUSINESS TYPE:	Core	RI	ESIDENTS SERVE	D:	All Residents
BOARD GOAL:	Performing Organization	FUND:	01 General	BUDGET:	\$67,913
0	UTPUTS	2017-2018	2018-2019	2018-2019	3 MONTH
0	01F013	ACTUAL	BUDGETED	PROJECTED	ACTUAL
Number of seasonal pools an	nd spas requiring inspection.	58	50	58	58
Number of seasonal pools an	nd spas inspected by June 15.	58	50	58	4th Qtr Activity
Number of year-round pools a	and spas requiring inspection.	87	80	88	88
Number of year-round pools and spas inspected by June 30.		87	80	80	17
Number of swimming pools/s	pas with violations.	134	124	124	11
Number of inspected swimmi reinspected.	ng pools/spas with violations	134	124	124	3
Number of inspected swimmi reinspected within 30 days of		126	123	123	0
Number of complaints received.		1	6	6	3
Number of complaints investigated according to Nuisance Procedure timelines.		1	6	6	3
Number of complaints investi	gated that are justified.	0	4	4	2

Memorandum of Understanding with the Iowa Department of Public Health for Annual Comprehensive Pool/Spa Inspections. Iowa Department of Public Health IAC 641, Chapter 15 entitled Swimming Pools and Spas.

PERFORMANCE MEASUREMENT		2017-2018 ACTUAL	2018-2019 BUDGETED	2018-2019 PROJECTED	3 MONTH ACTUAL
OUTCOME:	EFFECTIVENESS:				
Annual comprehensive inspections will be completed.	Inspections of seasonal pools and spas will be completed by June 15 of each year.	100%	100%	100%	4th Qtr Activity
Annual comprehensive inspections will be completed.	Inspections of year-round pools and spas will be completed by June 30 of each year.	100%	100%	100%	19%
Swimming pool/spa facilities are in compliance with Iowa Code.	Follow-up inspections of compliance plans will be completed by or at the end of 30 days.	94%	99%	99%	0%
Swimming pool/spa facilities are in compliance with Iowa Code.	Complaints will be investigated to determine whether justified within timeline established in the Nuisance Procedure.	100%	100%	100%	100%

ACTIVITY/SERVICE:	Tanning Program		DEPARTMENT:	Health/2052	
BUSINESS TYPE:	Core	RI	ESIDENTS SERVE		All Residents
BOARD GOAL:	Performing Organization	FUND:	01 General	BUDGET:	\$13,146
	OUTPUTS	2017-2018	2018-2019	2018-2019	3 MONTH
	001-013	ACTUAL	BUDGETED	PROJECTED	ACTUAL
Number of tanning facilities requiring inspection.		34	39	37	37
Number of tanning facilities inspected by April 15.		34	39	37	3rd Qtr Activity
Number of tanning facilities with violations.		17	13	13	3rd Qtr Activity
Number of inspected tanning facilities with violations reinspected.		16	13	13	3rd Qtr Activity
Number of inspected tanning facilities with violations reinspected within 30 days of the inspection.		16	13	13	3rd Qtr Activity
Number of complaints received.		0	1	1	0
Number of complaints investigated according to Nuisance Procedure timelines.		0	1	1	0
Number of complaints invest	stigated that are justified.	0	1	1	0

Memorandum of Understanding with the Iowa Department of Public Health for the regulation of public and private establishments who operate devices used for the purpose of tanning human skin through the application of ultraviolet radiation. IDPH, IAC 641, Chapter 46 entitled Minimum Requirements for Tanning Facilities.

PERFORMANCE MEASUREMENT		2017-2018 ACTUAL	2018-2019 BUDGETED	2018-2019 PROJECTED	3 MONTH ACTUAL
OUTCOME:	EFFECTIVENESS:				
Complete annual inspection.	Yearly tanning inspections will be completed by April 15 of each year.	100%	100%	100%	3rd Qtr Activity
Tanning facilities are in compliance with Iowa Code.	Follow-up inspections will be completed within 30 days of the submission of a corrective action plan.	94%	100%	100%	3rd Qtr Activity
Tanning facilities are in compliance with Iowa Code.	Complaints will be investigated to determine whether justified within timelines established in the Nuisance Procedure.	NA	100%	100%	NA

ACTIVITY/SERVICE:	Tattoo Establishment Program		DEPARTMENT:	Health/2054	
BUSINESS TYPE:	Core	RI	ESIDENTS SERVE	D:	All Residents
BOARD GOAL:	Performing Organization	FUND:	01 General	BUDGET:	\$11,009
01	TPUTS	2017-2018	2018-2019	2018-2019	3 MONTH
00	17013	ACTUAL	BUDGETED	PROJECTED	ACTUAL
Number of tattoo facilities requ	iring inspection.	27	23	27	27
Number of tattoo facilities inspected by April 15.		26	23	27	3rd Qtr Activity
Number of tattoo facilities with violations.		3	5	5	3rd Qtr Activity
Number of inspected tattoo fac	ilities with violations reinspected.	3	5	5	3rd Qtr Activity
Number of inspected tattoo fac within 30 days of the inspectio	cilities with violations reinspected n.	3	5	5	3rd Qtr Activity
Number of complaints received	d.	0	1	1	0
Number of complaints investigated according to Nuisance Procedure timelines.		0	1	1	0
Number of complaints investig	ated that are justified.	0	1	1	0

Memorandum of Understanding with the Iowa Department of Public Health for Annual Inspection and complaint investigation in order to assure that tattoo establishments and tattoo artists meet IDPH, IAC 641, Chapter 22 entitled Practice of Tattooing.

PERFORMANCE	MEASUREMENT	2017-2018	2018-2019	2018-2019	3 MONTH
		ACTUAL	BUDGETED	PROJECTED	ACTUAL
OUTCOME:	EFFECTIVENESS:				
Complete annual inspection.	Yearly tattoo inspections will be completed by April 15 of each year.	96%	100%	100%	3rd Qtr Activity
Tattoo facilities are in compliance with Iowa Code.	Follow-up inspections will be completed within 30 days of the submission of a corrective action plan.	100%	100%	100%	3rd Qtr Activity
Tattoo facilities are in compliance with Iowa Code.	Complaints will be investigated to determine whether justified within timelines established in the Nuisance Procedure.	NA	100%	100%	NA

ACTIVITY/SERVICE:	Tobacco Program		DEPARTMENT:	Health/2037	
BUSINESS TYPE:	Quality of Life	R	ESIDENTS SERVE	D:	All Residents
BOARD GOAL:	Great Place to Live	FUND:	01 General	BUDGET:	\$103,304
OUTPUTS		2017-2018	2018-2019	2018-2019	3 MONTH
		ACTUAL	BUDGETED	PROJECTED	ACTUAL
Number of assessments	of targeted facility types required.	1	1	1	1
Number of assessments of targeted facility types completed.		1	1	1	1
Number of community-ba	ased tobacco meetings.	17	15	15	5
Number of community-based tobacco meetings with a SCHD staff member in attendance.		17	15	15	5

Coordinate programming in the community to reduce the impact of tobacco through education, cessation, legislation and reducing exposure to secondhand smoke.

PERFORMANCE MEASUREMENT		2017-2018	2018-2019	2018-2019	3 MONTH
			BUDGETED	PROJECTED	ACTUAL
OUTCOME:	EFFECTIVENESS:				
Identify current smoke-free policies throughout Scott County.	Assessments of targeted facility types will be completed according to IDPH contract requirements.	100%	100%	100%	100%
Assure a visible presence for the Scott County Health Department at community- based tobacco initiatives.	A SCHD staff member will be present at community-based tobacco meetings (TFQC Coalition, education committee, legislation/policy).	100%	100%	100%	100%

ACTIVITY/SERVICE:	ERVICE: Transient Non-Community Public Water Supply		DEPARTMENT:	Health/2056	
BUSINESS TYPE:	Core	RESIDENTS SERVED:		All Residents	
BOARD GOAL:	Performing Organization	FUND:	01 General	BUDGET:	\$4,901
OUTPUTS		2017-2018	2018-2019	2018-2019	3 MONTH
	OUTPUTS		BUDGETED	PROJECTED	ACTUAL
Number of TNC water suppl	ies.	26	25	26	26
Number of TNC water suppl survey or site visit.	ies that receive an annual sanitary	26	25	26	4th Qtr Activity

28E Agreement with the Iowa Department of Natural Resources to provide sanitary surveys and consultation services for the maintenance of transient non-community public water supplies.

PERFORMANCE MEASUREMENT		2017-2018	2018-2019	2018-2019	3 MONTH
		ACTUAL	BUDGETED	PROJECTED	ACTUAL
OUTCOME:	EFFECTIVENESS:				
Assure the safe functioning of transient non-community public water supplies.	TNCs will receive a sanitary survey or site visit annually.	100%	100%	100%	4th Qtr Activity

ACTIVITY/SERVICE:	Vending Machine Program	DEPARTMENT: Health/2057			
BUSINESS TYPE:	Core	R	ESIDENTS SERVE	D:	All Residents
BOARD GOAL:	Performing Organization	FUND:	01 General	BUDGET:	\$1,343
OUTPUTS		2017-2018	2018-2019	2018-2019	3 MONTH
		ACTUAL	BUDGETED	PROJECTED	ACTUAL
Number of vending compa	nies requiring inspection.	7	7	7	7
Number of vending compa	nies inspected by June 30.	pected by June 30. 7 7 7 7		2nd Qtr Activity	

Issue licenses, inspect and assure compliance of vending machines that contain non-prepackaged food or potentially hazardous food. Department of Inspection and Appeals, IAC 481 Chapter 30 Food and Consumer Safety.

PERFORMANCE	PERFORMANCE MEASUREMENT		2018-2019	2018-2019	3 MONTH
		ACTUAL	BUDGETED	PROJECTED	ACTUAL
OUTCOME:	EFFECTIVENESS:				
Complete annual inspections	Licensed vending companies will be inspected according to established percentage by June 30.	100%	100%	100%	2nd Qtr Activity

ACTIVITY/SERVICE:	Water Well Program		DEPARTMENT:	Health/2058	
BUSINESS TYPE:	Core	R	ESIDENTS SERVE	D:	All Residents
BOARD GOAL:	Performing Organization	FUND:	01 General	BUDGET:	\$65,702
	OUTPUTS	2017-2018	2018-2019	2018-2019	3 MONTH
OUTPUTS		ACTUAL	BUDGETED	PROJECTED	ACTUAL
Number of wells permitted.		17	20	20	6
Number of wells permitted that meet SCC Chapter 24.		17	20	20	6
Number of wells plugged.		21	22	22	4
Number of wells plugged the	hat meet SCC Chapter 24.	21	22	22	4
Number of wells rehabilitat	ed.	6	6	6	1
Number of wells rehabilitat	ed that meet SCC Chapter 24.	6	6	6	1
Number of wells tested.		99	90	90	19
Number of wells test unsafe for bacteria or nitrate.		27	24	24	6
Number of wells test unsaf corrected.	e for bacteria or nitrate that are	1	10	10	0

License and assure proper well construction, closure, and rehabilitation. Monitor well water safety through water sampling. Scott County Code, Chapter 24 entitled Private Water wells.

PERFORMANCE MEASUREMENT		2017-2018 ACTUAL	2018-2019 BUDGETED	2018-2019 PROJECTED	3 MONTH ACTUAL
OUTCOME:	EFFECTIVENESS:				
Assure proper water well installation.	Wells permitted will meet Scott County Code: Chapter 24, Non- Public Water Supply Wells.	100%	100%	100%	100%
Assure proper water well closure.	Plugged wells will meet Scott County Code: Chapter 24, Non- Public Water Supply Wells.	100%	100%	100%	100%
Assure proper well rehabilitation.	Permitted rehabilitated wells will meet Scott County Code: Chapter 24, Non-Public Water Supply Wells.	100%	100%	100%	100%
Promote safe drinking water.	Wells with testing unsafe for bacteria or nitrates will be corrected.	4%	40%	40%	0%

HUMAN RESOURCES



Mary Thee, Assistant County Administrator/HR Director

MISSION STATEMENT: To foster positive employee relations and progressive organizational improvement for employees, applicants and departments by: ensuring fair and equal treatment; providing opportunity for employee development and professional growth; assisting in identifying and retaining qualified employees; utilizing effective, innovative recruitment and benefit strategies; encouraging and facilitating open communication; providing advice on employment issues and being

ACTIVITY/SERVICE:	Labor Management		DEPT/PROG:	HR 24.1000	
BUSINESS TYPE:	Core	R	ESIDENTS SERVE	D:	All Employees
BOARD GOAL:	Performing Organization	FUND:	01 General	BUDGET:	\$110,555
OUTPUTS		2017-2018	2018-2019	2018-2019	3 MONTH
	OUTPUTS		BUDGETED	PROJECTED	ACTUAL
# of bargaining units		6	6	6	6
% of workforce unionized		54% 54% 54%		54%	
# meeting related to Labor/Management		37	35	35	7
# training sessions with Labor/Management		N/A	3	3	0

PROGRAM DESCRIPTION:

Negotiates six union contracts, acts as the County's representative at impasse proceedings. Compliance with Iowa Code Chapter 20.

PERFORMA	NCE MEASUREMENT	2017-2018 ACTUAL	2018-2019 BUDGETED	2018-2019 PROJECTED	3 MONTH ACTUAL
OUTCOME:	EFFECTIVENESS:				
Improve relations with bargaining units	Conduct regular labor management meetings	25	15	15	2

ACTIVITY/SERVICE:	Recruitment/EEO Compliance		DEPT/PROG:	HR 24.1000	
BUSINESS TYPE:	Core Service	R	ESIDENTS SERVE	D:	All Residents
BOARD GOAL:	Core Service with Pride	FUND:	01 General	BUDGET:	\$101,040
OUTPUTS		2017-2018	2018-2019	2018-2019	3 MONTH
0	UIFUIS	ACTUAL	BUDGETED	PROJECTED	ACTUAL
% of employees over 55 (nea	ring retirement)	53	40	40	26%
# of jobs posted		68	60	60	11
# of applications received		2,754	3,500	3,500	403

Directs the recruitment and selection of qualified applicants for all County positions and implements valid and effective selection criteria. Serve as EEO and Affirmative Action Officer and administers programs in compliance with federal and state laws and guidelines. Serves as County coordinator to assure compliance with ADA, FMLA, FLSA and other civil rights laws.

PERFORMANCE	PERFORMANCE MEASUREMENT		2018-2019 BUDGETED	2018-2019 PROJECTED	3 MONTH ACTUAL
OUTCOME:	EFFECTIVENESS:				
Measure the rate of countywide employee separations not related to retirements.	Decrease countywide turnover rate not related to retirements.	6.80%	5.00%	5.00%	3.00%
Measure the number of employees hired in underutilized areas.	Increase the number of employees hired in underutilized areas.	6	3	3	2

ACTIVITY/SERVICE:	Compensation/Performance Appraisal		DEPT/PROG:	HR 24.1000	
BUSINESS TYPE:	Semi-Core Service	R	ESIDENTS SERVE	D:	All Employees
BOARD GOAL:	Extend our Resources	FUND:	01 General	BUDGET:	\$38,060
OUTPUTS		2017-2018	2018-2019	2018-2019	3 MONTH
0	UIFUIS	ACTUAL	BUDGETED	PROJECTED	ACTUAL
# rate changes processed		N/A	350	350	65
# of organizational change st	udies exclusive of salary study	N/A	6	6	1
# new hires		N/A	75	75	17

Monitors County compensation program, conducts organizational studies using the Hay Guide Chart method to ensure ability to remain competitive in the labor market. Work with consultant to reveiew job descriptions and Hay points. Responsible for wage and salary administration for employee merit increases, wage steps and bonuses. Coordinate and monitor the Employee Performance Appraisal system, assuring compliance with County policy and all applicable contract language. Work to digitize employee personnel files to permit future

PERFORMANCE	PERFORMANCE MEASUREMENT		2018-2019 BUDGETED	2018-2019 PROJECTED	3 MONTH ACTUAL
OUTCOME:	EFFECTIVENESS:	ACTUAL	BODGETED	TRODEDTED	ACTORE
	% of reviews not completed within 30 days of effective date.	47%	33%	33%	37%
% of jobs reviewed as part of salary study	Review progress and impact of salary study	N/A	100%	100%	0%
% of personnel files scanned as part of project	Review progress and impact of project	N/A	100%	100%	43%

ACTIVITY/SERVICE:	Benefit Administration		DEPT/PROG:	HR 24.1000	
BUSINESS TYPE:	Semi-Core Service	R	ESIDENTS SERVE	D:	All Employees
BOARD GOAL:	Foster Healthy Communities	FUND:	01 General	BUDGET:	\$72,495
OUTPUTS		2017-2018	2018-2019	2018-2019	3 MONTH
U.	JIFUIS	ACTUAL	BUDGETED	PROJECTED	ACTUAL
Cost of health benefit PEPM		\$1,258	\$1,300	\$1,300	\$1,094
% of eligible employees enrol	led in deferred comp	rred comp \$0 65% 65%		65%	62%
% of family health insurance to total		64%	64%	64%	65%

Administers employee benefit programs (group health insurance, group life, LTD, deferred compensation and tuition reimbursement program) including enrollment, day to day administration, as well as cost analysis and recommendation for benefit changes.

PERFORMAN	PERFORMANCE MEASUREMENT		2018-2019 BUDGETED	2018-2019 PROJECTED	3 MONTH ACTUAL
OUTCOME:	EFFECTIVENESS:				
# new or increased contributions to deferred compensation	Impact of deferred compensation marketing and design changes	N/A	10	10	14
% of eligible employees particpating in Y@work program	Impact of wellness marketing and labor changes	N/A	25%	25%	31%

ACTIVITY/SERVICE:	Policy Administration		DEPT/PROG:	HR 24.1000	
BUSINESS TYPE:	Semi-Core Service	RI	ESIDENTS SERVE	D:	All Employees
BOARD GOAL:	Improve Communication	FUND:	01 General	BUDGET:	\$ 19,030
OUTPUTS		2017-2018	2018-2019	2018-2019	3 MONTH
0	UIFUIS	ACTUAL	BUDGETED	PROJECTED	ACTUAL
# of Administrative Policies		72	73	73	72
# policies reviewed		12 5 5		0	

Develops County-wide human resources and related policies to ensure best practices, consistency with labor agreements, compliance with state and federal law and their consistent application County wide.

PERFORMANCE MEASUREMENT		2017-2018	2018-2019	2018-2019	3 MONTH
			BUDGETED	PROJECTED	ACTUAL
OUTCOME:	EFFECTIVENESS:				
Review policies at minimum every 5 years to ensure compliance with laws and best practices.	Review 5 policies annually	12	5	5	0

ACTIVITY/SERVICE:	Employee Development		DEPT/PROG:	HR 24.1000	
BUSINESS TYPE:	Semi-Core Service	R	ESIDENTS SERVE	D:	All Employees
BOARD GOAL:	Improve Communication	FUND:	01 General	BUDGET:	\$111,914
OUTPUTS		2017-2018	2018-2019	2018-2019	3 MONTH
		ACTUAL	BUDGETED	PROJECTED	ACTUAL
# of employees in Leadership	o program	100	100	100	118
# of training opportunities pro	ovided by HR	12	20	20	3
# of all employee training opp	portunities provided	7	7	7	0
# of hours of Leadership Recertification Training provided		21.5	30	30	2.5

Evaluate needs, plans and directs employee development programs such as in-house training programs for supervisory and non-supervisory staff to promote employee motivation and development. Coordinates all Employee Recognition and the new Employee Orientation Program.

DEDEODMANCE	PERFORMANCE MEASUREMENT		2018-2019	2018-2019	3 MONTH
		ACTUAL	BUDGETED	PROJECTED	ACTUAL
OUTCOME:	EFFECTIVENESS:				
Effectiveness/utilization of County sponsored supervisory training	% of Leadership employees attending County sponsored supervisory training	33%	33%	33%	18%
Effectiveness/utilization of County sponsored training	% of employees attending county offered training	N/A	30%	30%	0%

Department of Human Services

Director: Jerry Foxhoven



MISSION STATEMENT:

ACTIVITY/SERVICE: Assistance Programs		i	DEPARTMENT:		
BUSINESS TYPE:	Core	R	ESIDENTS SERVE	D:	1,800
BOARD GOAL:	Great Place to Live	FUND:	01 General	BUDGET:	\$83,452
OUTPUTS		2017-2018	2018-2019	2018-2019	3 MONTH
001-013	OUTPUTS		BUDGETED	PROJECTED	ACTUAL
The number of cost saving measures in	nplemented	2	2	2	0
Departmental Budget dollars expended (direct costs)		\$83,452	\$83,452	\$83,452	\$5,092
LAE dollars reimbursement (indirect cos	st)	\$255,315	\$240,185	\$240,185	\$0

Phone: 515-281-5454

PROGRAM DESCRIPTION:

The Department of Human Services is a comprehensive human service agency coordinating, paying for and/or providing a broad range of services to some of Iowa's most vulnerable citizens. Services and programs are grouped into four Core Functions: Economic Support, Health Care and Support Services, Child and Adult Protection and Resource Management. The focus of these services is to assist this population with achieving health, safety and self-sufficiency. All of these programs are federally mandated and are supported by federal and state funds. The county's contribution to this process is mandated in state legislation which stipulates the county is responsible for providing the day to day office operational funding. A percentage of this county funding is reimbursed quarterly through the Local Administrative Expense (LAE) Reporting (federal) which includes the direct and indirect costs incurred by the county for the support of DHS services. A large portion of the day to day operational expenditures are determined by federal and state rules as it relates to program administration.

PERFORMANCE MEASUREMENT		2017-2018	2018-2019	2018-2019	3 MONTH
		ACTUAL	BUDGETED	PROJECTED	ACTUAL
OUTCOME:	EFFECTIVENESS:				
Provide services to citizens in the most cost effective way.	Quarterly expenses will be monitored and stay within budgeted figures	99.99%	100.00%	100.00%	6.10%

Information Technology



Matt Hirst, IT Director

MISSION STATEMENT: IT's mission is to provide dependable and efficient technology services to County employees by: empowering employees with technical knowledge; researching, installing, and maintaining innovative computer and telephone systems; and implementing and supporting user friendly business applications.

ACTIVITY/SERVICE:	Administration		DEPT/PROG:	I.T.	
BUSINESS TYPE:	Foundation		RESIDENTS SER	VED:	All Dept/Agency
BOARD GOAL:	Financially Responsible	FUND:	01 General	BUDGET:	\$150,000
OUTPUTS		2017-2018	2018-2019	2018-2019	3 MONTH
		ACTUAL	BUDGETED	PROJECTED	ACTUAL
Authorized personnel (FTE	's)	16	16	16	15
Departmental budget		2,713,540	2,820,511	2,820,511	809,637
Electronic equipment capita	al budget	951,842	1,802,500	1,802,500	233,920
Reports with training goals	(Admin / DEV / GIS / INF)	5/3/2/5	5/3/2/5	5/3/2/5	5/2/1/5
Users supported	(County / Other)	561/410	575/400	575/400	574/446

PROGRAM DESCRIPTION:

To provide responsible administrative leadership and coordination for the Information Technology Department and to assure stability of County technology infrastructure for Scott County Departments by providing dependable and timely network administration as well as application, GIS, and Web development resources.

PERFORMANCI	EMEASUREMENT	2017-2018 ACTUAL	2018-2019 BUDGETED	2018-2019 PROJECTED	3 MONTH ACTUAL
OUTCOME:	EFFECTIVENESS:				
Keep department technology skills current.	Keep individuals with training goals at or above 95%.	100%	100%	100%	100%

ACTIVITY/SERVICE:	Application/Data Delivery		DEPT/PROG:	I.T.	
BUSINESS TYPE:	Foundation		RESIDENTS SER	VED:	All Dept/Agency
BOARD GOAL:	Performing Organization	FUND:	01 General	BUDGET:	\$575,000
OUTPUTS		2017-2018 ACTUAL	2018-2019 BUDGETED	2018-2019 PROJECTED	3 MONTH ACTUAL
# of Custom Applications supported	(DEV / GIS)	31/ 34	31/9	31/9	31 / 34
# of COTS supported	(DEV / GIS / INF)	14/ 20 / 65	13/20/65	13/20/65	13 / 20 / 65
# of application change requests	(DEV / GIS / INF)	20/29/50	TBD	TBD	103 / 17 / 50
avg. time to complete application change requests	(DEV / GIS / INF)	1/0.5/5	TBD	TBD	.5 / 1 / 5
# of document type groups supported in ECM	(DEV)		30	30	23
# of document types supported in ECM	(DEV)		200	200	179
# of documents supported in ECM	(DEV)		2.50 M	2.50 M	2.44 M
# of pages supported in ECM	(DEV)		3.25 M	3.25 M	4.15 M

Custom Applications Development and Support: Provide applications through the design, development, implementation, and on-going maintenance for custom developed applications to meet defined business requirements of County Offices and Departments.

COTS Application Management: Manage and provide COTS (Commercial Off-The Shelf) applications to meet defined business requirements of County Offices and Departments.

Data Management: Manage and provide access to and from County DB's (DataBases) for internal or external consumption.

System Integration: Provide and maintain integrations/interfaces between hardware and/or software systems.

PERFORMANCE MEASUREMENT		2017-2018 ACTUAL	2018-2019 BUDGETED	2018-2019 PROJECTED	3 MONTH ACTUAL
OUTCOME:	EFFECTIVENESS:				
Provide action on work orders submitted for applications per Service Level Agreement (SLA).	% of change requests assigned within SLA.	90%	90%	90%	90%
# application support requests completed within Service Level Agreement (SLA).	% of application support requests closed within SLA.	90%	90%	90%	90%

ACTIVITY/SERVICE:	Communication Services		DEPT/PROG:	I.T.	
BUSINESS TYPE:	Foundation		RESIDENTS SERVED:		All Dept/Agency
BOARD GOAL:	Performing Organization	FUND:	01 General	BUDGET:	\$250,000
	PUTS	2017-2018	2018-2019	2018-2019	3 MONTH
001	FUIS	ACTUAL	BUDGETED	PROJECTED	ACTUAL
# of quarterly phone bills		11	11	11	11
\$ of quarterly phone bills		18,017	20,000	20,000	9,778
# of cellular phone and data lines supported		265	275	275	271
# of quarterly cell phone bills		10	7	7	11
\$ of quarterly cell phone bills		24,497	17,500	17,500	7,013
# of VoIP phones supported		1088	1075	1075	1096
# of voicemail boxes supported		600	575	575	597
% of VoIP system uptime		100	100	100	100
# of e-mail accounts supported	(County / Other)	862	650 / 0	650 / 0	498/130
GB's of e-mail data stored		1010GB	900	900	1048GB
% of e-mail system uptime		99%	99%	99%	99%

Telephone Service: Provide telephone service to County Offices and Departments to facilitate the performance of business functions.

E-mail: Maintain, secure, and operate the County's email system which allows the staff to communicate with the citizens, developers, businesses, other agencies and etc.

PERFORMANCE MEASUREMENT		2017-2018	2018-2019	2018-2019	3 MONTH
		ACTUAL	BUDGETED	PROJECTED	ACTUAL
OUTCOME:	EFFECTIVENESS:				
Complete communication change requests per SLA guidelines	% of change requests completed within SLA guidelines	90%	90%	90%	95%

ACTIVITY/SERVICE:	GIS Management		DEPT/PROG:	I.T.	
BUSINESS TYPE:	Foundation		RESIDENTS SEF	RVED:	All Dept/Agency
BOARD GOAL:	Performing Organization	FUND:	01 General	BUDGET:	\$250,000
0	UTPUTS	2017-2018	2018-2019	2018-2019	3 MONTH
Ŭ	0019015		BUDGETED	PROJECTED	ACTUAL
# internal ArcGIS Desktop users.		49	53	53	49
# SDE feature classes managed		65	65	65	65
# Non-SDE feature classes managed		990	1197	1197	1056
# ArcServer and ArcReader applications managed		25	24	24	25

Geographic Information Systems: Develop, maintain, and provide GIS data services to County Offices and Departments. Support county business processes with application of GIS technology.

PERFORMANCE MEASUREMENT		2017-2018 ACTUAL	2018-2019 BUDGETED	2018-2019 PROJECTED	3 MONTH ACTUAL
OUTCOME:	EFFECTIVENESS:				
# enterprise SDE and non-SDE feature classes managed	# of additional enterprise GIS feature classes added per year.	1,055	1262	1,250	1,121

ACTIVITY/SERVICE:	Infrastructure - Network Manage	ement	DEPT/PROG: I.T. 14B		
BUSINESS TYPE:	Foundation		RESIDENTS SEF	RVED:	All Dept/Agency
BOARD GOAL:	Performing Organization	FUND:	01 General	BUDGET:	\$325,000
OUT	PUTS	2017-2018	2018-2019	2018-2019	3 MONTH
001		ACTUAL	BUDGETED	PROJECTED	ACTUAL
# of network devices supported		118	115	115	120
# of network connections supported		3370	3,250	3,250	3,300
% of overall network up-time		99%	99.0%	99.0%	99.0%
% of Internet up-time		99%	99%	99%	99%
GB's of Internet traffic		65,000	12,000	12,000	14,250
# of filtered Internet users		708	698	698	699
# of restricted Internet users		108	114	114	113

Data Network: Provide LAN/WAN data network to include access to the leased-line and fiber networks that provide connectivity to remote facilities.

Internet Connectivity: Provide Internet access.

DEDEODMANCE	PERFORMANCE MEASUREMENT		2018-2019	2018-2019	3 MONTH
PERFORMANCE			BUDGETED	PROJECTED	ACTUAL
OUTCOME:	EFFECTIVENESS:				
% of network up-time	Keep % of network up-time > x%	99.0%	99.0%	99.0%	99.0%

ACTIVITY/SERVICE:	Infrastructure Management		DEPT/PROG:	I.T. 14B	
BUSINESS TYPE:	Foundation	RESIDENTS SERVED:		All Dept/Agency	
BOARD GOAL:	Performing Organization	FUND:	01 General	BUDGET:	\$325,000
OUTPUTS		2017-2018	2018-2019	2018-2019	3 MONTH
	001-013	ACTUAL	BUDGETED	PROJECTED	ACTUAL
# of Mini PC's		415	450	450	500
# of Printers		162	150	150	159
# of Laptops / Tablets		184	150	150	180

User Infrastructure: Acquire, maintain, and support PC's, laptops, printers, displays, and assorted miscellaneous electronics.

PERFORMANCE MEASUREMENT		2017-2018 ACTUAL	2018-2019 BUDGETED	2018-2019 PROJECTED	3 MONTH ACTUAL
OUTCOME:	EFFECTIVENESS:				
Efficient use of technology.	Keep # of devices per employee <= 1.75	1.36	1.50	1.50	1.20

ACTIVITY/SERVICE:	Infrastructure Management		DEPT/PROG:	I.T. 14B	
BUSINESS TYPE:	Foundation		RESIDENTS SEF	RVED:	All Dept/Agency
BOARD GOAL:	Performing Organization	FUND:	01 General	BUDGET:	\$325,000
0	UTPUTS	2017-2018	2018-2019	2018-2019	3 MONTH
0	UIFUIS	ACTUAL	BUDGETED	PROJECTED	ACTUAL
TB's of user data stored		3TB	1.95TB	1.95TB	1.97TB
TB's of departmental and county share data stored		52TB	1.27TB	1.27TB	1.5TB
TB's of county video data stored		251TB	300TB	300TB	220TB
% of server uptime		99%	99%	99%	99%
# of physical servers		22	22	22	22
# of virtual servers		224	227	227	245
PROGRAM DESCRIPTION:		-			

Servers: Maintain servers including Windows servers, file and print services, and application servers. Data Storage: Provide and maintain digital storage for required record sets.

PERFORMAN	CE MEASUREMENT	2017-2018 ACTUAL	2018-2019 BUDGETED	2018-2019 PROJECTED	3 MONTH ACTUAL
OUTCOME:	EFFECTIVENESS:				
% server uptime	Keep server uptime >=95%	99%	98%	98%	99%

ACTIVITY/SERVICE:	Open Records		DEPT/PROG:	I.T. 14A, 14B	
BUSINESS TYPE:	Foundation		RESIDENTS SER	VED:	All Requestors
BOARD GOAL:	Performing Organization	FUND:	01 General	BUDGET:	\$20,511
OUTPUTS		2017-2018	2018-2019	2018-2019	3 MONTH
		ACTUAL	BUDGETED	PROJECTED	ACTUAL
# Open Records requests	(DEV / GIS / INF)	3/13/9	TBD	TBD	1 / 10 / 2
# of Open Records requests fulfilled within SLA	(DEV / GIS / INF)	3/13/9	TBD	TBD	1 / 10 / 2
avg. time to complete Open Records requests (Days)	(DEV / GIS / INF)	1/1/2	2/2/2	2/2/2	1/1/2

Open Records Request Fulfillment: Provide open records data to Offices and Departments to fulfill citizen requests.

PERFORMANC	PERFORMANCE MEASUREMENT		2018-2019 BUDGETED	2018-2019 PROJECTED	3 MONTH ACTUAL
OUTCOME:	EFFECTIVENESS:				
# Open Records requests completed within 10 days.	100% of Open Records requests closed within 10 days.	100%	100%	100%	100%
Avg. time to complete Open Records requests.	Average time to close Open Records requests <= x days.	< = 1 Day	< = 5 Days	< = 5 Days	1.3 Days

ACTIVITY/SERVICE:	Security			DEPT/PROG:	I.T.	
BUSINESS TYPE:	Foundation			RESIDENTS SEF	RVED:	All Dept/Agency
BOARD GOAL:	Performing Organization		FUND:	01 General	BUDGET:	\$200,000
	OUTPUTS		2017-2018	2018-2019	2018-2019	3 MONTH
	001-013		ACTUAL	BUDGETED	PROJECTED	ACTUAL
# of DB's backed up	(DEV)	45	45	45	45
# enterprise data layers archived		(GIS)	1055	1262	1262	1121
# of backup jobs		(INF)	710	550	550	550
TB's of data backed up		(INF)	1.7 TB	2.3TB	2.3TB	4.1 TB
# of restore jobs		(INF)	52	TBD	TBD	35

Network Security: Maintain reliable technology service to County Offices and Departments. **Backup Data**: Maintain backups of network stored data and restore data from these backups as required.

PERFORMANCE	PERFORMANCE MEASUREMENT		2018-2019 BUDGETED	2018-2019 PROJECTED	3 MONTH ACTUAL
OUTCOME:	EFFECTIVENESS:				
Data restore related support requests.	% of archival support requests closed within SLA.	100%	100%	100%	100%
Backup Databases to provide for Disaster Recovery.	% of databases on a backup schedule to provide for data recovery.	100%	100%	100%	100%

ACTIVITY/SERVICE:	Technology Support		DEPT/PROG:	I.T. 14B	
BUSINESS TYPE:	Foundation		RESIDENTS SER	VED:	All Dept/Agency
BOARD GOAL:	Performing Organization	FUND:	01 General	BUDGET:	\$250,000
	פדווס	2017-2018	2018-2019	2018-2019	3 MONTH
001	OUTPUTS		BUDGETED	PROJECTED	ACTUAL
# of after hours calls	(DEV / GIS / INF)	4/0/125	TBD	TBD	0 / 0 /25
avg. after hours response time (in minutes)	(DEV / GIS / INF)	10/0/30	TBD	TBD	NA / NA / 30
# of trouble ticket requests	(DEV / GIS / INF)	35/3/0	TBD	TBD	TBD / TBD / TBD
avg. time to complete Trouble ticket request	(DEV / GIS / INF)	`hr/12hr/24 hr	TBD	TBD	TBD / TBD / TBD

Emergency Support: Provide support for after hours, weekend, and holiday for technology related issues. **Help Desk and Tier Two Support**: Provide end user Help Desk and Tier Two support during business hours for technology related issues.

DEDEODMANCE	PERFORMANCE MEASUREMENT		2018-2019	2018-2019	3 MONTH
PERFORMANCE	MEASUREMENT	ACTUAL	BUDGETED	PROJECTED	ACTUAL
OUTCOME:	EFFECTIVENESS:				
# of requests completed within SLA.	% of work requests closed within SLA.	90 / 97 / 90%	90 / 90 / 90%	90 / 90 / 90%	TBD / TBD / TBD
# after hours/emergency requests responded to within SLA.	% of requests responded to within SLA for after-hour support	100%	100%	100%	100%

ACTIVITY/SERVICE:	Web Management	DEPT/PROG: I.T. 14B			
BUSINESS TYPE:	Foundation	RESI	DENTS SERVED:		All Users
BOARD GOAL:	Performing Organization	FUND:	01 General	BUDGET:	\$150,000
	OUTPUTS	2017-2018	2018-2019	2018-2019	3 MONTH
0019015		ACTUAL	BUDGETED PROJECTED		ACTUAL
avg # daily visits		36,337	35,000	35,000	37,332
avg # daily unique visitors		18,235	17,500	17,500	21,817
avg # daily page views		108,587	115,000	115,000	113,918
eGov avg response time		0.65 Days	< = 1 Days	< = 1 Days	0.2
eGov items		82	TBD	TBD	10
# dept/agencies supported		36	35	35	36

Web Management: Provide web hosting and development to facilitate access to public record data and county services.

PERFORMANCE	MEASUREMENT	2017-2018 ACTUAL	2018-2019 BUDGETED	2018-2019 PROJECTED	3 MONTH ACTUAL
OUTCOME:	EFFECTIVENESS:				
eGov average response time	Average time for response to Webmaster feedback.	0.65	1 day	1 day	0.2
# dept/agencies supported	% of departments and agencies contacted on a quarterly basis.	75%	75%	75%	30%



Jeremy Kaiser, Director

MISSION STATEMENT: To ensure the health, education, and well-being of youth through the development of a well-trained, professional staff.

ACTIVITY/SERVICE:	Detainment of Youth		DEPARTMENT:	JDC 22.2201	
BUSINESS TYPE:	Core	RI	ESIDENTS SERVE	:D:	All Residents
BOARD GOAL:	Financially Responsible	FUND:	01 General	BUDGET:	\$644,070
OUTPUTS		2017-2018	2018-2019	2018-2019	3 MONTH
	501-013	ACTUAL	BUDGETED	PROJECTED	ACTUAL
# of persons admitted		351	300	300	91
Average daily detention pop	ulation	18	20	20	21
# of days of adult-waiver juveniles		241	100	100	0
# of total days client care		6451	7500	7500	1976

PROGRAM DESCRIPTION:

Detainment of youthful offenders who reside in Scott County. Provide children with necessary health care, clothing, and medication needs in compliance with state regulations, in a fiscally responsible

manner. Facilitate and assist agencies with providing educational, recreational, spiritual, and social-skill programming to the residents in our care.

PERFORMANC	PERFORMANCE MEASUREMENT		2018-2019 BUDGETED	2018-2019 PROJECTED	3 MONTH ACTUAL
OUTCOME:	EFFECTIVENESS:	ACTUAL	20202122		
To safely detain youthful offenders according to state licensing regulations/best practices, and in a fiscally responsible manner.	To serve all clients for less than \$240 per day after revenues are collected.	\$150	\$200	\$200	\$167

ACTIVITY/SERVICE:	Safety and Security		DEPARTMENT:	JDC 22.2201	
BUSINESS TYPE:	Core	RI	ESIDENTS SERVE	D:	All Residents
BOARD GOAL:	Great Place to Live	FUND:	01 General	BUDGET:	\$644,070
		2017-2018	2018-2019	2018-2019	3 MONTH
	OUTPUTS	ACTUAL	BUDGETED	PROJECTED	ACTUAL
# of escape attempts		0	0	0	0
# of successful escapes		0	0	0	0
# of critical incidents		116	80	80	26
# of critical incidents requiring staff physical intervention		25	20	20	12

Preventing escapes of youthful offenders by maintaining supervision and security protocol.

PERFORMANCE	MEASUREMENT	2017-2018 ACTUAL	2018-2019 BUDGETED	2018-2019 PROJECTED	3 MONTH ACTUAL
OUTCOME:	EFFECTIVENESS:				
To de-escalate children in crisis through verbal techniques.	To diffuse crisis situations without the use of physical force 80% of the time.	78%	80%	80%	54%

ACTIVITY/SERVICE:	Dietary Program		DEPARTMENT:	JDC 22.2201	
BUSINESS TYPE:	Core	RI	ESIDENTS SERVE	D:	All Residents
BOARD GOAL:	Financially Responsible	FUND:	01 General	BUDGET:	\$77,384
OUTPUTS		2017-2018	2018-2019	2018-2019	3 MONTH
0	01F013	ACTUAL	BUDGETED	PROJECTED	ACTUAL
Revenue generated from CN	P reimbursement	33,993	30,000	30,000	5558**
Grocery cost	Grocery cost		48,000	48,000	17,877

Serve residents nutritious food three meals a day, plus one snack in a fiscally-responsible manner. Claim child nutrition program reimbursement through the state of Iowa to generate revenue.

PERFORMANCE	PERFORMANCE MEASUREMENT		2018-2019 BUDGETED	2018-2019 PROJECTED	3 MONTH ACTUAL
OUTCOME:	EFFECTIVENESS:				
To serve kids food in accordance with State regulations at a sustainable cost.	To have an average grocery cost per child per day of less than \$4.50 after CNP revenue.	\$4.08	\$3.67	\$3.67	9.76**
**This number is skewed as it only included revenue from two months.					

ACTIVITY/SERVICE:	Documentation		DEPARTMENT:	JDC 22.2201	
BUSINESS TYPE:	Core	RI	ESIDENTS SERVE	D:	All Residents
BOARD GOAL:	Performing Organization	FUND:	01 General	BUDGET:	\$154,768
	UTPUTS	2017-2018	2018-2019	2018-2019	3 MONTH
	01-013	ACTUAL	BUDGETED	PROJECTED	ACTUAL
# of intakes processed		351	300	300	91
# of discharges processed		343	300	300	89

Documenting intake information including demographic data of each resident. Documenting various other pertinent case file documentation throughout each resident's stay including: behavior progress, critical incidents, visitors, etc. Documenting discharge information. All documentation must be done in an efficient manner and in compliance with state licensing requirements.

PERFORMANCE	MEASUREMENT	2017-2018 ACTUAL	2018-2019 BUDGETED	2018-2019 PROJECTED	3 MONTH ACTUAL
OUTCOME:	EFFECTIVENESS:				
To reduce error rate in case - file documentation	To have 9% or less error rate in case-file documentation	15%	9%	9%	21%

ACTIVITY/SERVICE: G.E.D. Resources			DEPARTMENT:	JDC 22B	
Semi-core service	Community Add On	RI	ESIDENTS SERVE	D:	All Residents
BOARD GOAL:	Great Place to Live	FUND:		BUDGET:	\$77,384
		2017-2018	2018-2019	2018-2019	3 MONTH
	OUTPUTS	ACTUAL	BUDGETED	PROJECTED	ACTUAL
# of residents testing for G	B.E.D.	0	2	2	0
# of residents successfully	earn G.E.D.	0	2	2	0

All residents who are at-risk of dropping out of formal education, due to lack of attendance, performance, or credits earned, yet have average to above academic ability will be provided access to G.E.D. preparation courses and testing, free of charge. Studies have shown juveniles and adults who earn a G.E.D. are less likely to commit crimes in the future and more likely to be working.

PERFORMANCE	MEASUREMENT	2017-2018 ACTUAL	2018-2019 BUDGETED	2018-2019 PROJECTED	3 MONTH ACTUAL
OUTCOME:	EFFECTIVENESS:				
To ensure all residents who are at-risk of dropping out of formal education are able to earn G.E.D., while in custody.		N/A	100%	100%	n/a

ACTIVITY/SERVICE: In home Detention Program			DEPARTMENT:	JDC 22B	
Semi-core service	Community Add On	R	ESIDENTS SERVE	D:	All Residents
BOARD GOAL:	Great Place to Live	FUND:		BUDGET:	\$64,831
		2017-2018	2018-2019	2018-2019	3 MONTH
	OUTPUTS	ACTUAL	BUDGETED	PROJECTED	ACTUAL
# residents referred for IH	D program	159	150	150	38
# of residents who comple	ete IHD program successfully	122	130	130	33

Certain juveniles are eligible to be supervised in the community through an "In-Home detention" program as an alternative to secure detention. JDC staff can supervise these juveniles in the community through random phone calls and home visits. Studies show that juveniles are less likely to commit crimes if diverted into a community-based, detention alternative program.

PERFORMANCE	MEASUREMENT	2017-2018	2018-2019	2018-2019	3 MONTH
		ACTUAL	BUDGETED	PROJECTED	ACTUAL
OUTCOME:	EFFECTIVENESS:				
To ensure that all juveniles who are referred for In Home Detention supervision are given every opportunity to successfully complete the program	are referred for In Home	77%	87%	87%	87%

Non-Departmental Fleet



Barbara A. Pardie, Fleet Manager

MISSION STATEMENT: To provide safe and serviceable vehicles at the most economical way to internal county customers

	SERVICE: Elect Services DEPT/PROG: n Dept./Fleet 23.2304					
ACTIVITY/SERVICE:	Fleet Services		DEPT/PROG:	n Dept./Fieet 23.23	504	
BUSINESS TYPE:	Foundation	RESI	DENTS SERVED:	Internal County W	ide	
BOARD GOAL:	Financially Responsible	FUND:	01 General	BUDGET:	\$ 120,550	
		2017-2018	2018-2019	2018-2019	3 MONTH	
	OUTPUTS	ACTUAL	BUDGETED	PROJECTED	ACTUAL	
Vehicle Replacement-Exclu	uding Conservation	\$ 872,162	\$ 1,050,000	\$ 1,050,000	\$ 771,853	
Vehicle downtime less than	a 24 hours	99.460%	100%	100%	99.54%	
Average time for service Non-secondary Roads Vehicles		38 Mins	45 Minutes	45 Minutes	55.4 Minutes	
Average time for Service S	econdary Roads Equipment	129.22 Mins	360 Minutes	200 Minutes	176.67 Minutes	

PROGRAM DESCRIPTION:

To provide modern, functional and dependable vehicles in a ready state so that Scott County citizens needs are met with the least cost and without interruption.

PERFORMANCE	PERFORMANCE MEASUREMENT		2018-2019 BUDGETED	2018-2019 PROJECTED	3 MONTH ACTUAL
OUTCOME:	EFFECTIVENESS:				
To maintain high levels of service to Scott County vehicles	Service within 10% of manufacture's recommended hours or miles	100%	100%	100%	100%
To provide time sensitive mobile repairs	Respond to all mobile calls within 1 hr.	100%	100%	100%	100%
To provide customers timely servicing or repairs	Begin repairs within 10 minutes of show time	100%	100%	100%	100%
To provide communications to customers that servicing or repairs are complete	Contact customer within 10 minutes of completion.	100%	100%	100%	100%

Planning and Development



Tim Huey, Director

MISSION STATEMENT: To provide professional planning, development and technical assistance to the Board of Supervisors, the Planning and Zoning Commission and the Zoning Board of Adjustment in order to draft, review and adopt land use policies and regulations that guide and control the growth of Scott County by balancing the need to identify areas appropriate for development with the need to preserve productive farm land and protect farming operations and also to fairly enforce County building, subdivision and zoning codes for the protection of the public health, safety and welfare of Scott County citizens by efficiently and effectively interpreting and implementing the regulations.

ACTIVITY/SERVICE:	Planning & Development Admin	istration	1	DEP	ARTMENT:	Ρ	& D 25A		
BUSINESS TYPE:	Quality of Life		RE	ESIDE	NTS SERVE	D:		E	ntire County
BOARD GOAL:	Economic Growth	FUND: 01 General BUDGET:				UDGET:		\$44,250	
	OUTPUTS		17-2018	20	18-2019	20	018-2019		3 MONTH
	0011013	A	CTUAL	В	JDGTED	PR	OJECTED		ACTUAL
Appropriations expended		\$	413,930	\$	476,211	\$	476,211	\$	113,780
Revenues received		\$	239,213	\$	269,970	\$	269,970	\$	69,994

PROGRAM DESCRIPTION:

Administration of the Planning and Development Departments duties and budget. Prepare, review and update the Scott County Comprehensive Plan as recommended by the Planning and Zoning Commission.

PERFORMANCE MEASUREMENT		2017-2018 ACTUAL	2018-2019 BUDGTED	2018-2019 PROJECTED	3 MONTH ACTUAL
OUTCOME:	EFFECTIVENESS:				
Maintain expenditures within approved budget	To expend less than 100% of approved budget expenditures	94%	95%	95%	24%
Implementation of adopted County Comprehensive Plan	Land use regulations adopted and determinations made in compliance with County Comprehensive Plan	100%	100%	100%	100%
Maximize budgeted revenue	To retain 100% of the projected revenue	89%	100%	100%	27%

ACTIVITY/SERVICE:	Building Inspection/code enforce	ement	DEPARTMENT:	P & D 25B	
Tim Huey, Director	Quality of Life	RI	ESIDENTS SERVE	D:	Unincor/28ECities
BOARD GOAL:	Performing Organization	FUND:	01 General	BUDGET:	292047+13615
	UTPUTS	2017-2018	2018-2019	2018-2019	3 MONTH
0	012012	ACTUAL	BUDGTED	PROJECTED	ACTUAL
Total number of building perr	mits issued	799	800	800	280
Total number of new house p	permits issued	78	75	75	16
Total number of inspections completed		3,223	4,500	4,500	868

Review building permit applications, issue building permits, enforce building codes, and complete building inspections. Review building code edition updates.

PERFORMANCE	PERFORMANCE MEASUREMENT		2018-2019 BUDGTED	2018-2019 PROJECTED	3 MONTH ACTUAL
OUTCOME:	EFFECTIVENESS:				
Review and issue building permit applications within five working days of application	All permits are issued within five working days of application	799	800	800	280
Review and issue building permit applications for new houses within five working days of application	All new house permits are issued within five working days of application	78	75	75	16
Complete inspection requests within two days of request	All inspections are completed within two days of request	3,223	4,500	4,500	868

ACTIVITY/SERVICE:	Zoning and Subdivision Code E	nforcement	forcement DEPARTMENT: P & D 25B				
Tim Huey, Director	Quality of Life	R	ESIDENTS SERVE	D:	Unincorp Areas		
BOARD GOAL:	Performing Organization	FUND:	FUND: 01 General BUDGET:				
	OUTPUTS	2017-2018	2018-2019	2018-2019	3 MONTH		
	0019015	ACTUAL	BUDGTED	PROJECTED	ACTUAL		
Review of Zoning application	ns	18	15	15	4		
Review of Subdivision applie	cations	6	12	12	3		
Review Plats of Survey		57	50	50	18		
Review Board of Adjustment	t applications	5	10	10	1		

Review zoning and subdivision applications, interpret and enforce zoning and subdivision codes.

PERFORMANCE	MEASUREMENT	2017-2018 ACTUAL	2018-2019 BUDGTED	2018-2019 PROJECTED	3 MONTH ACTUAL
OUTCOME:	EFFECTIVENESS:				
Review and present Planning and Zoning Commission applications	All applications are reviewed in compliance with Scott County Zoning & Subdivision Ordinances	24	27	27	7
Review and present Zoning Board of Adjustment applications	All applications are reviewed in compliance with Scott County Zoning Ordinance	5	10	10	1
Investigate zoning violation complaints and determine appropriate enforcement action in timely manner	% of complaints investigated within three days of receipt	95%	95%	95%	100%

ACTIVITY/SERVICE:	Floodplain Administration		DEPARTMENT:	P & D 25B	
Tim Huey, Director	Core	R	ESIDENTS SERVE	D:	Uninco/28ECities
BOARD GOAL:	Performing Organization	FUND:	\$2,212		
OUTPUTS		2017-2018	2018-2019	2018-2019	3 MONTH
	001-013	ACTUAL	BUDGTED	PROJECTED	ACTUAL
Number of Floodplain perm	its issued	6	12	12	3

Review and issue floodplain development permit applications and enforce floodplain regulations. Review floodplain map updates.

PERFORMANCE	PERFORMANCE MEASUREMENT		2018-2019 BUDGTED	2018-2019 PROJECTED	3 MONTH ACTUAL
OUTCOME:	EFFECTIVENESS:				
Review and issue floodplain development permit applications for unincorporated areas of the County	Permits are issued in compliance with floodplain development regulations	6	12	12	3

ACTIVITY/SERVICE:	E-911 Addressing Administration		DEPARTMENT:	P&D 25B			
Tim Huey, Director	Core	R	ESIDENTS SERVE	D:	Unincorp Areas		
BOARD GOAL:	Performing Organization	FUND:	FUND: 01 General BUDGET:				
OUTPUTS		2017-2018	2018-2019	2018-2019	3 MONTH		
	5017013	ACTUAL	BUDGTED	PROJECTED	ACTUAL		
Number of new addresses is	ssued	47	50	50	11		

Review and assign addresses to rural properties, notify Sheriff's Dispatch office and utilities. Enforce provisions of County E-911 addressing code

PERFORMANCE MEASUREMENT		2017-2018 ACTUAL	2018-2019 BUDGTED	2018-2019 PROJECTED	3 MONTH ACTUAL
OUTCOME:	EFFECTIVENESS:				
Correct assignment of addresses for property in unincorporated Scott County	Addresses issued are in compliance with E-911 Addressing Ordinance	47	50	50	11

ACTIVITY/SERVICE:	Tax Deed Administration		DEPARTMENT:	P&D 25A	
Tim Huey, Director	Core	R	ESIDENTS SERVE	D:	Entire County
BOARD GOAL:	Financially Responsible	FUND:	\$15,000		
OUTPUTS		2017-2018	2018-2019	2018-2019	3 MONTH
	017013	ACTUAL	BUDGTED	PROJECTED	ACTUAL
Number of Tax Deed taken		23	25	25	21
Number of Tax Deeds dispo	sed of	23	25	25	0

Research titles of County Tax Deed properties. Dispose of County Tax Deed properties in accordance with adopted County policy.

PERFORMANCI	E MEASUREMENT	2017-2018 ACTUAL	2018-2019 BUDGTED	2018-2019 PROJECTED	3 MONTH ACTUAL
OUTCOME:	EFFECTIVENESS:				
Tax Certificate delivered from County Treasurer	Review of title of tax certificate properties held by Scott County	71	25	25	33
Hold Tax Deed Auction	Number of County tax deed properties disposed of	23	25	25	0

ACTIVITY/SERVICE:	Housing		DEPARTMENT: P & D 25A						
Tim Huey, Director	Quality of Life		RE	SIDE	NTS SERVE	D:		Е	ntire County
BOARD GOAL:	Economic Growth		FUND: 01 General BUDGET:						\$10,000
OUTPUTS		2	017-2018	20	018-2019	2018-2019		3 MONTH	
	0012013		ACTUAL	В	UDGTED	PR	OJECTED		ACTUAL
Amount of funding for hous	ing in Scott County	\$	1,253,000	\$	1,500,000	\$	1,500,000	\$	420,000
Number of units assisted with Housing Council funding			525		400		400		126

Participation and staff support with Quad Cities Housing Cluster and Scott County Housing Council

PERFORMANCE	MEASUREMENT	2017-2018	2018-2019	2018-2019	3 MONTH
		ACTUAL	BUDGTED	PROJECTED	ACTUAL
OUTCOME:	EFFECTIVENESS:				
Scott County Housing Council funds granted for housing related projects	Amount of funds granted for housing development projects in Scott County	\$ 1,253,000	\$ 1,500,000	\$ 1,500,000	\$ 420,000
Housing units developed or inhabitated with Housing Council assistance	Number of housing units	525	400	400	126
Housing units constructed or rehabititated and leveraged by funding from Scott County Housing Council	Amount of funds leveraged by Scott County Housing Council	\$5,012,000	\$ 4,500,000	\$ 4,500,000	\$ 1,386,000

ACTIVITY/SERVICE:	Riverfront Council & Riverway S	teering Comm	DEPARTMENT:	P&D 25A	
Tim Huey, Director	Quality of Life	R	ESIDENTS SERVE	D:	Entire County
BOARD GOAL:	Great Place to Live	FUND:	\$500		
OUTPUTS		2017-2018	2018-2019	2018-2019	3 MONTH
	5017013	ACTUAL	BUDGTED	PROJECTED	ACTUAL
Quad Citywide coordination	of riverfront projects	18	18	18	2

Participation and staff support with Quad Cities Riverfront Council and RiverWay Steering Committee

PERFORMANCE	EMEASUREMENT	2017-2018 ACTUAL	2018-2019 BUDGTED	2018-2019 PROJECTED	3 MONTH ACTUAL
OUTCOME:	EFFECTIVENESS:				
Attend meetings of the Riverfront Council	Quad Citywide coordination of riverfront projects	4	6	6	2
Attend meetings of the Riverway Steering Committee	Quad Citywide coordination of riverfront projects	6	12	12	0

ACTIVITY/SERVICE:	Partners of Scott County Waters	hed	DEPARTMENT:	P&D 25A	
Tim Huey, Director	Quality of Life	R	ESIDENTS SERVE	D:	Entire County
BOARD GOAL:	Great Place to Live	FUND:	01 General	BUDGET:	\$5,000
OUTPUTS		2017-2018	2018-2019	2018-2019	3 MONTH
	011015	ACTUAL	BUDGTED	PROJECTED	ACTUAL
Conduct educational forums	on watershed issues	10	12	12	3
Provide technical assistance on watershed projects		47	150	150	0

Participation and staff support with Partners of Scott County Watersheds

DEDEODMANCE	MEASUDEMENT	2017-2018	2018-2019	2018-2019	3 MONTH
PERFORMANCE MEASUREMENT		ACTUAL	BUDGTED	PROJECTED	ACTUAL
OUTCOME:	EFFECTIVENESS:				
Conduct educational forums on watershed issues	Number of forums and number of attendees at watershed forums	10 with 310 attendees	12 with 450 attendees	12 with 450 attendees	3 with 85 attendees
Provide technical assistance on watershed projects	Number of projects installed and amount of funding provided	47	150	150	0

Recorder's Office



Rita Vargas, Recorder

MISSION STATEMENT: To serve the citizens of Scott County by working with the state and federal agencies to establish policies and procedures that assure reliable information, encourage good public relations, commitment to quality, open mindedness, recognition of achievement, a diligent environment, equality of service and responsible record retention. -RECORDER-

ACTIVITY/SERVICE:	Recording of Instruments		DEPARTMENT:	Recorder 26	ADMIN
BUSINESS TYPE:	Core	R	ESIDENTS SERVE	D:	All Residents
BOARD GOAL:	Performing Organization	FUND:	01 General	BUDGET:	\$176,148
OUTPUTS		2017-2018	2018-2019	2018-2019	3 MONTH
	011013	ACTUAL	BUDGETED	PROJECTED	ACTUAL
Total Department Appropria	tions	\$777,482	\$872,421	\$872,421	\$174,059

PROGRAM DESCRIPTION:

Record official records of documents effecting title to real estate, maintain a military and tax lien index. Issue recreational vehicle license, titles and liens. Issue hunting and fishing license. Issue certified copies of birth, death and marriage. Report and submit correct fees collected to the appropriate state agencies by the 10th of the month.

PERFORMANCE MEASUREMENT		2017-2018 ACTUAL	2018-2019 BUDGETED	2018-2019 PROJECTED	3 MONTH ACTUAL
OUTCOME:	EFFECTIVENESS:				
Ensure the staff is updated on changes and procedures set by lowa Code or Administrative Rules from state and federal agencies.	Meet with staff quarterly or as needed to openly discuss changes and recommended solutions.	4	4	4	1
Provide notary service to customers	Ensure the notary section of legal documents, request forms to the state and paternity affidavits are correct.	100%	100%	100%	100%
Provide protective covers for recreational vehicles registrations and hunting and fishing license.	Ensures the customer will not lose or misplace documents required for identity. Also protects from the weather.	100%	100%	100%	100%

ACTIVITY/SERVICE:	Public Records		DEPARTMENT:	Recorder 26B	
BUSINESS TYPE:	Core	R	ESIDENTS SERVE	D:	All Residents
BOARD GOAL:	Performing Organization	FUND:	01 General	BUDGET:	\$553,969
OUTPUTS		2017-2018	2018-2019	2018-2019	3 MONTH
0	012013	ACTUAL	BUDGETED	PROJECTED	ACTUAL
Number of real estate docum	ents recorded	34,681	30,500	30,500	8,568
Number of electronic recording	ngs submitted	10,271	11,000	11,000	2,441
Number of transfer tax transactions processed		3,939	4,000	4,000	1,048
Conservation license & recreation regist		4,548	12,000	12,000	1,342

NOTE: Boat registration renewal occur every three years (2016).

PROGRAM DESCRIPTION:

Maintain official records of documents effecting title to real estate and other important documents. Issue conservation license, titles and liens.

PERFORMANCE MEASUREMENT		2017-2018 ACTUAL	2018-2019 BUDGETED	2018-2019 PROJECTED	3 MONTH ACTUAL
OUTCOME:	EFFECTIVENESS:				
Ensure all real estate documents presented for recording are placed on record the same day and correct fee is collected.	Information is available for public viewing within 24 hrs of indexing and scanning and the fees are deposited with Treasurer.	100%	100%	100%	100%
Percent of total real estate documents recorded electronically through e- submission	Available for search by the public and funds are transferred to checking account the same day as processed or early next day.	30%	35%	35%	28%
Ensure outbound mail is returned to customer within four (4) working days	Customer will have record that document was recorded and can be used for legal purposes.	100%	100%	100%	100%

ACTIVITY/SERVICE:	Vital Records		DEPARTMENT:	Recorder 26D	
BUSINESS TYPE:	Core	RI	ESIDENTS SERVE	D:	All Residents
BOARD GOAL:	Performing Organization	FUND:	01 General	BUDGET:	\$142,304
OUTPUTS		2017-2018	2018-2019	2018-2019	3 MONTH
0	01-013	ACTUAL	BUDGETED	PROJECTED	ACTUAL
Number of certified copies re	quested	12,919	13,000	13,000	3,343
Number of Marriage applicati	ons processed	1040	1,100	1,100	338
Number of passports processed		1,479	1,400	1,400	292
Number of passport photos p	processed	1279	1,300	1,300	248

Maintain official records of birth, death and marriage certificates. Issue marriage license, accept passport applications and take photos for applicant.

PERFORMANCE	PERFORMANCE MEASUREMENT		2018-2019 BUDGETED	2018-2019 PROJECTED	3 MONTH ACTUAL
OUTCOME:	EFFECTIVENESS:				
Accept Marriage Applications in person or via mail. These are entered into the database the same day as received .	Immediately process and issue the Marriage Certificate. This eliminates the customer having to return in 3 days to pick up certificate.	100%	100%	100%	100%
Ensure timely processing of funeral home certified copy requests	If received prior to 4pm, process funeral home requests same day they are received.	100%	95%	95%	100%
Ensure all customers passport applications are properly executed the same day the customer submits paperwork.	If received before 2:00 PM the completed applications and transmittal form are mailed to the US Dept of State the same day.	100%	100%	100%	100%
Offer photo service	Customer can have one-stop shopping with passports, and birth or marriage certificate if required plus the photo for passport.	100%	100%	100%	100%

Secondary Roads



Jon Burgstrum, County Engineer

MISSION STATEMENT: To maintain Scott County Roads and Bridges in a safe, efficient, and economical manner and to construct new roads and bridges in the same safe, efficient and economical manner.

ACTIVITY/SERVICE:	SERVICE: Administration		DEPT/PROG:	Secondar	y Roads
BUSINESS TYPE:	Core	RES	DENTS SERVED:		All Residents
BOARD GOAL:	Financially Responsible	FUND:	13 Sec Rds	BUDGET:	\$326,000
OUTPUTS		2017-2018	2018-2019	2018-2019	3 MONTH
	0017013	ACTUAL	BUDGETED	PROJECTED	ACTUAL
Resident Contacts		380	375	375	95
Permits		855	800	800	210

PROGRAM DESCRIPTION:

To provide equal, fair and courteous service for all citizens of Scott County by being accessible, accommodating and responding to the needs of the public by following established policies and procedures.

PERFORMANCE	PERFORMANCE MEASUREMENT		2018-2019 BUDGETED	2018-2019 PROJECTED	3 MONTH ACTUAL
OUTCOME:	EFFECTIVENESS:				
To be Responsive to residents inquiries, complaints, or comments.	Contact resident or have attempted to make contact within 24 hours	100%	100%	100%	100%
To be Responsive to requests for Moving permits	Permit requests approved within 24 Hours	100%	100%	100%	100%
To Provide training for employee development	conduct seasonal safety meetings and send employees to classes for leadership development and certifications as they become available	100%	100%	100%	100%
Timely review of claims	To review claims and make payments within thirty days of invoice.	100%	100%	100%	100%
Evaluations	Timely completion of employee evaluations	98%	98%	98%	98%

ACTIVITY/SERVICE:	Engineering	DEPT/PROG: Secondary Roads			Roads
BUSINESS TYPE:	Core	RES	IDENTS SERVED:		All Residents
BOARD GOAL:	Financially Responsible	FUND:	FUND: 13 Sec Rds BUDGET:		\$533,000
OUTPUTS		2017-2018	2018-2019	2018-2019	3 MONTH
	OUTPUTS	ACTUAL	BUDGETED	PROJECTED	ACTUAL
Project Preparation		6	7	7	0
Project Inspection		4	7	7	3
Projects Let		4	7	7	2

To provide professional engineering services for county projects and to make the most effective use of available funding.

PERFORMANCE	PERFORMANCE MEASUREMENT		2018-2019 BUDGETED	2018-2019 PROJECTED	3 MONTH ACTUAL
OUTCOME:	EFFECTIVENESS:				
To complete project plans accurately to prevent extra work orders.	Extra work order items limited to less than 10% of contract	100%	100%	100%	100%
Give staff the required training to allow them to accurately inspect and test materials during construction	Certification are 100% maintained	100%	100%	100%	100%
Prepare project plans to be let on schedule	100% of projects are let on schedule	100%	100%	100%	100%
Engineer's Estimates	Estimates for projects are within 10% of Contract	95%	95%	95%	95%

ACTIVITY/SERVICE:	Construction	DEPT/PROG: Secondary Roads			;
BUSINESS TYPE:	Core	RESIDENTS SERVED: All Resid			All Residents
BOARD GOAL:	Financially Responsible	FUND:	13 Sec Rds	BUDGET:	\$2,070,000
OUTPUTS		2017-2018	2018-2019	2018-2019	3 MONTH
0	UIFUIS	ACTUAL	BUDGETED	PROJECTED	ACTUAL
Bridge Replacement		1	3	3	0
Federal and State Dollars		\$260,000	\$3,000,000	\$3,000,000	\$2,000,000
Pavement Resurfacing		3	3	3	3
Culvert Replacement		1	4	4	1

To provide for the best possible use of tax dollars for road and bridge construction by (A) using the most up to date construction techniques and practices therefore extending life and causing less repairs, (B) analyzing the existing system to determine best possible benefit to cost ratio and (C) by providing timely repairs to prolong life of system.

PERFORMANCE MEASUREMENT		2017-2018 ACTUAL	2018-2019 BUDGETED	2018-2019 PROJECTED	3 MONTH ACTUAL
OUTCOME:	EFFECTIVENESS:				
To make use of Federal and State funds for Bridge replacements within Federal and State Constraints	To not allow our bridge fund to exceed a 3 year limit	100%	100%	100%	100%
To fully utilize Federal and State FM dollars for road construction	Keep our State FM balance not more than two years borrowed ahead and to use all Federal funds as they become available.	100%	100%	100%	100%
Replace culverts as scheduled in five year plan	All culverts will be replaced as scheduled	100%	100%	100%	100%
Complete construction of projects	Complete construction of projects within 110% of contract costs	100%	100%	100%	100%

ACTIVITY/SERVICE:	Rock Resurfacing		DEPT/PROG:	Secondary Roads	3
BUSINESS TYPE:	Core	RESIDENTS SERVED: All Res		All Residents	
BOARD GOAL:	Great Place to Live	FUND:	FUND: 13 Sec Rds BUDGET:		\$1,150,000
OUTPUTS		2017-2018	2018-2019	2018-2019	3 MONTH
	001-013	ACTUAL	BUDGETED	PROJECTED	ACTUAL
Blading - Miles		391	379	379	379
Rock Program - Miles		120	120	120	120

To provide a safe, well-maintained road system by utilizing the latest in maintenance techniques and practices at a reasonable cost while providing the least possible inconvenience to the traveling public.

PERFORMANCE	PERFORMANCE MEASUREMENT		2018-2019	2018-2019	3 MONTH
			BUDGETED	PROJECTED	ACTUAL
OUTCOME:	EFFECTIVENESS:				
To insure adequate maintenance blading of gravel roads	Every mile of gravel road is bladed in accordance with established best practices when weather conditions permit.	100%	100%	100%	100%
Maintain a yearly rock resurfacing program to insure enough thickness of rock	Insure enough thickness of rock to avoid mud from breaking through the surface on 90% of all Gravel Roads (frost Boils excepted)	100%	100%	100%	100%
Provide instruction to Blade operators on proper techniques	Maintain proper crown and eliminate secondary ditches on 95% of gravel roads	100%	100%	100%	100%

ACTIVITY/SERVICE:	Snow and Ice Control	DEPT/PROG: Secondary Roads			3
BUSINESS TYPE:	Core	RESIDENTS SERVED: All Resid			All Residents
BOARD GOAL:	Great Place to Live	FUND:	13 Sec Rds	BUDGET:	\$491,000
OUTPUTS		2017-2018	2018-2019	2018-2019	3 MONTH
	OUTPUTS		BUDGETED	PROJECTED	ACTUAL
Tons of salt used		1200	1700	1700	0
Number of snowfalls less that	an 2"	9	9 15 15		0
Number of snowfalls betwee	n 2" and 6"	2 6 6		0	
Number of snowfalls over 6"		2	3	3	0

To provide modern, functional and dependable methods of snow removal to maintain a safe road system in the winter months.

PERFORMANCE	PERFORMANCE MEASUREMENT		2018-2019	2018-2019	3 MONTH
		ACTUAL	BUDGETED	PROJECTED	ACTUAL
OUTCOME:	EFFECTIVENESS:				
In accordance with our snow policy, call in staff early after an overnight snow event	All snow routes will have one round complete within 2 hours of start time when event is 4 inches or less, within 3 hours when between 4 and 6 inches	100%	100%	100%	100%
Keep adequate stores of deicing materials and abrasives	Storage facilities not to be less than 20% of capacity	100%	100%	100%	100%
To make efficient use of deicing and abrasive materials.	Place deicing and abrasive materials on snow pack and ice within 2 hours of snow clearing.	100%	100%	100%	100%

ACTIVITY/SERVICE:	Asset Movement	DEPT/PROG: Secondary Roads			5
BUSINESS TYPE:	Core Service	RESIDENTS SERVED: All Resid			All Residents
BOARD GOAL:	Extend our Resources	FUND:	13 Sec Rds	BUDGET:	\$456,000
OUTPUTS		2017-2018	2018-2019	2018-2019	3 MONTH
0	01F013	ACTUAL	BUDGETED	PROJECTED	ACTUAL
Cost for Buildings and Groun	ds	\$95,689	\$90,000	\$90,000	\$14,590
Cost per unit for service		\$217	\$300	\$300	\$173
Average time of Service		180 minutes	180 minutes	180 minutes	180 minutes
Cost per unit for repair		\$321	\$450	\$450	\$381

To provide modern, functional and dependable equipment in a ready state of repair so that general maintenance of County roads can be accomplished at the least possible cost and without interruption.

		2017-2018	2018-2019	2018-2019	3 MONTH
		ACTUAL	BUDGETED	PROJECTED	ACTUAL
OUTCOME:	EFFECTIVENESS:				
Provide resources to maintain a high level of aesthetic appeal to all Secondary Road buildings and property.		100%	100%	100%	100%
To maintain high levels of service to Secondary Road Equipment.	Service equipment within 10% of Manufactured recommended Hours or miles	100%	100%	100%	100%
To perform cost effective repairs to Equipment	Cost of repairs per unit to below \$550	100%	100%	100%	100%
To maintain cost effective service	Cost of service per unit to below \$300	100%	100%	100%	100%
Office relocation and shop remodel project	Progress of project based on expenditures as related to Contract Amount	100%	100%	100%	100%

ACTIVITY/SERVICE:	Traffic Control	DEPT/PROG: Secondary Roads			3
BUSINESS TYPE:	Core	RESIDENTS SERVED: All Reside			All Residents
BOARD GOAL:	Financially Responsible	FUND:	13 Sec Rds	BUDGET:	\$304,500
OUTPUTS		2017-2018	2018-2019	2018-2019	3 MONTH
	001-013	ACTUAL	BUDGETED	PROJECTED	ACTUAL
Number of Signs		7101	7,101	7,101	7,101
Miles of markings		183	183	183	183

To provide and maintain all traffic signs and pavement markings in compliance with Federal Standards.

PERFORMANCE	PERFORMANCE MEASUREMENT		2018-2019	2018-2019	3 MONTH
		ACTUAL	BUDGETED	PROJECTED	ACTUAL
OUTCOME:	EFFECTIVENESS:				
Maintain all signs and pavement markings	Hold cost per mile for signs, paint, and traffic signals to under \$325/mile	100%	100%	100%	100%
Maintain pavement markings to Federal standards	Paint all centerline each year and half of all edge line per year	100%	100%	100%	100%
Maintain all sign reflectivity to Federal Standards	Replace 95% of all signs at end of reflective coating warranty	95%	95%	95%	95%

ACTIVITY/SERVICE:	Road Clearing / Weed Spray		DEPT/PROG:	Secondary Roads	3
BUSINESS TYPE:	Core	RES	IDENTS SERVED	:	All Residents
BOARD GOAL:	Financially Responsible	FUND:	13 Sec Rds	BUDGET:	\$231,000
OUTPUTS		2017-2018	2018-2019	2018-2019	3 MONTH
	01-015	ACTUAL	BUDGETED	PROJECTED	ACTUAL
Roadside Miles		1148	1,148	1,148	1,148
Percent of Road Clearing Bu	dget Expended	95.00%	95.00% 95.00% 95.00% 3		31.00%

To maintain the roadsides to allow proper sight distance and eliminate snow traps and possible hazards to the roadway and comply with State noxious weed standards.

PERFORMANCE MEASUREMENT		2017-2018	2018-2019	2018-2019	3 MONTH
		ACTUAL	BUDGETED	PROJECTED	ACTUAL
OUTCOME:	EFFECTIVENESS:				
Remove brush from County Right of way at intersections	Keep brush clear for sight distance at all intersections per AASHTO Standards	95%	95%	95%	95%
Remove brush from County Right of way on Gravel Roads to remove snow traps and improve drainage	Keep brush from causing snow traps on Gravel roads	80%	80%	80%	80%
Remove brush from County Right of way on Paved Roads to remove snow traps and improve drainage	Keep brush from causing snow traps on Paved roads	95%	95%	95%	95%
To maintain vegetation free shoulders on paved roads	Maintain a program that eliminates vegetation on all paved road shoulders	90%	90%	90%	90%
To stay within State requirements on Noxious weeds	Keep all noxious weeds out of all county right of way	90%	90%	90%	90%

ACTIVITY/SERVICE:	Roadway Maintenance	DEPT/PROG: Secondary Roads			3
BUSINESS TYPE:	Core	RES	IDENTS SERVED	:	All Residents
BOARD GOAL:	Financially Responsible	FUND:	13 Sec Rds	BUDGET:	\$1,730,000
OUTPUTS		2017-2018	2018-2019	2018-2019	3 MONTH
	017013	ACTUAL	BUDGETED	PROJECTED	ACTUAL
Miles of Roadside		1148	1,148	1,148	1,148
Number of Bridges and Culv	erts over 48"	650	650 650 650 6		650

To provide proper drainage for the roadway and eliminate hazards to the public on the shoulders.

PERFORMANC	PERFORMANCE MEASUREMENT		2018-2019	2018-2019	3 MONTH
		ACTUAL	BUDGETED	PROJECTED	ACTUAL
OUTCOME:	EFFECTIVENESS:				
Maintain an active ditch cleaning program	Clean a minimum of 5500 lineal feet of ditch per year	100%	100%	100%	100%
Blade shoulders to remove edge rut	Bring up shoulders on all paved roads at least twice a year	100%	100%	100%	100%

ACTIVITY/SERVICE:	Macadam	DEPT/PROG: Secondary Roads			
BUSINESS TYPE:	Core	RESI	DENTS SERVED:		All Residents
BOARD GOAL:	Financially Responsible	FUND:	13 Sec Rds	BUDGET:	\$160,000
		2017-2018	2018-2019	2018-2019	3 MONTH
	OUTPUTS	ACTUAL	BUDGETED	PROJECTED	ACTUAL
Number of potential Macada	m projects	24	24	24	24
Cost of Macadam stone per	ton	\$7.90 \$8.10 \$8.10		\$8.10	
Number of potential Stabilized Base projects		10	11	11	11
Cost per mile of Stabilized P	rojects	\$40	\$40,000	\$40,000	\$40,000

To provide an inexpensive and effective method of upgrading gravel roads to paved roads.

PERFORMANCE MEASUREMENT		2017-2018	2018-2019	2018-2019	3 MONTH
		ACTUAL	BUDGETED	PROJECTED	ACTUAL
OUTCOME:	EFFECTIVENESS:				
Maintain an active Macadam and Stabilized Base program	Complete at least one macadam project per year and/or one Stabilized Base Project per year.	100%	100%	100%	100%
Review culverts on macadam project for adequate length	Extend short culverts as per hydrolic review	100%	100%	100%	100%

Sheriff's Office



Tim Lane, Sheriff's Office

MISSION STATEMENT: To provide progressive public safety to fulfill the diverse needs of citizens through the expertise of our professional staff and utilization of all available resources.

ACTIVITY/SERVICE:	Sheriff's Administration		DEPARTMENT:	Sheriff	
BUSINESS TYPE:	Core	R	ESIDENTS SERVE	D:	All Residents
BOARD GOAL:	Performing Organization	FUND:	01 General	BUDGET:	\$573,802
OUTPUTS		2017-2018	2018-2019	2018-2019	3 MONTH
	0017013	ACTUAL	BUDGETED	PROJECTED	ACTUAL
Ratio of administrative sta	ff to personnel of $< $ or = 4.5%	3.00%	3.00%	3.00%	3.03%

PROGRAM DESCRIPTION:

DEDEODMANO		2017-2018	2018-2019	2018-2019	3 MONTH
PERFORMANCE MEASUREMENT		ACTUAL	BUDGETED	PROJECTED	ACTUAL
OUTCOME:	EFFECTIVENESS:				
<2%	All supply orders >\$50 will be cross-referenced against 3 suppliers to ensure lowest price and greatest value.	3	3	3	3
Decrease the number of exceptions on purchase card exception report	2% of PC purchases will be included on the exception report, with all exceptions being cleared by the next PC cycle.	<2%	<2%	<2%	<2%
All payroll will be completed and submitted by deadline.	100% of Sheriff's Office payroll will be completed by the end of business on the Tuesday following payroll Monday.	100%	100%	100%	100%

ACTIVITY/SERVICE:	Traffic Enforcement	DEPARTMENT: Sheriff				
BUSINESS TYPE:	Core	RESIDENTS SERVED: All Re			All Residents	
BOARD GOAL:	Performing Organization	FUND:	01 General	BUDGET:	\$3,518,256	
OUTPUTS		2017-2018	2018-2019	2018-2019	3 MONTH	
	001-013	ACTUAL	BUDGETED	PROJECTED	ACTUAL	
Number of traffic contacts		3922	3,000	3,000	1,227	

Uniformed law enforcement patrolling Scott County to ensure compliance of traffic laws and safety of citizens and visitors to Scott County.

PERFORMANCE MEASUREMENT		2017-2018 ACTUAL	2018-2019 BUDGETED	2018-2019 PROJECTED	3 MONTH ACTUAL
OUTCOME:	EFFECTIVENESS:				
To increase the number of hours of traffic safety enforcement/seat belt enforcement.	Complete 1,200 hours of traffic safety enforcement/seat belt enforcement.	836.25	1,200	1,200	144
Reduce the amount of traffic accidents in Scott County.	Reduce the number of traffic accidents from previous fiscal year.	476	300	300	211
Respond to calls for service in a timely manner	Respond to calls for service within 7.5 minutes	8.70	7.25	7.25	8.42

ACTIVITY/SERVICE:	Jail	DEPARTMENT: Sheriff			
BUSINESS TYPE:	Core	R	ESIDENTS SERVE	D:	All Residents
BOARD GOAL:	Performing Organization	FUND: 01 General BUDGET:			\$9,087,084
OUTPUTS		2017-2018	2018-2019	2018-2019	3 MONTH
0	UIFUIS	ACTUAL	BUDGETED	PROJECTED	ACTUAL
Inmate instances of program	ming attendance	26,028	28,000	28,000	6,876
The number of inmate and st	aff meals prepared	316,042	320,000	320,000	80,636
Jail occupancy		286	295	295	290
Number of inmate/prisoner tr	ansports	1748	1850	1850	760

Provide safe and secure housing and care for all inmates in the custody of the Sheriff.

PERFORMANCE MEASUREMENT		2017-2018 ACTUAL	2018-2019 BUDGETED	2018-2019 PROJECTED	3 MONTH ACTUAL
OUTCOME:	EFFECTIVENESS:	ACTORE	DODGETED		ACTORE
Operate a secure jail facility	Maintain zero escapes from the Jail facility	0	0	0	0
Operate a safe jail facility	Maintain zero deaths within the jail facility	0	0	0	0
Classification of prisoners	100 % of all prisoners booked into the Jail will be classified per direct supervision standards.	100	100	100	100

ACTIVITY/SERVICE:	Civil		DEPARTMENT:	Sheriff	
BUSINESS TYPE:	Core	R	ESIDENTS SERVE	:D:	All Residents
BOARD GOAL:	Performing Organization	FUND:	01 General	BUDGET:	\$404,984
		2017-2018	2018-2019	2018-2019	3 MONTH
	OUTPUTS	ACTUAL	BUDGETED	PROJECTED	ACTUAL
Number of attempts of service	vice made.	17,742	18,000	18,000	4,420
Number of papers received	d.	11,319 11,500 11,500		2,757	
Cost per civil paper received.		\$34.12	\$30.00	\$30.00	\$31.83

Serve civil paperwork in a timely manner.

DEDEODMANCE		2017-2018	2018-2019	2018-2019	3 MONTH
PERFORMANCE MEASUREMENT		ACTUAL	BUDGETED	PROJECTED	ACTUAL
OUTCOME:	EFFECTIVENESS:				
Timely service for mental injunctions and protective orders	All mental injunctions and protective orders will be attempted the same day of receipt.	1	1	1	1
No escapes during transportation of mental committals	Zero escapes of mental committals during transportation to hospital facilities	0	0	0	0
Timely service of civil papers	Number of days civil papers are served. All civil papers will be attempted at least one time within the first 7 days of receipt.	2.36	3	3	2
Increase percentage of papers serviced	Successfully serve at least 93% of all civil papers received	99.0%	95.0%	95.0%	98.0%

ACTIVITY/SERVICE:	Investigations		DEPARTMENT:	Sheriff	
BUSINESS TYPE:	Core	RESIDENTS SERVED: All Re			All Residents
BOARD GOAL:	Performing Organization	FUND:	01 General	BUDGET:	\$1,001,706
OUTPUTS		2017-2018	2018-2019	2018-2019	3 MONTH
	0017013	ACTUAL	BUDGETED	PROJECTED	ACTUAL
Crime Clearance Rate		76%	60%	60%	75%

Investigates crime for prosecution.

PERFORMANCE	PERFORMANCE MEASUREMENT		2018-2019 BUDGETED	2018-2019 PROJECTED	3 MONTH ACTUAL
OUTCOME:	EFFECTIVENESS:				
Complete home compliance checks on sex offenders in Scott County.	Complete 415 home compliance checks annually on sex offenders	242	500	500	0
To increase drug investigations by the Special Operations Unit	Investigate 140 new drug related investigations per quarter	200	175	175	45
To increase the number of follow up calls with victims of cases of sexual assault, child abuse and domestic violence.	Increase the number of follow up calls with reviewed sexual assault, child abuse and domestic violence cases by 100 per quarter	135	95	95	14
Increase burglary and theft investigations	100% of burglaries and thefts will be checked against local pawn shops' records	100%	100%	100%	100%

ACTIVITY/SERVICE:	Bailiff's		DEPARTMENT:	Sheriff	
BUSINESS TYPE:	Core	R	ESIDENTS SERVE	D:	All Residents
BOARD GOAL:	Performing Organization	FUND:	01 General	BUDGET:	\$981,253
OUTPUTS		2017-2018	2018-2019	2018-2019	3 MONTH
	011013	ACTUAL	BUDGETED	PROJECTED	ACTUAL
Number of prisoners handle	d by bailiffs	10,278	10,000	10,000	3,117
Number of warrants served	by bailiffs	1,401	1,250	1,250	422

Ensures a safe environment for the Scott County Courthouse, courtrooms and Scott County campus.

PERFORMANCE	MEASUREMENT	2017-2018 ACTUAL	2018-2019 BUDGETED	2018-2019 PROJECTED	3 MONTH ACTUAL
OUTCOME:	EFFECTIVENESS:				
No escapes during transporting inmates to and from court	Allow zero escapes when transporting inmates to and from court in the Scott County Complex	0	0	0	0
No escapes when transporting inmates from one facility to another	Allow zero escapes when transporting inmates from one facility to another	0	0	0	0
No weapons will be allowed in the Scott County Courthouse or Administration Building	Allow zero weapons into the Scott County Courthouse or Administration Building beginning January 1, 2011	0	0	0	0
No injuries to courthouse staff or spectators during trial proceedings	Ensure zero injuries to courthouse staff or spectators during trial proceedings	0	0	0	0

ACTIVITY/SERVICE:	Civil Support		DEPARTMENT:	Sheriff	
BUSINESS TYPE:	Core	R	ESIDENTS SERVE	D:	All Residents
BOARD GOAL:	Great Place to Live	FUND:	01 General	BUDGET:	\$420,172
OUTPUTS		2017-2018	2018-2019	2018-2019	3 MONTH
	011013	ACTUAL	BUDGETED	PROJECTED	ACTUAL
Maintain administrative cost	s to serve paper of < \$30	\$33.90	\$33.00	\$33.00	\$30.72
Number of civil papers recei	ved for service	11,319 11,500 11,500		2,757	

Ensures timely customer response to inquiries for weapons permits, civil paper service and record requests.

PERFORMANCE	MEASUREMENT	2017-2018 ACTUAL	2018-2019 BUDGETED	2018-2019 PROJECTED	3 MONTH ACTUAL
OUTCOME:	EFFECTIVENESS:				
Timely process of civil papers.	Civil papers, excluding garnishments, levies and sheriff sales, will be entered and given to a civil deputy within 3 business days.	<3	<3	<3	<3
Respond to weapons permit requests in a timely fashion.	All weapons permit requests will be completed within 30 days of application.	<30	<30	<30	<30
Timely process of protective orders and mental injunctions.	All protective orders and mental injunctions will be entered and given to a civil deputy for service the same business day of receipt.	1	1	1	1
Timely response to requests for reports/records	All report and record requests will be completed within 72 hours of receipt	<72	<72	<72	<72



MISSION STATEMENT: To enhance county services for citizens and county departments by providing effective management and coordination of services.

ACTIVITY/SERVICE:	ACTIVITY/SERVICE: Legislative Policy and Policy Dev		DEPT/PROG:	BOS	
BUSINESS TYPE:	Choose One	R	ESIDENTS SERVI	ED:	All Residents
BOARD GOAL:	Choose One	FUND:	01 General	BUDGET:	\$178,154
OUTPUTS		2017-2018	2018-2019	2018-2019	3 MONTH
	OUTPUTS		BUDGETED	PROJECTED	ACTUAL
Number of special meeting	gs with brds/comm and agencies	24*	35	35	1
Number of agenda discuss	sion items	57	BUDGETED PROJECTED		11
Number of special non-biw	veekly meetings	26	40	40	2

PROGRAM DESCRIPTION:

Formulate clear vision, goals and priorities for County Departments. Legislate effective policies and practices that benefit and protect County residents. Plan for and adopt policies and budgets that provide for long term financial stability.

PERFORMANCE MEASUREMENT		2017-2018 ACTUAL	2018-2019 BUDGETED	2018-2019 PROJECTED	3 MONTH ACTUAL
OUTCOME:	EFFECTIVENESS:				
Participate in special meetings and discussions to prepare for future action items.	95% attendance at the committee of the whole discussion sessions for Board action.	97%	95%	95%	94%

ACTIVITY/SERVICE:	Intergovernmental Relations		DEPT/PROG:	BOS 29A	
BUSINESS TYPE:	Choose One	R	ESIDENTS SERVE	D:	
BOARD GOAL:	Choose One	FUND:	01 General	BUDGET:	178,154
OUTPUTS		2017-2018	2018-2019	2018-2019	3 MONTH
		ACTUAL	BUDGETED	PROJECTED	ACTUAL
Attendance of members at	Bi-State Regional Commission	29/36	34/36	34/36	7/36
Attendance of members at	State meetings	100%	100%	100%	0/na%
Attendance of members at	boards and commissions mtgs	98%	90%	90%	0/na%
Attendance of members at	city council meetings	na	na	na	0/na%

Provide leadership in the Quad Cities and especially in Scott County to create partnerships that enhance the quality of life of the residents. Collaborate with other organizations seen as vital to Scott County's success. Be a model for other jurisdictions.

PERFORMANCE	PERFORMANCE MEASUREMENT		2018-2019 BUDGETED	2018-2019 PROJECTED	3 MONTH ACTUAL
OUTCOME:	EFFECTIVENESS:				
Board members serve as ambassadors for the County and strengthen intergovernmental relations.	Percent attendance of board members at intergovernmental meetings.	94%	95%	95%	90%

Treasurer



Bill Fennelly, County Treasurer

MISSION STATEMENT: To provide consistent policies and procedures for all citizens by offering skillful, efficient, responsive, versatile, involved, courteous and excellent customer service (SERVICE).

ACTIVITY/SERVICE:	Tax Collections		DEPARTMENT:	Treasurer	
BUSINESS TYPE:	Core	R	ESIDENTS SERVE	D:	All Residents
BOARD GOAL:	Core Service with Pride	FUND:	01 General	BUDGET:	\$592,977
OUTPUTS		2017-2018	2018-2019	2018-2019	3 MONTH
	001-013	ACTUAL	BUDGETED	PROJECTED	ACTUAL
Issue tax/SA statements a	nd process payments	198,118	190,000	190,000	164,756
Issue tax sale certificates		1,015	1,000	1,000	0
Process elderly tax credit applications		669	700	700	52

PROGRAM DESCRIPTION:

Collect all property taxes and special assessments due within Scott County. Report to each taxing authority the amount collected for each fund. Send, before the 15th of each month, the amount of tax revenue, special assessments, and other moneys collected for each taxing authority in the County for direct deposit into the depository of their choice.

PERFORMANCE MEASUREMENT		2017-2018	2018-2019	2018-2019	3 MONTH
		ACTUAL	BUDGETED	PROJECTED	ACTUAL
OUTCOME:	EFFECTIVENESS:				
Mail all collection reports to taxing authorities prior to the 10th of each month.	Start apportioning process immediately after the close of the month to ensure completion in a timely manner.	100%	100%	100%	100%
Serve 80% of customers within 15 minutes of entering que.	Provide prompt customer service by ensuring proper staffing levels.	89.97%	85.00%	85.00%	88.77%

ACTIVITY/SERVICE:	Motor Vehicle Reg - Courthouse		DEPARTMENT:	Treasurer	
BUSINESS TYPE:	Core	R	ESIDENTS SERVE	D:	All Residents
BOARD GOAL:	Financially Responsible	FUND:	01 General	BUDGET:	\$637,545
OUTPUTS		2017-2018	2018-2019	2018-2019	3 MONTH
00	1F013	ACTUAL	BUDGETED	PROJECTED	ACTUAL
Number of vehicle renewals pr	ocessed	116,158	151,000	151,000	30,403
Number of title and security int	erest trans. processed	91,217	83,000	83,000	21,489
Number of junking & misc. transactions processed		23,146	19,000	19,000	5,005

Provide professional motor vehicle service for all citizens. The Treasurer shall issue, renew, and replace lost or damaged vehicle registration cards or plates and issue and transfer certificates of title for vehicles.

PERFORMANCE MEASUREMENT		2017-2018 ACTUAL	2018-2019 BUDGETED	2018-2019 PROJECTED	3 MONTH ACTUAL
OUTCOME:	EFFECTIVENESS:				
Serve 85% of customers within 15 minutes of entering queue.	Provide prompt customer service by ensuring proper staffing levels.	89.97%	85.00%	85.00%	88.77%
Retain \$1.5 million in Motor Vehicle revenues.	Maximize revenue retained by the County.	\$1,795,398	\$1,804,000	\$1,804,000	\$431,728

ACTIVITY/SERVICE:	County General Store		DEPARTMENT:	Treasurer	
BUSINESS TYPE:	Core	RI	ESIDENTS SERVE	D:	All Residents
BOARD GOAL:	Financially Responsible	FUND:	01 General	BUDGET:	\$509,369
OUTPUTS		2017-2018	2018-2019	2018-2019	3 MONTH
0	UIFUIS	ACTUAL	BUDGETED	PROJECTED	ACTUAL
Total dollar amount of proper	ty taxes collected	14,189,200	14,000,000	14,000,000	11,946,180
Total dollar amount of motor	vehicle plate fees collected	8,480,006	7,750,000	7,750,000	1,934,470
Total dollar amt of MV title & security interest fees collected		4,352,472	4,200,000	4,200,000	1,348,964

Professionally provide any motor vehicle and property tax services as well as other County services to all citizens at a convenient location through versatile, courteous and efficient customer service skills.

PERFORMANCE MEASUREMENT		2017-2018	2018-2019	2018-2019	3 MONTH
		ACTUAL	BUDGETED	PROJECTED	ACTUAL
OUTCOME:	EFFECTIVENESS:				
Serve 80% of customers within 15 minutes of entering queue.	Provide prompt customer service by ensuring proper staffing levels.	79.50%	85.00%	85.00%	
Process at least 4.5% of property taxes collected.	Provide an alternative site for citizens to pay property taxes.	4.72%	4.50%	4.50%	8.33%
Process at least 29% of motor vehicle plate fees collected.	Provide an alternative site for citizens to pay MV registrations.	26.14%	27.00%	27.00%	24.84%
	1	Downtown		CGS	

Property Tax	131,384,343	11,946,180
MV Fees	5,853,850	1,934,470
MV Fixed Fees	4,849,495	1,348,964

ACTIVITY/SERVICE:	Accounting/Finance	DEPARTMENT: Treasurer			rer
BUSINESS TYPE:	Core	RESIDENTS SERVED: All Res			All Residents
BOARD GOAL:	Financially Responsible	FUND:	01 General	BUDGET:	\$517,987
OUTPUTS		2017-2018	2018-2019	2018-2019	3 MONTH
	UIFUIS	ACTUAL	BUDGETED	PROJECTED	ACTUAL
Number of receipts issued		9,244	9,500	9,500	2,139
Number of warrants/checks p	aid	10,421	10,500	10,500	2,616
Dollar amount available for investment annually		456,433,061	450,000,000	450,000,000	228,816,000

Provide professional accounting, cash handling, and investment services to Scott County following generally accepted accounting principles.

PERFORMANCE	PERFORMANCE MEASUREMENT		2018-2019	2018-2019	3 MONTH
			BUDGETED	PROJECTED	ACTUAL
OUTCOME:	EFFECTIVENESS:				
Investment earnings at least 10 basis points above Federal Funds rate.	Invest all idle funds safely, with proper liquidity, and at a competitive rate.	92%	90%	90%	98%

BI-STATE REGIONAL COMMISSION

Director: Denise Bulat, Phone: 309-793-6300, Website: bistateonline.org

MISSION STATEMENT: To serve as a forum for intergovernmental cooperation and delivery of regional programs and to assist member local governments in planning and project development.

ACTIVITY/SERVICE: Metropolitan Planning Organization		ion (MPO)	DEPARTMENT:	Bi-State	
BUSINESS TYPE:	Core	R	ESIDENTS SERVE	:D:	All Urban
BOARD GOAL:	Economic Growth	FUND:	01 General	BUDGET:	\$27,074
		2017-2018	2018-2019	2018-2019	3 MONTH
	OUTPUTS		BUDGETED	PROJECTED	ACTUAL
Urban Transportation Policy &	Technical Committee meetings	18	14	14	4
Urban Transportation Improve	Urban Transportation Improvement Program document		1	1	0
Mississippi River Crossing meetings		10	6	6	1
Bi-State Trail Committee & Air Quality Task Force meetings		8	8	8	2

PROGRAM DESCRIPTION:

Regional Urban Transportation Planning

PERFORMANCE MEASUREMENT		2017-2018 ACTUAL	2018-2019 BUDGETED	2018-2019 PROJECTED	3 MONTH ACTUAL
OUTCOME:	EFFECTIVENESS:				
2019	Maintain the region's eligibility for federal /state highway funds.	\$4.2 Million of transportation improvement programmed	\$5.85 Million of transportation improvement programmed	\$5.85 Million of transportation improvement programmed	\$5.85 Million of transportation improvement programmed

ACTIVITY/SERVICE:	Regional Planning Agency (RPA)		DEPARTMENT:	Bi-State	
BUSINESS TYPE:	Core	R	ESIDENTS SERVE	D:	All Urban
BOARD GOAL:	Economic Growth	FUND:	01 General	BUDGET:	\$2,320
OUTPUTS		2017-2018	2018-2019	2018-2019	3 MONTH
0	01F013	ACTUAL	BUDGETED	PROJECTED	ACTUAL
Region 9 Transportation Polic	cy & Technical Committee meetings	5	6	6	3
Region 9 Transportation Impr	ovement Program document	1	1	1	1
Transit Development Plan		1	1	1	1

Regional Rural Transportation Planning

DEDEODMANCE	PERFORMANCE MEASUREMENT		2018-2019	2018-2019	3 MONTH
FERFORMANCE	MEASUREMENT	ACTUAL	BUDGETED	PROJECTED	ACTUAL
OUTCOME:	EFFECTIVENESS:				
Road & trail construction; air quality, transit, GIS, grant applications	Maintain the region's eligibility for federal /state highway funds.	\$1.8 Million of transportation improvement programmed	\$1.4 Million of transportation improvement programmed	\$1.4 Million of transportation improvement programmed	\$1.4 Million of transportation improvement programmed

ACTIVITY/SERVICE: Regional Economic Development		nt Planning	DEPARTMENT:	Bi-State	
BUSINESS TYPE:	Core	R	ESIDENTS SERVE	D:	All Urban
BOARD GOAL:	Economic Growth	FUND:	01 General	BUDGET:	\$13,151
OUTPUTS		2017-2018	2018-2019	2018-2019	3 MONTH
	001-013	ACTUAL	BUDGETED	PROJECTED	ACTUAL
Comprehensive Economic	Development Strategy document	1	1	1	0
Maintain Bi-State Regional data portal & website		1	1	1	1
EDA funding grant applications		1	2	2	0
Small Business Loans in region		2	3	3	0

Regional Economic Development Planning

PEPEOPMANCE	PERFORMANCE MEASUREMENT		2018-2019	2018-2019	3 MONTH
T EKT OKMANCE	WEASOREMENT	ACTUAL	BUDGETED	PROJECTED	ACTUAL
OUTCOME:	EFFECTIVENESS:				
Census Data Repository, region data portal, EDA funded projects in the region	Maintain the region's eligibility for federal economic development funds.	100%	100%	100%	22%
Protect and expand existing Rock Island Arsenal functions and support systems	Regional coordination, cooperation and communication for legislative technical assistance contracts	0%	0%	0%	0%

ACTIVITY/SERVICE:	Regional Services	DEPARTMENT: Bi-State				
BUSINESS TYPE:	Core	R	ESIDENTS SERVE	D:	All Urban	
BOARD GOAL:	Economic Growth	FUND:	01 General	BUDGET:	\$34,810	
OUTPUTS		2017-2018	2018-2019	2018-2019	3 MONTH	
	0012013	ACTUAL	BUDGETED	PROJECTED	ACTUAL	
Joint purchasing bids and	purchases	19	19	19	5	
Administrator/Elected/Dep	artment Head meetings	37	37 25 25		8	

Coordination of Intergovernmental Committees & Regional Programs

DEREORMANCE	PERFORMANCE MEASUREMENT		2018-2019	2018-2019	3 MONTH
		ACTUAL	BUDGETED	PROJECTED	ACTUAL
OUTCOME:	EFFECTIVENESS:				
Regional coordination, cooperation and communication for implementation of joint efforts	Maintain the region's cooperation and cost savings in joint efforts	100%	100%	100%	25%

Center for Alcohol & Drug Services, Inc. (CADS)

Director: Joe Cowley, phone: 563-322-2667, Website: www.cads-ia.com

MISSION STATEMENT: The Center for Alcohol & Drug Services, Inc. is a non-profit organization established to provide quality substance abuse education, prevention, assessment, treatment, and referral services.

ACTIVITY/SERVICE:	Detoxification, Evaluation & Treatment	DEPARTMEN	DEPARTMENT:			
BUSINESS TYPE:	Core	RESIDENTS SERVED: 97			975	
BOARD GOAL:	Performing Organization	FUND:	01 General	BUDGET:	145,500	
OUTPUTS		2017-2018	2018-2019	2018-2019	3 MONTH	
		ACTUAL	BUDGETED	PROJECTED	ACTUAL	
Number of admissions t	to the detoxification unit.	755	900	900	179	

PROGRAM DESCRIPTION:

The Center for Alcohol & Drug Services, Inc. will provide social (non-medical) detoxification services, evaluations, and treatment services at our Country Oaks residential facility.

PERFORM	PERFORMANCE MEASURE		2018-2019	2018-2019	3 MONTH
		ACTUAL	BUDGETED	PROJECTED	ACTUAL
OUTCOME:	EFFECTIVENESS:				
Clients will successfully complete detoxification.	Clients who enter detoxification will successfully complete that process and not discharge against advice.	96%	95%	95%	97%
Clients will successfully complete detoxification.	Clients who complete detoxification will transition to a lower level of care.	57%	50%	50%	60%

ACTIVITY/SERVICE:	Criminal Justice Program	DEPARTMENT: CADS			
BUSINESS TYPE:	Core	RI	ESIDENTS SERVE	:D:	225
BOARD GOAL:	Performing Organization	FUND:	01 General	BUDGET:	\$395,432
OUTPUTS		2017-2018	2018-2019	2018-2019	3 MONTH
		ACTUAL	BUDGETED	PROJECTED	ACTUAL
Number of criminal just	ice clients provided case management.	509	475	475	124
Number of Clients adm Program.	itted to the Jail Based Treatment	91	100	100	28
Number of Scott County	y Jail inmates referred to Country Oaks.	50	50	50	13

The CENTER will provide services for criminal justice clients referred from the Scott County Jail, the Courts, or other alternative programs in the Jail Based Treatment Program and/or in any of the CENTER'S continuum of care (residential, half way house, outpatient, or continuing care).

PERFORMAN	CE MEASURE	2017-2018 ACTUAL	2018-2019 BUDGETED	2018-2019 PROJECTED	3 MONTH ACTUAL
OUTCOME:	EFFECTIVENESS:				
Case management will improve the retention of high risk criminal justice clients in treatment.	An average of eight case management contacts will be provided to the 225 high risk criminal justice clients.	22	8	8	11
Case management will improve the retention of high risk criminal justice clients in treatment.	Clients will stay engaged in treatment for at least 125 days.	138	150	150	134
Offenders who complete the in- jail portion of the program and return to the community will continue with services at CADS.	Clients will remain involved with treatment services for at least 30 days after release from jail.	90%	90%	90%	100%
Offenders who complete the in- jail portion of the program and return to the community will continue with services at CADS.	Clients will successfully complete all phases of the Jail Based Treatment Program.	65%	57%	57%	61%
Inmates referred from the Scott County jail will successfully complete treatment.	Scott County Jail inmates referred to residential, half way house, outpatient, or continuing care will successfully complete that program.	86%	88%	88%	92%

ACTIVITY/SERVICE:	Prevention	DEPARTMENT: CADS				
BUSINESS TYPE:	Community Add On	RESIDENTS SERVED:			1500	
BOARD GOAL:	Performing Organization	FUND:	01 General	BUDGET:	\$154,899	
OUTPUTS		2017-2018	2018-2019	2018-2019	3 MONTH	
		ACTUAL	BUDGETED	PROJECTED	ACTUAL	
Number of Scott County selective prevention ser	 Residents receiving indicated or vices. 	1,847	1,780	1,780	520	

CADS will conduct substance abuse prevention and awareness programs focused on educational and informational opportunities for those at risk (selective population) and persons exhibiting the early stages of use or related problem behavior.

PERFORMANCE MEASURE		2017-2018	2018-2019	2018-2019	3 MONTH
		ACTUAL	BUDGETED	PROJECTED	ACTUAL
OUTCOME:	EFFECTIVENESS:				
Indicated and selective populations receiving prevention services will gain skills and education related to substance abuse issues.	Scott County residents receiving programming will report an increase of substance abuse knowledge or life skills in dealing with substance use issues.	92%	90%	90%	93%

Center for Active Seniors, Inc. (CASI)

President/CEO: Laura Kopp, Phone: 563-386-7477, Website: www.casiseniors.org

MISSION STATEMENT: To provide services that promote independence and enrich the lives of older adults through socialization, health, wellness and supportive services.

ACTIVITY/SERVICE:	Outreach		DEPARTMENT:	39.3901	
BUSINESS TYPE:	Community Add On	RI	ESIDENTS SERVE		700
BOARD GOAL:	Great Place to Live	FUND:	01 General	BUDGET:	\$227,114
	OUTPUTS	2017-2018	2018-2019	2018-2019	3 MONTH
		ACTUAL	BUDGETED	PROJECTED	ACTUAL
Unduplicated # Served (en	rolled and not enrolled)	1,676	1,575	1,575	456 - Enrolled 141-Not Enrolled
# of clients at low or extrem clients)	# of clients at low or extremely low income (federal stds/enrolled clients)		1,080	1,080	407
Total Client Contacts (dired enrolled and not enrolled)	ctly with and on behalf of clients	20,881	11,750	11,750	4,053
# of clients contacted (mer requested)	tal health issues/resources	437	500	500	92
# of rural vs urban clients		52:1676	265:1575	265:1575	7-456
J	n Federal and State benefit programs Assistance, Elderly Waiver, etc…)	690:1676	660	660	154

PROGRAM DESCRIPTION:

To assist Scott County senior citizens in maintaining independent living by A) completing comprehensive assessments to determine individual needs: B) referrals to local, state and federal programs and services C) providing referral/assistance to determine individual needs. D) implementation and monitoring of programs and services for client. *Definitions: Enrolled Client -IDA Intake and CDBG Intake Forms completed and on file, Non-Enrolled Client - No NAPIS or CDBG form on file*

PERFORMANCE MEASUREMENT		2017-2018 ACTUAL	2018-2019 BUDGETED	2018-2019 PROJECTED	3 MONTH ACTUAL
OUTCOME:	EFFECTIVENESS:				
Client maintains a level of independence and remains at home for a longer length of time.	80% of the clients enrolled in the program will be in their home at the end of the fiscal year.	1578/1676 94%	1146/1228 or 93%	80%	431:456 or 95%

ACTIVITY/SERVICE:	Adult Day Services		DEPARTMENT:	CASI 29.3903	
BUSINESS TYPE:	Community Add On	RE	RESIDENTS SERVED:		
BOARD GOAL:	Great Place to Live	FUND:	01 General	BUDGET:	\$48,136
	OUTPUTS	2017-2018	2018-2019	2018-2019	3 MONTH
	001-013	ACTUAL	BUDGETED	PROJECTED	ACTUAL
Unduplicated participants		82	95	95	70
# of male/female participan	ts	30/52	52/48	52/48	23/47
# of Veteran participants		19-Veterans / 38-Spouse of	27	27	12
Admissions		25	36	36	12
Age of participants:					
49 year	rs old or younger	1	1	1	1
50-60 y	ears old	4	3	3	5
61-70 y	ears old	15	13	13	16
71-80 years old		16	30	30	17
81-90 years old		38	39	39	25
91 year	rs old or older	8	6	6	6

To provide supportive services to elderly Scott County residents who are at risk of premature nursing home placement and caregiver respite. Jane's Place is a low cost alternative to nursing homes that provides a range of supervised therapeutic activities in a group setting.

PERFORMANCE MEASUREMENT		2017-2018 ACTUAL	2018-2019 BUDGETED	2018-2019 PROJECTED	3 MONTH ACTUAL
OUTCOME:	EFFECTIVENESS:				
Program will increase the caregivers' quality of life by providing caregiver respite.	98% of caregivers will be satisfied with program and report improved quality of life. Results will be measured by surveys done twice a year.	99%	98%	98%	99%
Participants become involved with a number of planned and spontaneous activities based on their personal interests and abilities.	95% of all participants are engaged in 3 or more daily activities. This outcome will be measured by activity participation records.	95%	95%	95%	95%

Community Health Care

CEO: Tom Bowman 563-336-3000 website chcqca.org

MISSION STATEMENT: Community Health Care serves the Quad Cities with quality health care for all people in need.

ACTIVITY/SERVICE:	Scott County Population Data		DEPARTMENT:	40.4001	
BUSINESS TYPE:	Quality of Life	R	ESIDENTS SERVE	D:	13,414
BOARD GOAL:	Great Place to Live	FUND:	01 General	BUDGET:	\$302,067
	OUTPUTS	2017-2018	2018-2019	2018-2019	3 MONTH
	0017013	ACTUAL	BUDGETED	PROJECTED	ACTUAL
Visits of clients below 100%	6 Federal Poverty Level	7,613	6,840	7,581	1,716
Visits of clients below 101 - 138% Federal Poverty Level		1,482	1,196	1,258	276
Visits of clients above 1389	% Federal Poverty Level	1,830	1,740	1,726	467
# of prescriptions filled for t the sliding fee scale	hose living in Scott County and using	6,214	5,416	6,592	1,719
Scott County Resident Affo	rdable Care Act Assisted	409	440	300	75
Scott County Resident Affordable Care Act Enrolled - Marketplace		22	70	50	2
Affordable Care Act Enrolle	ed -	55	120	80	8

PROGRAM DESCRIPTION:

CHC provides comprehensive primary health care for the Quad City Population in need on a sliding fee scale basis.

DEDEODMANICE	MEASUDEMENT	2017-2018	2018-2019	2018-2019	3 MONTH
PERFORMANCE MEASUREMENT		ACTUAL	BUDGETED	PROJECTED	ACTUAL
OUTCOME:	EFFECTIVENESS:				
Scott County citizens will benefit from the sliding fee scale to make health care more affordable.	CHC will offer the sliding fee discount to all Scott County residents to ensure they have health care services.	\$498,543	\$453,900	\$534,935	Adjustments for Scott County residents:\$129,3 28.75
Scott County citizens will have insurance coverage: private, Medicaid or Medicare	93% of the citizens seen at CHC will have some form of insurance coverage	90%	91%	88%	89%

DURANT AMBULANCE

Mark Heuer 563-785-4540 www.durantfire.org

ACTIVITY/SERVICE:	Durant Ambulance		DEPARTMENT:		
BUSINESS TYPE:	Quality of Life		RESIDENTS SER	VED:	7,500
BOARD GOAL:	Performing Organization	FUND:	01 General	BUDGET:	\$20,000
OUTPUTS		2017-2018	2018-2019	2018-2019	3 MONTH
	001F013	ACTUAL	BUDGETED	PROJECTED	ACTUAL
Number of 911 calls respon	ded to.	753	750	750	204
Number of 911 calls answe	red.	765	760	760	209
Average response time.		11.75 minutes	12	12	11.5 minutes

PROGRAM DESCRIPTION:

Emergency medical treatment and transport

DEDEODMANCE	PERFORMANCE MEASUREMENT		2018-2019	2018-2019	3 MONTH
PERFORMANCE MEASUREMENT		ACTUAL	BUDGETED	PROJECTED	ACTUAL
OUTCOME:	EFFECTIVENESS:				
Respond to all 911 requests in our area	Responded to 99% of all 911 requests in our area	753/765=98%	Will respond to 99% of calls for service.	Will respond to 99% of calls for service.	204/209=98%
Respond within 15 minutes to 88% of 911 calls	Responded within 15 minutes to 90% of the 911 requests in our area.	Responded within 15 minutes to 80% of calls in our area.	Respond within 15 minutes to 90% of calls in our area.	Respond within 15 minutes to 90% of calls in our area.	Responded within 15 minutes to 82% of calls in our area.





Dave Donovan, 563-505-6992, www.iascema.com

MISSION STATEMENT: The Scott County Emergency Management Agency exists under Iowa Code 29C for the purposes of county-wide preparedness, mitigation, response, recovery, detection, protection and prevention of natural or man-made disasters.

ACTIVITY/SERVICE:	Emergency Planning		DEPARTMENT:	68A	
BUSINESS TYPE: BOARD GOAL:	Foundation Performing Organization	FUND:	RESIDENTS SERVED: 80 EMA	BUDGET:	county-wide \$64,527
		2017-2018	2018-2019	2018-2019	3 MONTH
	OUTPUTS	ACTUAL	BUDGETED	PROJECTED	ACTUAL
Revise multihazard plan to	reflect ESF format	25%	40%	40%	25%
Update Radiological Emer	gency Response Plans	50%	50%	50%	50%
Update QCSACP (Mississippi Response) annually		50%	25%	25%	0%
Achieve county-wide mitiga	ation plan	completed	annual maintenance	annual maintenance	10%

PROGRAM DESCRIPTION:

IAW Iowa Code 29C.9(6) Emergency planning means the annual maintenance of: the Scott County Multi-Hazard Emergency Operations Plan; Scott County Radiological Emergency Response Plans, and; the Quad Cities Sub-Area Contingency Plan for incidents on the Mississippi River

PERFORMANCE MEASUREMENT		2017-2018	2018-2019	2018-2019	3 MONTH
		ACTUAL	BUDGETED	PROJECTED	ACTUAL
OUTCOME:	EFFECTIVENESS:				
5 year project. Re-write emergency plan to reflect 15 emergency support functions	Achieving the desired outcome ensures coordinated response and recovery operations for any hazard event in Scott County	25%	40%	40%	25%
Annual update of Scott County Off-Site Radiological Emergency Response Plan (risk county Exelon)	Achieving the desired outcome ensures coordinated response operations and safety for Scott County citizens	50%	50%	50%	50%
Annual update of Scott County Off-Site Radiological Emergency Response Plan (host county DAEC)	Achieving the desired outcome ensures coordinated response operations to support evacuees from Linn County	50%	50%	50%	50%
Mitigation Planning	Assist County in producing a mitigation plan that is accepted by FEMA Plan completed pending local, state and federal approval	complete	Perform annual maintenance	Perform annual maintenance	10%

ACTIVITY/SERVICE:	Training		DEPARTMENT:	EMA 68A	
	-		RESIDENTS		Responders
BUSINESS TYPE:	Core		SERVED:		
BOARD GOAL:	Performing Organization	FUND:	80 EMA	BUDGET:	\$103,243
	OUTPUTS		2018-2019	2018-2019	3 MONTH
	001-013	ACTUAL	BUDGETED	PROJECTED	ACTUAL
EMA Coordinator Training		100%	100%	100%	50%
Coordinate annual RERP training		100%	100%	100%	100%
Coordinate or provide othe	r training as requested	100%	100%	100%	25%

Maintenance of dissemination of training and exercise opportunities for Scott County responders

PERFORMANCE MEASUREMENT		2017-2018 ACTUAL	2018-2019 BUDGETED	2018-2019 PROJECTED	3 MONTH ACTUAL
OUTCOME:	EFFECTIVENESS:				
•	Meeting the requirement results in maintaining federal funding for this Agency	100%	100% begin work on CEM	100% begin work on CEM	50%
Coordinate / provide training for EOC staff and other agencies to support radiological emergency response	Annual documentation of coordination for or providing training required to maintain federal support of this agency.	100%	100%	100%	100%
Fulfill requests for training from responders, jurisdictions or private partners.	Meeting the needs of local agency / office training is a fundamental service of this agency and supports County wide readiness	100%	100%	100%	25%

ACTIVITY/SERVICE:	Organizational		DEPARTMENT:	EMA 68A	
			RESIDENTS		County-wide
BUSINESS TYPE:	Foundation		SERVED:		
BOARD GOAL:	Performing Organization	FUND:	80 EMA	BUDGET:	\$64,527
OUTPUTS		2017-2018	2018-2019	2018-2019	3 MONTH
L L	012013	ACTUAL	BUDGETED	PROJECTED	ACTUAL
Grant coordination activities		100%			25%
Information dissemination		100%	100%	100%	25%
		met requests	meet	meet	25%
Support to responders			expectations	expectations	
Required quarterly reports. S	State and county	100%	100%	100%	25%

This program is what keeps this office functioning in order to provide a base to support training, exercise, planning, and, mitigation requirements for Scott County.

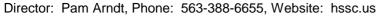
PERFORMANCE MEASUREMENT		2017-2018 ACTUAL	2018-2019 BUDGETED	2018-2019 PROJECTED	3 MONTH ACTUAL
OUTCOME:	EFFECTIVENESS:				
This program includes information dissemination made though this agency to public and private partners meetings.	100% Dissemination using multiple channels ensures info and opportunities reach all local partners	100%	100%	100%	25%
This agency has also provided support to fire and law enforcement personnel via EMA volunteer's use of our mobile response vehicles.	95%+ response to requests ensures effective use of these assets.	100%	100%	100%	25%

ACTIVITY/SERVICE:	Exercises		DEPARTMENT: RESIDENTS	EMA 68A	County-wide
BUSINESS TYPE:	Foundation		SERVED:		County-wide
BOARD GOAL:	Performing Organization	FUND:	80 EMA	BUDGET:	\$90,337
		2017-2018	2018-2019	2018-2019	3 MONTH
	OUTPUTS	ACTUAL	BUDGETED	PROJECTED	ACTUAL
RERP		100%	100%	100%	50%
5 year HSEMD exercise	program completion	100%	100%	100%	100%

This program includes exercise participation undertaken by the Scott County Emergency Management Agency and/or public/private response partners to meet the State 5 year plan, as well as active participation in the FEMA radiological exercise program

PERFORMANCE MEASUREMENT		2017-2018 ACTUAL	2018-2019 BUDGETED	2018-2019 PROJECTED	3 MONTH ACTUAL
OUTCOME:	EFFECTIVENESS:				
RERP evaluated or training exercises results completed without a deficiency noted	Trains all EOC and off-site agencies in the correct response to a radiological incident.	100%	100%	100%	50%
5 year exercise program requires a minimum of two tabletop or one functional exercise per year.	Requirement helps drive multi- agency planning for exercise goals, resulting in realistic outcomes for each agency / department	100%	100%	100%	100%

HUMANE SOCIETY



Scott County

MISSION STATEMENT: The Humane Society of Scott County is committed to providing humane care and treatment for all animals entrusted to us. to care for homeless animals and protect those that are abused and neglected. To educate the communities we serve about spay/neuter and responsible ownership.

ACTIVITY/SERVICE:	Animal bite quarantine and follow-up	DEPARTMENT: Humane Society			
BUSINESS TYPE:	Community Add On	R	ESIDENTS SERVE	D:	640
BOARD GOAL:	Performing Organization	FUND: 01 General BUDGET:			\$10/mo admin
OUTPUTS		2017-2018	2018-2019	2018-2019	3 MONTH
	0017013	ACTUAL	BUDGETED	PROJECTED	ACTUAL
Number of bite reports handl	ed	525	600	600	167
Number of animals received	rabies vaccinations at the clinics	208	225	225	46

PROGRAM DESCRIPTION:

Complete the bite reports, assure quarantine of the bite animal and follow up after the quarantine period is over. Issue citations when necessary. Iowa Code Chapter 351

PERFORMANCE MEASUREMENT		2017-2018 ACTUAL	2018-2019 BUDGETED	2018-2019 PROJECTED	3 MONTH ACTUAL
OUTCOME:	EFFECTIVENESS:				
Bites have follow up.	97% of quarantined animals involved in a bite are followed up within 24 hours of the end of quarantine.	83.00%	97.00%	97.00%	74.00%
Reduce the number of animals involved in a bite without a current rabies vaccination.	Maintain offering 5 low cost rabies clinic held at the HSSC per year.	4 Clinics	5 Clinics	5 Clinics	1 Clinic
Ensure owned cats and dogs involved in bites get current rabies vaccination	Citations issued to 90% of pet owners for non compliance of rabies vaccination.	91.00%	90.00%	90.00%	86.00%

ACTIVITY/SERVICE:	Quarantine of Unowned animals at	HSSC	DEPARTMENT:	Humane Society	
BUSINESS TYPE:	Community Add On	R	ESIDENTS SERVE	D:	67
BOARD GOAL:	Performing Organization	FUND:	01 General	BUDGET:	\$8/dog \$6.50/cat \$10/mo admin
OUTPUTS		2017-2018	2018-2019	2018-2019	3 MONTH
	0019013	ACTUAL	BUDGETED	PROJECTED	ACTUAL
Number of bite cats and dogs	s quarantined at the HSSC	122	120	120	37
Number of bat exposures		37	25	25	16
Number of Dog vs Dog bites		93	80	80	8
Number of cats & dogs with o	current rabies vacc when bite occurred	284	290	290	74

Stray cats and dogs involved in a bite or scratch that breaks the skin are quarantined at the HSSC up to 10 days. Bats involved in bite or human exposure are sent for rabies test. Increase the number of cats and dogs involved in a bite having a current rabies vaccination.

PERFORMANCE MEASUREMENT		2017-2018	2018-2019	2018-2019	3 MONTH
		ACTUAL	BUDGETED	PROJECTED	ACTUAL
OUTCOME:	EFFECTIVENESS:				
Protect bite victims from possible rabies infection.	Rabies status is known for 100% of HSSC confined animals.	100.00%	100.00%	100.00%	100.00%

ACTIVITY/SERVICE:	Animal Control	DEPARTMENT: Humane Society			
BUSINESS TYPE:	Community Add On	R	RESIDENTS SERVED:		
BOARD GOAL:	Great Place to Live	FUND:	\$33,317		
OUTPUTS		2017-2018	2018-2019	2018-2019	3 MONTH
		ACTUAL	BUDGETED	PROJECTED	ACTUAL
Cost per animal shelter day		\$9.93	\$10.50	\$10.50	\$9.18
Cost per county call handled	l i i i i i i i i i i i i i i i i i i i	\$40.00	\$40.00	\$40.00	\$40.00
Total number of animals adopted		39.00%	35.00%	35.00%	41.00%
Total number of animals returned to owner		51.00%	28.00%	28.00%	33.00%

House stray animals brought in from unincorporated Scott County. Scott County Code, Chapter 34. Help adoptable strays find a new home. Return strays to their owners. Microchip pets in an effort to get them home quickly if they are found running loose.

DEDEODMANCE	MEASUREMENT	2017-2018	2018-2019	2018-2019	3 MONTH
		ACTUAL	BUDGETED	PROJECTED	ACTUAL
OUTCOME:	EFFECTIVENESS:				
Animals will be placed back into their home	20% of strays from unincorporated Scott County are returned to their owner.	19.00%	20.00%	20.00%	8.00%
Animals will be placed in a home	25% of strays from unincorporated Scott County are adopted.	47.00%	26.00%	26.00%	24.00%
Animals will be placed back into their home	95% of strays returned to their owner from unincorporated Scott County are returned within 6 days.	87.00%	93.00%	93.00%	100.00%
Return more stray animals to their owners by offering micro-chipping clinics along with the rabies clinics.	Increase the number of animals micro-chipped at clinics by 10%	83	52	52	26

ACTIVITY/SERVICE:	Animal Control	DEPARTMENT: Humane Society			
BUSINESS TYPE:	Community Add On	nmunity Add On RESIDENTS SERVED:		162	
BOARD GOAL:	Performing Organization	FUND: 01 General BUDGET:			\$40/trip
OUTPUTS		2017-2018	2018-2019	2018-2019	3 MONTH
		ACTUAL	BUDGETED	PROJECTED	ACTUAL
Total number of animals brou	ught in from rural Scott County	160	210	210	79
Number of calls animal contr	ol handles in rural Scott County	165	185	185	46
Total number of stray animals brought in from rural SC by citizens		94	128	128	55
Total number seized animals control	brought in from rural SC by animal	66	115	115	24

Respond to complaints and pick up strays that have been running loose and are confined in unincorporated Scott County. Return strays to their owners when claimed. Scott County Code Chapter 34

DEDEODMANCE	PERFORMANCE MEASUREMENT		2018-2019	2018-2019	3 MONTH
FERFORMANCE			BUDGETED	PROJECTED	ACTUAL
OUTCOME:	EFFECTIVENESS:				
Protect public and animals from injury	60% of dispatched calls for animals running at large will result in the animal being secured.	68.00%	57.00%	57.00%	50.00%
Protect public and animals from injury	65% of dispatched calls for animals running at large will result in the animal being confined and impounded.	92.00%	62.00%	62.00%	52.00%

County Library

Director: Tricia Kane, Phone: 563-285-4794, Website: scottcountylibrary.org MISSION STATEMENT: It is the mission of the Scott County Library System to make available library materials and

	Public service - Community		DEPARTMENT:	Libron	
ACTIVITY/SERVICE:	reach		DEPARTMENT:	Library	
BUSINESS TYPE:	Quality of Life	R	ESIDENTS SERVE	D:	27,864
BOARD GOAL:	Performing Organization	FUND:	01 General	BUDGET:	\$302,786
OUTPUTS		2017-18	2018-19	2018-19	3 MO.
001-013		ACTUAL	BUDGETED	PROJECTED	ACTUAL
Physical items checked out		164,614	163,000	163,000	39,579
People visiting physical locations		116,426	116,000	116,000	26,981
Program attendance		21,397	22,000	22,000	6,765
New services added		18	8	8	4
Library cardholders		14,138	14,000	14,000	14,457

PROGRAM DESCRIPTION:

Provide a variety of library materials, information and programming for people of all ages.

PERFORMANCE MEASUREMENT		2017-18	2018-19	2018-19	3 MO.
		ACTUAL	BUDGETED	PROJECTED	ACTUAL
OUTCOME:	EFFECTIVENESS:				
Provide a variety of library materials	Maintain a physical circulating collection	164,614	163,000	163,000	39,579
Serve a variety of age groups	Provide access to physical locations throughout the county	116,426	116,000	116,000	26,981
Provide a variety of programming options	Increase program attendance	21,397	22,000	22,000	6,765
Vary services based on changing demands	Try new programs, services, and materials	18	8	8	4
Library cardholders	Maintain a current database of library users	14,138	14,000	14,000	14,457

ACTIVITY/SERVICE:	Public Service-Digital				
BUSINESS TYPE:	Quality of Life	RESIDENTS SERVED:			27,864
BOARD GOAL:	Performing Organization	FUND:	Choose One	BUDGET:	\$87,250
OUTPUTS		2017-18	2018-19	2018-19	3 MO.
		ACTUAL	BUDGETED	PROJECTED	ACTUAL
# of downloads - digital mat	terials	39,575	59,850	59,850	5,852
# of streamed items - digita	l materials	2,776	1,575	1,575	568
# of items accessed, not					
downloads or streaming - digital		120,798	137,322	137,322	39,680
materials					

Go Digital Initiative-Digital interaction

PERFORMANCE MEASUREMENT		2017-18 ACTUAL	2018-19 BUDGETED	2018-19 PROJECTED	3 MO. ACTUAL
OUTCOME:	EFFECTIVENESS:				
Provide access to digital materials to library cardholders	Maintain digital databases and services	163,149	175,000	175,000	46,100

ACTIVITY/SERVICE:	Public Service-Communications		DEPARTMENT:	Library	
BUSINESS TYPE:	Quality of Life	R	ESIDENTS SERVE	D:	27,864
BOARD GOAL:	Performing Organization	FUND:	01 General	BUDGET:	\$125,000
OUTPUTS		2017-18	2018-19	2018-19	3 MO.
	001-013	ACTUAL	BUDGETED	PROJECTED	ACTUAL
Staff interaction		25,488	25,742	25,742	6,268
Newsletter reach		1,239	1,500	1,500	1,326
Annual report produced		1	1	1	0
Social media followers		2,055	2,150	2,150	2,116

Tell the library story in a variety of formats and using numerous platforms.

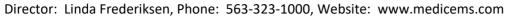
PERFORMANCE MEASUREMENT		2017-18 ACTUAL	2018-19 BUDGETED	2018-19 PROJECTED	3 MO. ACTUAL
OUTCOME:	EFFECTIVENESS:				
Staff physical locations and provide online and phone support for the community	Number of customer service contacts	25,488	25,742	25,742	6,268
Publish monthly newsletters for various age groups	Send at least 12 newsletters per year	100%	100%	100%	50%
Provide stakeholders with an annual report	Publish the report annually	1	1	1	0
Communicate with the public via social media	Maintain social media presence on relevant platforms	2,055	2,150	2,150	2,116

ACTIVITY/SERVICE:	Public Service-Communications		DEPARTMENT:	Library	
BUSINESS TYPE:	Core	RI	ESIDENTS SERVE	D:	27,864
BOARD GOAL:	Financially Responsible	FUND:	01 General	BUDGET:	\$65,000
0	OUTPUTS		2018-19	2018-19	3 MO.
0	JIFOIS	ACTUAL	BUDGETED	PROJECTED	ACTUAL
Approprations from Scott County		574,740	580,036	580,036	193,345
Average Service Hours Per Week		187	187	194	186
Total Employees		29	29	29	29

To provide adminstration of the library budget while providing superior library service to the residents of Scott County.

PERFORMANCE MEASUREMENT		2017-18 ACTUAL	2018-19 BUDGETED	2018-19 PROJECTED	3 MO. ACTUAL
OUTCOME:	EFFECTIVENESS:				
Prepare reports and provide data to shape the direction of library services.	Library Board will meet at least 10 times per year.	10	10	10	3
Collections of library materials are current, relevant and satisfy patron needs.	Collection maintenance and selection performed on all collections.	100%	100%	100%	25%
Provide superior library service in the most cost effective way.	Monitor expenses and stay within budgeted amounts.	100% of expenses remain within budget	100% of expenses remain within budget	100% of expenses remain within budget	100%

Medic Ambulance





MISSION STATEMENT: The mission of MEDIC EMS is to improve the health of our community by providing professional emergency medical services and compassionate care.

ACTIVITY/SERVICE:	911 Ambulance Response		DEPARTMENT:	Medic	
BUSINESS TYPE:	Core	R	ESIDENTS SERVE	D:	county-wide
BOARD GOAL:	Performing Organization	FUND:	01 General	BUDGET:	\$0
OUTPUTS		2017-2018	2018-2019	2018-2019	3 MONTH
	5017013	ACTUAL	BUDGETED	PROJECTED	ACTUAL
Requests for ambulance set	rvice	33,558	33,000	33,000	8,334
Total number of transports		24,725	24,000	24,000	1,920
Community CPR classes provided		155	150	150	56
Child passenger safety seat inspections performed		39	6	6	5

PROGRAM DESCRIPTION:

Provide advanced level pre hospital emergency medical care and transport.

PERFORMANCE	PERFORMANCE MEASUREMENT		2018-2019	2018-2019	3 MONTH
		ACTUAL	BUDGETED	PROJECTED	ACTUAL
OUTCOME:	EFFECTIVENESS:				
Urban response times will be < 7 minutes 59 seconds	Response time targets will be achieved at > 90% compliance	86.30%	90.00%	90.00%	Code 1-85.4%, Code 2-92.6%, Code 3-97.2%
Rural response times will be <14minutes 59 seconds	Response time targets will be achieved at > 90% compliance	89.830%	90.000%	90.000%	Code 1-89.4%, Code 2-96.2%, Code 3-96.8%
Increased cardiac survivability from pre-hospital cardiac arrest	% of cardiac arrest patients discharged alive	all arrests-18.7%, VF/VT-46.7%	all arrests-22.0%, VF/VT arrests- 49%	all arrests-22.0%, VF/VT arrests- 49%	all arrests-21.1%, VF/VT arrests- 57.1%

Greater Davenport Redevelopment Corporation - GDRC



Executive Director: Tim Wilkinson Phone: 563/884-7559 Website: gotodavenport.com

MISSION STATEMENT: The GDRC is a non-profit, public-private industrial development organization for the City of Davenport. It provides arms-length real estate transactions with privacy and confidentiality.

ACTIVITY/SERVICE:	CE: Business Attraction / Expansion		DEPARTMENT:	GDRC	
BUSINESS TYPE:	Core		RESIDENTS SE	RVED:	All Residents
BOARD GOAL:	Economic Growth	FUND:	01 General	BUDGET:	\$30,000
	OUTPUTS		2018-2019	2018-2019	3 MONTH
	001-013	ACTUAL	BUDGETED	PROJECTED	ACTUAL
Market & manage EIIC & o	ther industrial properties				

PROGRAM DESCRIPTION:

GDRC provides arms-length real estate transactions for any industrial property for sale in Davenport. The principal offering is the Eastern Iowa Industrial Center at I-80 and NW Blvd. in north Davenport.

DEDEODMANCE	MEASUREMENT	2017-2018	2018-2019	2018-2019	3 MONTH
PERFORMANCE		ACTUAL	BUDGETED	PROJECTED	ACTUAL
OUTCOME:	EFFECTIVENESS:				
Market and manage the EIIC and other industrial sites throughout Davenport/Scott County	GDRC has had a successful fiscal year with 5 land sales completed - exceeding expectations for FYTD.	Sold 14.73 acresat \$44,500 per acre and 40 acres at \$44,500 per acre. Sold 4 acres to City of Davenport at \$22,000 per acre. Offer made and rejected to purchase 160 acres from Shrine. Currently reviewing prospect of additional 150 acre land purchase adjacent to EIIC. New Signage install underway. Prepared RFP for current owner to expand current facility.	EIIC. Work on selling Lots 6 and 15 in EIIC. Submit retention pond maintenance plan to City of Davenport.	Continue to pursue the purchase of the Shriner land as well as pursue purchasing the Walsh property to the West of EIIC. Work on selling Lots 6 and 15 in EIIC. Submit retention pond maintenance plan to City of Davenport.	3 Board mtgs. Explored purchase of Kay properties near Machine Shed. Hosted 1 site visit. Responded to 1 RFP from site selector. Hosted 1 site selector at John Deere Classic. Prepared new copy for Iowa's new Site Certification Web site. Organized new EIIC signage approval. Recreated EIIC WEB site map, copy and brochure. Reorganizing 23 years of GDRC historical files.

Quad Cities First

Director: Kristin Glass, Phone: 563-322-1706, Website: quadcitiesfirst.com



MISSION STATEMENT: Quad Cities First is the regional economic development arm of the Quad Cities Chamber charged with marketing the Quad Cities region to companies looking to relocate or expand in our market.

ACTIVITY/SERVICE:			DEPARTMENT:	QC 1st	
BUSINESS TYPE:	Quality of Life	RI	ESIDENTS SERVE	ED:	All Residents
BOARD GOAL:	Economic Growth	FUND:	01 General	BUDGET:	\$70,000
	OUTPUTS	2017-2018	2018-2019	2018-2019	3 MONTH
	0019015		BUDGETED	PROJECTED	ACTUAL
New Prospects/Projects		28	50	50	9
Businesses Attracted		1	4	4	0
Number of Jobs		4	300	300	0
Capital Investment		leased space	\$100M	\$100M	0
Company Visits		56	80	80	34
Industry Trade Shows/Co	onferences	13	10	10	5
Site Selector Meetings		41	100	100	18
Marketing -Website Visits	3	23,349	20,000	20,000	10,518

PROGRAM DESCRIPTION: Business Attraction

Marketing the Quad Cities externally for the purpose of attracting new investment and generating high quality jobs

PERFORMANCE	MEASUREMENT	2017-2018 ACTUAL	2018-2019 BUDGETED	2018-2019 PROJECTED	3 MONTH ACTUAL
OUTCOME:	EFFECTIVENESS:				
New Prospects/Projects		28	50	50	9
Businesses Attracted		1	4	4	0
Number of Jobs		4	300	300	0
Capital Investment		leased space	\$100 M	\$100 M	0
Company Visits		56	80	80	34
Industry Trade Shows/Conferences / Prospect Forums		13	10	10	5
Site Selector Visits		41	100	100	18
Marketing-Website Visits		23,349	20,000	20,000	10,518

ACTIVITY/SERVICE:	Prospect Management		DEPARTMENT:	QC First	
BUSINESS TYPE:	Quality of Life	RI	ESIDENTS SERVE	D:	All residents
BOARD GOAL:	Economic Growth	FUND:	01 General	•	
	UTPUTS	2017-2018	2018-2019	2018-2019	3 MONTH
0019015		ACTUAL	BUDGETED	PROJECTED	ACTUAL
New Propects	New Propects		45	45	4
Business Retained and Expa	anded	4	10	10	0
Number of Jobs		568	200	200	0
Capital Investment		\$169.2 MIL	\$20 M	\$20 M	0
Number of BRE/Company Visits		63	150	150	0
Number of Assists Made		189	250	250	30
					63

Helping retain and expand existing companies in the Quad Cities.

PERFORMANCE	EMEASUREMENT	2017-2018	2018-2019	2018-2019	3 MONTH
		ACTUAL	BUDGETED	PROJECTED	ACTUAL
OUTCOME:	EFFECTIVENESS:				
New Prospects/Projects		12	45	45	4
Businesses Retained & Expanded		4	10	10	0
Number of Jobs		568	200	200	0
Capital Investment		\$169.2 MIL	\$20 M	\$20 M	\$0.00
Number of BRE/Company Visits		63	150	150	30
Number of Assists Made		n/a	250	250	63

Quad Cities Convention and Visitors Bureau



Director: Joe Taylor, Phone:

Website: www.visitquadcities.com

MISSION STATEMENT: To enhance the quality of life and economic development for residents and visitors by marketing the Quad Cities region as an outstanding Midwest convention and tourism destination.

ACTIVITY/SERVICE:	External Marketing to Visitors		DEPARTMENT:	QCCVB	
BUSINESS TYPE:	Community Add On	R	ESIDENTS SERVE	D:	All residents
BOARD GOAL:	Choose One	FUND:	\$70,000		
OUTPUTS		2017-18	2018-19	2018-19	3 MONTH
	001-013	ACTUAL	BUDGETED	PROJECTED	ACTUAL

PROGRAM DESCRIPTION:

The QCCVB increases visitor expenditures and overnight stays through strategic sales, marketing, and services. We promote and package the Quad Cities to attract and meet the needs of meetings, conventions, group tours, sporting events and competitions, special interest groups, and the leisure traveler. We are also community liaison for enhancing the quality of life for current and potential new residents, by supporting the development of new attractions, events, and special interests. Scott County residents benefit from increased hotel/motel tax revenues, sales tax revenues, food & beverage taxes, and gaming revenues and taxes. The increased expenditures received from visitors, keeps property taxes low. State tourism reports the benefit to each resident to be on average \$500 less in property taxes every year.

PERFORMANCE	MEASUREMENT	2017-18 ACTUAL	2018-19 ACTUAL	PF	2018-19 ROJECTED	3 MONTH ACTUAL
OUTCOME:	EFFECTIVENESS:					
Increased Hotel/Motel taxes and Retail Sales Taxes to the County	Increase of 5% over previous Fiscal Year	\$ 4,807,186	\$ 4,500,000	\$	4,500,000	\$ 818,338
Increase visitor inquiries processed, documented and qualified	Increase of 2% over previous Fiscal Year	\$ 385,936	\$ 345,000	\$	345,000	\$ 96,452
Increase group tour operator inquiries processed, documented and qualified	Increase of 2% over previous Fiscal Year	\$ 1,602	\$ 1,450	\$	1,450	\$ 412
Increase convention/meeting planner and trade show leads	Increase of 2% over previous Fiscal Year	\$ 3,074	\$ 2,700	\$	2,700	\$ 720

SECC



Denise Pavlik, 563-484-3036, denise.pavlik@scottcountyiowa.com

MISSION STATEMENT: With integrity and respect we provide superior Public Safety Dispatch services in an efficient and accurate manner. We are committed to serve the citizens and responders of Scott County with the highest standards to protect life, property, and the environment.

ACTIVITY/SERVICE:	Training		DEPARTMENT:	SECC	
BUSINESS TYPE:	Core		RESIDENTS SERVED:		county-wide
BOARD GOAL:	Performing Organization	FUND:	89 SECC	BUDGET:	\$35,000
OUTPUTS		2017-2018	2018-2019	2018-2019	3 MONTH
	0017013	ACTUAL	BUDGETED	PROJECTED	ACTUAL
Audit and revise new emp	loyee training program	100%	100%	100%	Ongoing Eval
Audit and revise Certified	Training Officer (CTO) Program	100%	100%	100%	Ongoing Eval
Increase number of cross-trained personnel		60%	100%	100%	65%
Achieve Professional Accr	editation	50%	80%	80%	50%

PROGRAM DESCRIPTION:

Maintenance of all training programs within the organization including: training of all new employees, maintenance training of all Certified Training Officers (CTOs), ongoing professional development training, continuing education training, cross training of all personnel as needed, and obtaining and maintenance of any professional accreditation training.

PERFORMA	NCE MEASUREMENT	2017-2018	2018-2019	2018-2019	3 MONTH
		ACTUAL	BUDGETED	PROJECTED	ACTUAL
assures training keeps place	EFFECTIVENESS: Once completed and implemented our employees will receive training commensurate with changes in technology, changes in institutional practices and policies and as a result be better prepared to respond to our constituents.	100%	100%	100%	Ongoing Eval
	This revision will provide a standardized methodology and instructional practice ensuring all CTO's are training are covering all the required subjects and doing so in a consistent manner. This update will also help use to ensure all CTO's are operating from a common platform.	100%	100%	100%	Ongoing Eval
Achieve three-discipline certification for all Dispatchers.	This will provide flexibility for staff movement and decrease the amount of overtime necessary. Will also assist in making the center more consolidated.	60%	100%	100%	65%
Identify and complete/meet the necessary requirements for attainment of National Center Accreditation.	Meeting the requirements for National Accreditation is the first step in becoming an Accredited Center which provides third party validation we are moving SECC forward in a manner consistent with industry standards.	50%	80%	80%	50%

			DEPARTMENT:	SECC	
ACTIVITY/SERVICE:	Communication				
			RESIDENTS		County-wide
BUSINESS TYPE:	Core		SERVED:		
BOARD GOAL:	Performing Organization	FUND:	89 SECC	BUDGET:	\$7,159,543
		2017-2018	2018-2019	2018-2019	3 MONTH
	OUTPUTS	ACTUAL	BUDGETED	PROJECTED	ACTUAL
		Ongoing Eval	Ongoing	Ongoing	Ongoing Eval
Improve internal communica	tions		Evaluation	Evaluation	
		Ongoing Eval	Ongoing	Ongoing	Ongoing Eval
Improve external communica	ations with partner agencies		Evaluation	Evaluation	
		100%	Ongoing	Ongoing	Ongoing Eval
Improve customer service			Evaluation	Evaluation	
		70%	Ongoing	Ongoing	Ongoing Eval
Reinvent SECC's website			Evaluation	Evaluation	

Providing efficient, timely, and accurate communication is the foundation of our organization. We strive to comply with all communication benchmarks outlined in the national standard set by NFPA 1221 which includes standards for all Public Safety Answering Points (PSAPs).

PERFORM	ANCE MEASUREMENT	2017-2018 ACTUAL	2018-2019 BUDGETED	2018-2019 PROJECTED	3 MONTH ACTUAL
OUTCOME:	EFFECTIVENESS:				
Part of the Strategic Plan identified this as an area of opportunity and we have implemented a number of initiatives to improve communications with our staff.	Improving communications improves overall organizational effectiveness and strengthens the bond between the center and the community.	Ongoing Eval	Ongoing Evaluation	Ongoing Evaluation	Ongoing Eval
with our partner agencies	Improving communications improves overall organizational effectiveness and strengthens the relationships between the center and our partner agencies.	Ongoing Eval	Ongoing Evaluation	Ongoing Evaluation	Ongoing Eval
Enhance our customer service efforts through more concentrated focus in this area and by infusing our Values in our public contacts.	Improving customer service helps the organization provide a better quality service to all of the citizens of Scott County.	100%	Ongoing Evaluation	Ongoing Evaluation	Ongoing Eval
By reinventing SECC's website we can enhance our public outreach programing.	This will help SECC establish a better rapport with the community and the agencies we serve by providing real=time public safety information as well as providing news stories too help the general public better understand our mission and role in the community.	70%	Ongoing Evaluation	Ongoing Evaluation	Ongoing Eval

			DEPARTMENT:	SECC	
ACTIVITY/SERVICE:	Management and Planning				
	0		RESIDENTS		County-wide
BUSINESS TYPE:	Core		SERVED:		
BOARD GOAL:	Performing Organization	FUND:	89 SECC	BUDGET:	\$453,957
	OUTPUTS	2017-2018	2018-2019	2018-2019	3 MONTH
		ACTUAL	BUDGETED	PROJECTED	ACTUAL
		Ongoing Eval	Ongoing Eval	Ongoing Eval	Ongoing Eval
Revise Management Job De	escriptions				
Revise hiring process		60%	100%	100%	70%
Develop a succession plan		70%	100%	100%	70%
		Ongoing Eval	Ongoing Eval	Ongoing Eval	Ongoing Eval
Improve interagency coordin	nation				

Management and Planning are vital to any organization to help keep the organization moving forward into the future. This allows SECC to keep up to date with the ever changing society and the expectations that go along with the ever changing needs of society.

PERFORM	ANCE MEASUREMENT	2017-2018 ACTUAL	2018-2019 BUDGETED	2018-2019 PROJECTED	3 MONTH ACTUAL
OUTCOME:	EFFECTIVENESS:				
Revise Management Job Descriptions to clearly define responsibilities, reporting and accountabilities.	This will help further define all organizational management positions and create a more efficient workforce by not duplicating efforts.	Ongoing Eval	Ongoing Eval	Ongoing Eval	Ongoing Eval
Revise hiring process to help identify those candidates most likely to succeed as a Dispatcher.	This will help provide a better employee selection process which ultimately will help choose a candidate who has the best chance for success thereby reducing the failure rate of prospective dispatchers and increase chances for employee retention.	60%	100%	100%	70%
Develop a succession plan so we are prepared to professionally respond to the loss of key members of the supervisory and management team.	To be successful we need to place the right people in the right positions and then assure they get the appropriate formal training and mentoring from more tenured members of the team. If we are successful we will be positioned to have employees ready for advancement when openings occur. It also provides a clear roadmap for employees aspiring to advance within SECC.		100%	100%	70%
Improve interagency coordination to positively impact all levels of the organization. We continue to aggressively work with our partners to move to the middle to help facilitate our consolidation effort.	This will help SECC establish a better rapport with the agencies and increase confidence thereby breaking down barriers to allow for a paradigm shift needed to become more efficient and effective in our service delivery efforts (consolidation).	Ongoing Eval	Ongoing Evaluation	Ongoing Evaluation	Ongoing Eval

ACTIVITY/SERVICE:	Public Awareness		DEPARTMENT:	SECC	
			RESIDENTS		County-wide
BUSINESS TYPE:	Core		SERVED:		
BOARD GOAL:	Great Place to Live	FUND:	89 SECC	BUDGET:	\$3,000
		2017-2018	2018-2019	2018-2019	3 MONTH
	OUTPUTS	ACTUAL	BUDGETED	PROJECTED	ACTUAL
Create an Education Team		Ongoing	Ongoing	Ongoing	Ongoing Eval
Develop Public Outreach P	rogram	100%	Ongoing	Ongoing	Ongoing Eval

Public awareness is an area that needs to be strengthened within SECC. The Public Education Team will help the citizens and stakeholders recognize SECC and an organization but also assist in showing others what SECC does and how SECC is a benefit to the community.

PERFORM	ANCE MEASUREMENT	2017-2018 ACTUAL	2018-2019 BUDGETED	2018-2019 PROJECTED	3 MONTH ACTUAL
OUTCOME:	EFFECTIVENESS:				
public outreach	This will allow members of SECC to help our public safety responders and citizen better identify with SECC personnel and SECC as an organization.	Ongoing Evaluation	Ongoing Evaluation	Ongoing Evaluation	Ongoing Eval
An area identified in the Strategic Planning process was a fundamental absence of a coordinated approach for public outreach programing. We are committed to develop and implement public outreach programing designed to enhance the safety of all residents and special populations (schools and seniors) of the County.	The goal of the Public Outreach Program is to engage all areas of the public we serve and to help them learn more about and understand what SECC does for the community. and how important our mission is to the quality of life within the county.	100%	Ongoing Evaluation	Ongoing Evaluation	Ongoing Eval

ACTIVITY/SERVICE:	Infrastructure/Physical Resources		DEPARTMENT:	SECC	
			RESIDENTS		County-wide
BUSINESS TYPE:	Core		SERVED:		
BOARD GOAL:	Financially Responsible	FUND:	89 SECC	BUDGET:	\$448,500
		2017-2018	2018-2019	2018-2019	3 MONTH
	OUTPUTS	ACTUAL	BUDGETED	PROJECTED	ACTUAL
Evaluate Interior/Exterior of I	Building	100%	100%	100%	Ongoing Eval
		Ongoing Eval	Ongoing Eval	Ongoing Eval	Ongoing Eval
Evaluate Building Access an	d Security				
Update CAD System		100%	100%	100%	Ongoing Eval
Review and Update Radio S	ystem	70%	100%	100%	70%

Maintaining and continually updating the infrastructure and physical resources is vital to help keep the organization as current and in the best physical condition possible.

PERFORMANCE MEASUREMENT		2017-2018 ACTUAL	2018-2019 BUDGETED	2018-2019 PROJECTED	3 MONTH ACTUAL
OUTCOME:	EFFECTIVENESS:				
Evaluate the exterior of the Building	This audit of our building and related systems helps place SECC in the best position to provide fail-safe operations for our critical mission.	100%	100%	100%	Ongoing Eval
Evaluate Building Access and Security and make specific security recommendations to protect the staff from those who may want to interrupt our ability to complete our mission.	This will allow us to help keep all of the personnel secure while working inside the building but also maintain the integrity of all data. It also affords us the ability to focus on our mission objectives while providing a feeling of general safety among all staff.	Ongoing Evaluation	Ongoing Evaluation	Ongoing Evaluation	Ongoing Eval
Update CAD System to provide more functionality for the dispatchers and users of the system which will increase effectiveness.	This will allow for future growth of the organization, better functionality for all personnel, and ultimately better service for our agencies and citizens.	100%	100%	100%	Ongoing Eval
Review and make recommendations to update the current radio system thereby creating better radio coverage for all public safety responders and increasing officer safety.	This will allow better functionality and interoperability for all the public safety agencies we serve.	70%	100%	100%	70%